Full Download: https://alibabadownload.com/product/intermediate-accounting-volume-2-canadian-12th-edition-kieso-solutions-material-Intermediate Accounting, Twelfth Canadian Edition

Kieso, Weygandt, Warfield, Wiecek, McConomy

# **CHAPTER 13**

# NON-FINANCIAL AND CURRENT LIABILITIES

# **Learning Objectives**

- 1. Understand the importance of non-financial and current liabilities from a business perspective.
- 2. Define liabilities, distinguish financial liabilities from other liabilities, and identify how they are measured.
- 3. Define current liabilities and identify and account for common types of current liabilities.
- 4. Identify and account for the major types of employee-related liabilities.
- 5. Explain the recognition, measurement, and disclosure requirements for decommissioning and restoration obligations.
- 6. Explain the issues and account for product guarantees, other customer program obligations, and unearned revenue.
- 7. Explain and account for contingencies and uncertain commitments, and identify the accounting and reporting requirements for guarantees and commitments.
- 8. Indicate how non-financial and current liabilities are presented and analyzed.
- 9. Identify differences in accounting between IFRS and ASPE, and what changes are expected in the near future.

13-1 Solutions Manual

# Summary of Questions by Learning Objectives and Bloom's Taxonomy

Item	LO	ВТ	Item	LO	ВТ	Item	LO	ВТ	Item	LO	ВТ	Item	LO	ВТ
Brief Exercises														
1.	1	С	8.	3	AP	15.	4	AP	22.	5,9	AP	29.	6,9	AP
2.	3	AP	9.	3	AP	16.	4	AP	23.	6	ΑP	30.	7,9	AP
3.	3	AP	10.	3	AP	17.	4	AP	24.	6	ΑP	31.	7	AP
4.	3	AP	11.	3	AP	18.	4	AP	25.	6	ΑP	32.	8	AN
5.	3	AP	12.	3	AP	19.	4	AP	26.	6	ΑP			
6.	2,3	AP	13.	3,9	С	20.	2,5	AP	27.	6	ΑP			
7.	3	AP	14.	3,9	С	21.	5,9	AP	28.	6	AP			
Exercises														
1.	2,9	С	8.	3,8,9	AP	15.	5,9	AP	22.	6,9	AP	29.	7,9	С
2.	3	AP	9.	3,8,9	AP	16.	5,9	AP	23.	6,9	ΑP	30.	8	AN
3.	3	AP	10.	4	AP	17.	6	AP	24.	6,9	ΑP	31.	8	AN
4.	3,9	AP	11.	4	AP	18.	3,4,6	AP	25.	6	ΑP	32.	8	AN
5.	3	AP	12.	4	AP	19.	6,9	AP	26.	6,9	ΑP			
6.	3,9	AP	13.	4	AP	20.	6,9	AP	27.	6	ΑP			
7.	3,4,6,7,9	С	14.	4,9	AN	21.	6,9	AP	28.	6	AP			
						Prob	lems							
1.	2,3,5,9	AP	5.	4	AP	9.	6,7,9	AP	13.	6,9	AP	17.	7,8,9	AP
2.	2,3	AP	6.	4	AP	10.	6,7,10	AP	14.	6,8,9	ΑP			
3.	2,3,4,6,9	AP	7.	4,9	AN	11.	6,8	AP	15.	6,9	ΑP			
4.	2,3,5,6	AP	8.	5,7	AP	12.	6,7,9	AP	16.	7,8	AP			
						Cas	ses							
1.	6,9	AN	2.			3.								
					Inte	grate	ed Case	es						
1.	7	AN	2.	7	AP	3.	7	AP						
				Re	esear	ch a	nd Ana	lysis	<b>,</b>					
1.	5,6,7	AP	3.	6,7,8	AP	5.	6,7	AP	6.	4,8	AP	7.	2,6,7	AN
2.	3,7,8	AP	4.	3,5,6,8	AP									

Legend: The following abbreviations will appear throughout the solutions manual file.

LO	Learning objective				
	Bloom's				
ВТ	Taxonomy				
	K Knowledge				
	C Comprehension	on			
	AP Application				
	AN Analysis				
	S Synthesis				
	E Evaluation				
Difficulty:	Level of difficulty				
	S Simple				
	M Moderate				
	C Complex				
Time:	Estimated time to complete in minutes				
AACSB	Association to Adva	ance Collegiate Schools of Business			
	Communication	Communication			
	Ethics	Ethics			
	Analytic	Analytic			
	Tech.	Technology			
	Diversity	Diversity			
	Reflec. Thinking	Reflective Thinking			
CPA CM	CPA Canada Comp				
	Ethics	Professional and Ethical Behaviour			
	PS and DM	Problem-Solving and Decision-Making			
	Comm.	Communication			
	Self-Mgt.	Self-Management			
	Team & Lead	Teamwork and Leadership			
	Reporting	Financial Reporting			
	Stat. & Gov.	Strategy and Governance			
	Mgt. Accounting	Management Accounting			
	Audit	Audit and Assurance			
	Finance	Finance			
	Tax	Taxation			

# **ASSIGNMENT CLASSIFICATION TABLE**

Тор	ics	Brief Exercises	Exercises	Problems
1& 2.	Concept of liabilities; definition, measurement, and classification.	1, 6, 20	1	1, 2, 3, 4, 7
3.	Current liabilities including accounts and notes payable, dividends payable, sales and income tax payable, refund liabilities, and short-term obligations expected to be refinanced.	2, 3, 4, 5, 6, 7, 8, 9, 10, 11, 12, 13, 14	2, 3, 4, 5, 6, 7, 8, 9,18	1, 2, 3, 4
4.	Employee-related liabilities.	15, 16, 17, 18, 19	7, 9, 10, 11, 12, 13, 14, 18	3, 5, 6, 7
5.	Asset retirement obligations.	20, 21, 22	15, 16	1, 4, 8
6.	Unearned revenue.	23, 24	7, 17, 18	8, 9, 16
6.	Product guarantees, warranties, and other customer programs	25, 26, 27, 28, 29	7, 19, 20, 21, 22, 23, 24, 25, 26, 27, 28	3, 4, 10, 11, 12, 13, 14, 15
7.	Contingencies, guarantees, and uncertain commitments.	30, 31	7, 29	8, 9, 12, 16, 17
8.	Presentation and analysis.	32	8, 9, 30, 31, 32	3, 8, 9, 11, 16, 17
9.	IFRS and ASPE compared	13,14, 21, 22, 29, 30, 31	1, 4, 6, 7, 8, 9, 14, 15, 16, 19, 20, 21, 22, 24, 29	1, 3, 7, 9, 12, 13, 14, 15, 17

# **ASSIGNMENT CHARACTERISTICS TABLE**

Item	Description	Level of Difficulty	Time (minutes)
E13.1	Balance sheet classification of various liabilities	Simple	10-15
E13.2	Accounts and notes payable	Simple	10-15
E13.3	Notes payable and reversing entry	Moderate	15-20
E13.4	Liability for returnable containers	Moderate	15-20
E13.5	Entries for sales taxes	Moderate	25-35
E13.6	Income tax	Moderate	15-20
E13.7	Financial statement impact of liability transactions	Moderate	30-35
E13.8	Refinancing of short-term debt	Moderate	20-25
E13.9	Refinancing of short-term debt	Simple	10-15
E13.10	Payroll tax entries	Moderate	15-20
E13.11	Compensated absences-vacation and sick pay	Moderate	40-45
E13.12	Compensated absences-vacation and sick pay	Moderate	25-30
E13.13	Compensated absences–parental benefits	Moderate	20-25
E13.14	Bonus calculation and income statement preparation	Complex	15-20
E13.15	Asset retirement obligation	Moderate	40-45
E13.16	Asset retirement obligation	Moderate	40-50
E13.17	Unearned revenue	Simple	10-15
E13.18	HST and payroll	Moderate	15-20
E13.19	Warranties-assurance-type and cash basis	Simple	10-15
E13.20	Warranties-assurance-type	Moderate	15-20
E13.21	Warranties–assurance-type and service-type	Moderate	20-25
E13.22	Warranties–assurance-type and service-type	Moderate	25-30
E13.23	Customer loyalty programs	Moderate	15-20
E13.24	Premium entries	Moderate	15-20
E13.25	Premiums	Moderate	20-30
E13.26	Premiums	Simple	10-15
E13.27	Coupons and rebates	Moderate	15-20
E13.28	Customer returns	Simple	10-15
E13.29	Contingencies and commitments	Moderate	20-30
E13.30	Ratio calculations and discussion	Simple	15-20
E13.31	Ratio calculations and analysis	Simple	20-25
E13.32	Ratio calculations and effect of transactions	Moderate	15-25

# **ASSIGNMENT CHARACTERISTICS TABLE (CONTINUED)**

Item	Description	Level of Difficulty	Time (minutes)
P13.1	Current liability entries and adjustments.	Simple	40-50
P13.2	Instalment notes.	Moderate	40-45
P13.3	Current liabilities: various.	Complex	45-55
P13.4	Asset retirement obligation and warranties.	Moderate	25-35
P13.5	Payroll tax entries.	Moderate	25-35
P13.6	Payroll tax entries.	Moderate	35-45
P13.7	Bonus calculation.	Moderate	35-40
P13.8	Loss contingencies: entries and essay.	Moderate	45-50
P13.9	Advances, self-insurance, loss contingencies, guarantees, and commitments.	Moderate	35-40
P13.10	Assurance-type warranties and cash basis.	Simple	25-30
P13.11	Assurance-type and service-type warranties.	Moderate	20-30
P13.12	Warranty calculations.	Moderate	30-35
P13.13	Premium entries.	Moderate	30-45
P13.14	Premium entries and financial statement presentation.	Moderate	30-45
P13.15	Warranties and premiums.	Simple	35-40
P13.16	Guarantees and contingencies.	Complex	35-45
P13.17	Loss contingencies: entries and essays.	Moderate	45-50

### SOLUTIONS TO BRIEF EXERCISES

#### **BRIEF EXERCISE 13.1**

- (a) Working capital is the excess of total current assets over total current liabilities. It represents the liquid buffer that is available to meet the financial demands of the company's operating cycle. Current liabilities place a demand on the company's current assets. Management of the due dates of current liabilities and management of current assets to generate cash on a timely basis are important for effective management of business operations. Effective management of working capital to achieve high liquidity may also contribute to positive cash from operating activities, as seen on the statement of cash flows.
- (b) Wellson can improve its management of working capital by focusing on management of current liabilities as well as current assets. For example, if Wellson has a cash flow shortage, it can take advantage of the full credit period extended by its suppliers. As another example, Wellson may also time the due dates of short-term notes payable to coincide with expected periods of positive cash flow.

LO 1 BT: C Difficulty: M Time: 10 min. AACSB: None CPA: cpa-t001 CM: Reporting

07/01	Purchases	60,000	60,000
	Freight in  Cash  To record freight on purchase	1,200	1,200
07/03	Accounts Payable Purchase Returns and Allowances	6,000	6,000
07/10	Accounts Payable  Cash (\$54,000 X 98%)  Purchase Discounts	54,000	52,920 1,080

LO 3 BT: AP Difficulty: S Time: 5 min. AACSB: None CPA: cpa-t001 CM: Reporting

### **BRIEF EXERCISE 13.3**

07/01	InventoryAccounts Payable To record purchase on account	60,000	60,000
	Inventory  Cash  To record freight on purchase	1,200	1,200
07/03	Accounts Payable Inventory	6,000	6,000
07/10	Accounts Payable  Cash (\$54,000 X 98%)  Inventory	54,000	52,920 1,080

LO 3 BT: AP Difficulty: S Time: 5 min. AACSB: None CPA: cpa-t001 CM: Reporting

11/01/20	Notes Payable	40,000	40,000
12/31/20	Interest Expense <sup>1</sup> Interest Payable <sup>1</sup> (\$40,000 X 9% X 2/12)	600	600
02/01/21	Notes Payable Interest Payable Interest Expense <sup>2</sup> Cash	40,000 600 300	40,900

LO 3 BT: AP Difficulty: S Time: 5 min. AACSB: None CPA: cpa-t001 CM: Reporting

### **BRIEF EXERCISE 13.5**

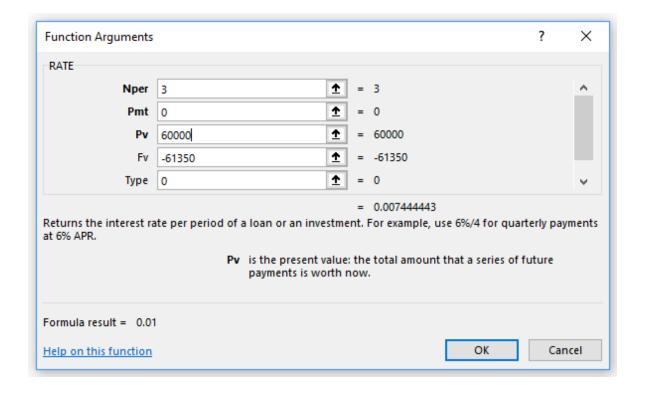
01/01/21	Interest Payable Interest Expense		600
02/01/21		40,000	
	Interest Expense <sup>1</sup>	900	
	Cash		40,900
	<sup>1</sup> (\$40.000 X 9% X 3/12)		

LO 3 BT: AP Difficulty: S Time: 5 min. AACSB: None CPA: cpa-t001 CM: Reporting

(a) Using a financial calculator:

PV	\$ 60,000	
ı	? %	Yields .744 % per month or 8.9% per year
N	3	
PMT	0	
FV	\$ (61,350)	
Туре	0	

# Excel formula =RATE(nper,pmt,pv,fv,type)



Result: .0074444

# **BRIEF EXERCISE 13.6 (Continued)**

(b)			
11/01/20	Cash Notes Payable	60,000	60,000
12/31/20	Interest Expense <sup>1</sup>	897 = \$900)	897
02/01/20	Interest Expense <sup>2</sup> Notes Payable <sup>2</sup> (\$1,350 – \$897) To accrue interest expense	453	453
	Notes Payable  Cash  To record note repayment	61,350	61,350

LO 2,3 BT: AP Difficulty: M Time: 15 min. AACSB: None CPA: cpa-t001 CM: Reporting

37 500 00

### **BRIEF EXERCISE 13.7**

(a)	Cash	13,000	
. ,	Sales	•	8,000
	Refund Liability		5,000
(b)	Refund Liability (\$5,000 x 60%)	3,000	
	Container Sales Revenue		3,000

LO 3 BT: AP Difficulty: S Time: 5 min. AACSB: None CPA: cpa-t001 CM: Reporting

### **BRIEF EXERCISE 13.8**

Accounts Receivable	•	37,500.00 4,875.00
Furniture	2,860.00 371.80	3,231.80

LO 3 BT: AP Difficulty: S Time: 5 min. AACSB: None CPA: cpa-t001 CM: Reporting

### **BRIEF EXERCISE 13.9**

Accounts Receivable

Accounts Receivable	
Sales Revenue (\$37,500 ÷ 1.13)	33,185.84
HST Payable (\$37,500 ÷ 1.13 X .13)	4,314.16
To record sales on account	
Furniture (\$2,860 ÷ 1.13) 2,530.97	
HST Receivable (\$2,860 ÷ 1.13 X .13) 329.03	
Cash	2,860.00
To record cash purchase of furniture	

LO 3 BT: AP Difficulty: S Time: 5 min. AACSB: None CPA: cpa-t001 CM: Reporting

(a)Purchases	29,400	
GST Receivable (\$29,400 X 5%)	1,470	
Accounts Payable		30,870
(b) Accounts Receivable	47,250	
Sales Revenue		45,000
GST Payable		2,250
(c) GST Payable	2,250	
Cash		780
GST Receivable		1,470

LO 3 BT: AP Difficulty: S Time: 5 min. AACSB: None CPA: cpa-t001 CM: Reporting

#### **BRIEF EXERCISE 13.11**

(b) At year end, the company would report Income Tax Payable of \$7,200 in current liabilities.

LO 3 BT: AP Difficulty: S Time: 5 min. AACSB: None CPA: cpa-t001 CM: Reporting

#### **BRIEF EXERCISE 13.12**

(b) At year end, the company would report Income Tax Receivable of \$2,600 in current assets.

LO 3 BT: AP Difficulty: S Time: 5 min. AACSB: None CPA: cpa-t001 CM: Reporting

- (a) Under IFRS, the \$700,000 debt is reclassified as current because the long-term debt agreement is violated and the liability becomes payable on demand. It should be noted that under IFRS, the debt is reclassified as current, even if the lender agrees between the date of the SFP and the date the financial statements are released that it will not demand repayment because of the violation.
- (b) Under ASPE, the \$700,000 debt is reclassified as current unless the creditor waives, in writing, the covenant (agreement) requirements, or the violation has been corrected within the grace period that is usually given in these agreements and it is likely that the company will not violate the covenant requirements within a year from the balance sheet date.

LO 3,9 BT: C Difficulty: M Time: 10 min. AACSB: None CPA: cpa-t001 CM: Reporting

- (a) Under IFRS, since the debt is due within 12 months from the reporting date, it is classified as a current liability. This classification holds even if long-term refinancing has been completed before the financial statements are released. The only exception for continuing long-term classification is if, at the balance sheet date, the entity expects to refinance it or roll it over under an existing agreement for at least 12 months and the decision is solely at its discretion.
- (b) Under IFRS, the whole \$500,000 of maturing debt would still be classified as a current obligation at December 31, 2020. The international standard has a stringent requirement that the agreement must be firm at the date of the SFP in order to qualify for classification as long-term. (This assumes Burr had not entered into a long-term agreement prior to the SFP date of Dec. 31, 2020.)
- (c) For part (a), under ASPE, the debt would be classified as a long-term liability. If there is irrefutable evidence by the time the financial statements are completed and released that the debt has been or will be converted into a long-term obligation, ASPE allows currently maturing debt to be classified as longterm on the balance sheet. In this case, the debt was refinanced before the financial statements were completed and released.

For part (b), under ASPE, the debt would be classified as a current liability since there was not irrefutable evidence by the time the financial statements were completed that the debt has been or will be converted into a long-term obligation. (This assumes Burr had not entered into a long-term agreement prior to the release of the financial statements of Dec. 31, 2020.) In addition, since repayment occurred before funds were obtained through long-term financing, the repayment used existing current assets.

LO 3,9 BT: C Difficulty: M Time: 15 min. AACSB: None CPA: cpa-t001 CM: Reporting

Salaries and Wages Expense Employee Income Tax Deductions Payable CPP Contributions Payable El Premiums Payable Cash	23,000	3,426 990 420 18,164
LO 4 BT: AP Difficulty: S Time: 5 min. AACSB: None CPA: cpa-t001 CM: Report	ing	
BRIEF EXERCISE 13.16		
(a) Payroll Tax Expense El Premiums Payable (\$420 X 1.4) CPP Contributions Payable	1,578	588 990
(b) Employee Income Tax Deductions Payable CPP Contributions Payable (\$990 X 2) El Premiums Payable (\$420 + \$588) Cash	3,426 1,980 1,008	6,414
LO 4 BT: AP Difficulty: S Time: 5 min. AACSB: None CPA: cpa-t001 CM: Report	ing	
BRIEF EXERCISE 13.17		
Salaries and Wages Expense <sup>1</sup> Vacation Wages Payable <sup>1</sup> (30 X 1 X \$1,000)	30,000	30,000

LO 4 BT: AP Difficulty: S Time: 5 min. AACSB: None CPA: cpa-t001 CM: Reporting

December 1, 2020:		
Employee Benefit Expense <sup>1</sup>	11,952	
Parental Leave Benefits Payable		11,952
To record expense for parental leave		
<sup>1</sup> Salary for 17 weeks (\$74,000 ÷ 52 X 17)	\$24,192	
Less: employment insurance		
payments (\$720/week X 17 weeks)	<u>(12,240)</u>	
Employee Benefit Expense	<u>\$11,952</u>	
• •		

For each of the 4 weeks in December 2020, Laurin Corporation will pay Ruzbeh Awad a top-up amount and record the payments as follows:

Parental Leave Benefits Payable	703.08	
Cash		703.08
(\$74,000 ÷ 52 weeks) = \$1,423.08;		
\$1,423.08 <b>-</b> \$720.00 <b>=</b> \$703.08		
To record parental leave payment		

LO 4 BT: AP Difficulty: M Time: 10 min. AACSB: None CPA: cpa-t001 CM: Reporting

#### **BRIEF EXERCISE 13.19**

12/31/20	Bonus Expense Bonus Payable	•	350,000
2/15/21	Bonus Payable	350,000	350,000

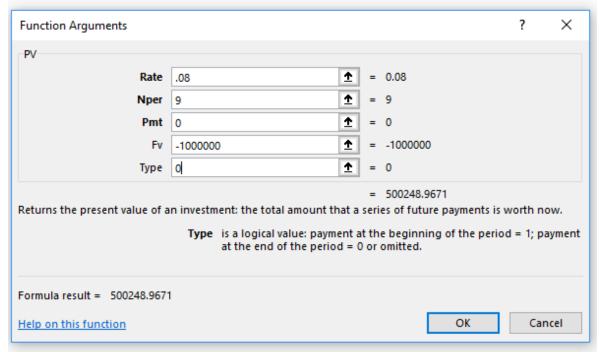
LO 4 BT: AP Difficulty: S Time: 5 min. AACSB: None CPA: cpa-t001 CM: Reporting

(a) Using Table A.2: (\$1,000,000 X .50025)

(b) Using a financial calculator:

PV	?	Yields \$ 500,248.97
	8%	
N	9	
PMT	0	
FV	\$ (1,000,000)	
Туре	0	

(c) Using Excel: =PV(rate,nper,pmt,fv,type)



Result: \$500,248.97

LO 2,5 BT: AP Difficulty: S Time: 10 min. AACSB: None CPA: cpa-t001 CM: Reporting

55,583	55,583
	•
40,020	
	40,020
55,583	
	55,583
40,020	
·	40,020
	•
	40,020 55,583

LO 5,9 BT: AP Difficulty: S Time: 10 min. AACSB: None CPA: cpa-t001 CM: Reporting

90,000

90,000

#### **BRIEF EXERCISE 13.22**

(a) IFRS

Inventory Asset Retirement Obligation	61,942	61,942
(b) ASPE Drilling PlatformAsset Retirement Obligation	61,942	61,942
LO 5,9 BT: AP Difficulty: S Time: 5 min. AACSB: None CPA: cpa-t001 CM:	Reporting	
BRIEF EXERCISE 13.23		
Aug. 1 Cash (12,000 X \$18) Unearned Revenue		216,000

LO 6 BT: AP Difficulty: S Time: 5 min. AACSB: None CPA: cpa-t001 CM: Reporting

 $^{1}(\$216,000 \times 5/12 = \$90,000)$ 

Dec. 31 Unearned Revenue .....

#### **BRIEF EXERCISE 13.24**

(a)	Cash 1	104,500	
. ,	Service Revenue	45,000	
	Unearned Revenue	59,500	

Sales Revenue<sup>1</sup>.....

	<u>Cash</u>	<u>Earned</u>	<u>Unearned</u>
200 @ \$100	\$20,000	\$20,000	
100 @ \$95	9,500		\$9,500
300 @ \$250	75,000	25,000	50,000
	\$ <del>104,500</del>	<u>\$45,000</u>	<b>\$59,500</b>

The current portion of the unearned revenue will be \$9,500 (b) plus \$25,000 relating to the three-year plan. The non-current portion will be \$25,000 for the last year of the three-year plan.

LO 6 BT: AP Difficulty: M Time: 10 min. AACSB: None CPA: cpa-t001 CM: Reporting

2020	Cash Sales Revenue To record cash sale	2,500,000	2,500,000
2020	Warranty Expense Materials, Cash, Payables To record warranty expense	68,000	68,000
12/31/20	Warranty Expense Warranty Liability	420,000	420,000

LO 6 BT: AP Difficulty: S Time: 10 min. AACSB: None CPA: cpa-t001 CM: Reporting

### **BRIEF EXERCISE 13.26**

2020	Sales Revenue Unearned Revenue To record cash sale	2,500,000	1,900,000 600,000
2020	Warranty Expense Materials, Cash, Payables To record warranty expense	68,000	68,000
12/31/20	Unearned Revenue  Warranty Revenue <sup>1</sup> <sup>1</sup> \$600,000 X 25%  To record year-end adjustment	150,000	150,000

LO 6 BT: AP Difficulty: S Time: 10 min. AACSB: None CPA: cpa-t001 CM: Reporting

(a)	Cash Unearned Revenue <sup>1</sup> <sup>1</sup> (20,000 X \$99)	1,980,000	1,980,000
(b)	Warranty Expense Materials, Cash, Payables	180,000	180,000
(c)	Unearned Revenue  Warranty Revenue <sup>1</sup> [\$1,980,000 X (\$180,000/\$1,080,000 <sup>2</sup> )] <sup>2</sup> \$180,000 + \$900,000 = \$1,080,000	330,000	330,000

LO 6 BT: AP Difficulty: M Time: 10 min. AACSB: None CPA: cpa-t001 CM: Reporting

a.	July 10, 2020		
	Accounts Receivable  Refund Liability (15% X \$1,700,000)  Sales Revenue  To record sales on account	1,700,000 1	255,000 ,445,000
	Cost of Goods Sold  Estimated Inventory Returns <sup>1</sup> Inventory  1(\$960,000 X 15%)  To record cost of goods sold	816,000 144,000	960,000
b.	October 11, 2020		
	Refund Liability  Cash  Sales Revenue  To record returns from customers	255,000	248,000 7,000
	Returned Inventory <sup>1</sup> Cost of Goods Sold <sup>2</sup> Estimated Inventory Returns  To record return of inventory  (\$960,000 ÷ \$1,700,000) X \$248,000  2\$144,000 - \$140,047	140,047 3,953	144,000

LO 6 BT: AP Difficulty: M Time: 15 min. AACSB: None CPA: cpa-t001 CM: Reporting

(a) IFRS		
Inventory of Premiums <sup>1</sup> Cash	250,000	250,000
¹100,000 X \$2.50		250,000
To record cash purchase of premiums		
10 100014 cach paronaco of promiamo		
Cash	4,000,000	
Sales Revenue		3,600,000
Unearned Revenue <sup>2</sup>		400,000
<sup>2</sup> 1,000,000 X \$4.00 X 10%		
To record cash sales		
	00.000	
Cash. <sup>3</sup>	80,000	
Premium Expense	120,000	200 000
Inventory of Premiums <sup>4</sup>		200,000
<sup>3</sup> 240,000/3 X \$1.00		
<sup>4</sup> 240,000/3 X \$2.50		
To record redemption of codes		
Unearned Revenue	320,000	
Sales Revenue <sup>5</sup>	0_0,000	320,000
<sup>5</sup> 240,000/(1,000,000 X 30%) X \$400,000		0_0,000
To adjust unearned revenue		
(b) ASPE		
Inventory of Premiums <sup>6</sup>	250,000	
Cash		250,000
<sup>6</sup> 100,000 X \$2.50		
To record cash purchase of premiums		
Cash	4,000,000	
Sales Revenue	4,000,000	4,000,000
To record cash sales		1,000,000

# (b) (Continued)

Cash <sup>7</sup>	80,000 120,000	200,000
Premium Expense <sup>9</sup> Estimated Liability for Premiums <sup>9</sup> [(1,000,000 X 30%) – 240,000] / 3 X (\$2.50 - \$ To record premium expense	30,000 1.00)	30,000

LO 6,9 BT: AP Difficulty: M Time: 15 min. AACSB: None CPA: cpa-t001 CM: Reporting

(a)	Litigation Expense	700,000	
	Litigation Liability		700,000

- (c) No entry is necessary. The loss is not accrued because it is not probable that a liability has been incurred at 12/31/20.
- (d) (a) ASPE where Litigation Liability is likely:

(b) - ASPE where Litigation Liability is not likely:

No entry is necessary. The loss is not accrued because it is not likely that a liability has been incurred at 12/31/20.

LO 7,9 BT: AP Difficulty: S Time: 10 min. AACSB: None CPA: cpa-t001 CM: Reporting

(a) Under IFRS, Siddle should record a loss since it is probable that a liability has been incurred, and the amount is reliably measurable. The amount should be measured at the probability-weighted expected value of the loss. Assuming that a payout of \$100,000 and a payout of \$250,000 are equally probable, a loss in the amount of \$175,000 is recorded.

Litigation Expense	175,000	
Litigation Liability		175,000

(b) Under ASPE, Siddle should record a loss since it is likely that a liability has been incurred, and the amount can be reasonably estimated. The amount should be measured at the best estimate in the range of possible outcomes. If no particular estimate is better than another, the bottom of the range is recognized, and the amount of the remaining exposure to possible loss is disclosed in the notes. Assuming that a payout of \$100,000 and a payout of \$250,000 are equally likely, a loss in the amount of \$100,000 is recorded, and the remaining exposure of \$150,000 is disclosed in the notes.

Litigation Expense	100,000	
Litigation Liability		100,000

LO 7 BT: AP Difficulty: M Time: 10 min. AACSB: None CPA: cpa-t001 CM: Reporting

Ratio	<u> 2022</u>	<u> 2021</u>	<u> 2020</u>
Current Ratio	2.17	2.11	2.00
Quick Ratio	0.54	0.59	0.66
Days Payables Outstanding	39.54	34.98	N/A

**Current Ratio = Current Assets / Current Liabilities** 

2022: \$8,250 / \$3,800 = 2.17 2021: \$7,800 / \$3,700 = 2.11 2020: \$7,300 / \$3,650 = 2.00

**Quick Ratio = Quick Assets / Current Liabilities** 

2022: (\$650 + \$500 + \$900) / \$3,800 = 0.54 2021: (\$700 + \$500 + \$1,000) / \$3,700 = 0.59 2020: (\$600 + \$500 + \$1,300) / \$3,650 = 0.66

**Days Payables Outstanding** 

= <u>Average Trade Accounts Payable</u> Average Daily Cost of Goods Sold

The company shows a positive trend in the current ratio. However, the quick ratio shows deterioration in the quality of the current assets. The two ratios combined show that the increasing liquidity in the current ratio is created from less liquid assets such as inventory and prepaid expenses.

The days payables outstanding ratio shows an increasing time period for the company to pay off its current liabilities from approximately 35 days in 2021 to almost 40 days in 2022. If the company's creditors normally have credit terms of 30 days, this shows a disturbing trend, especially when combined with the deterioration in the quick ratio.

LO 8 BT: AN Difficulty: M Time: 15 min. AACSB: Analytic CPA: cpa-t001 cpa-t005 CM: Reporting and Finance

### **SOLUTIONS TO EXERCISES**

#### **EXERCISE 13.1**

- a. Classifications on balance sheet prepared under ASPE:
  - 1. Current liability; financial liability.
  - 2. Current asset.
  - 3. Current liability or long-term liability depending on term of warranty; not a financial liability.
  - 4. Current liability; financial liability. A company would have an obligation to pay cash to the bank for any overdraft and this would result from the contractual agreement with the bank.
  - 5. Current liability; not a financial liability if this refers to legislative obligations for income tax withholdings, CPP, and El. This is a financial liability if it refers to other withholdings of a contractual nature with employees (union dues, for example).
  - 6. Current liability; financial liability.
  - 7. Current or noncurrent liability depending upon the time involved; not a financial liability (if deposit will be returned then it would be a financial liability).
  - 8. Current liability; not a financial liability; this is a legislative obligation.
  - 9. Current liability; not a financial liability.
  - 10. Current liability; not a financial liability.
  - 11. Current liability; financial liability.
  - 12. Current asset.
  - 13. Current liability; financial liability.
  - 14. Current liability; financial liability.
  - 15. Note disclosure; not a financial liability. Dividends in arrears have not been declared so it cannot be a financial liability. It becomes a financial liability only when declared by the company. The contractual arrangement between a company and its preferred shareholders is that they are entitled to a dividend every year before the common get any distributions, but they must be declared before they become a liability.

### **EXERCISE 13.1 (CONTINUED)**

# a. (Continued)

- 16. Separate presentation in either current or long-term liability section; financial liability.
- 17. Current liability; not a financial liability; this is a legislative obligation.
- 18. Current or noncurrent liability depending upon the time involved; not a financial liability; this is a legislative or constructive obligation.
- 19. Current liability; financial liability.
- b. There would be no changes if the SFP was prepared under IFRS.

LO 2,9 BT: C Difficulty: S Time: 15 min. AACSB: None CPA: cpa-t001 CM: Reporting

## **EXERCISE 13.2**

a.	Sep	t. 1	Purchases Accounts Payable Purchase on account		50,000	50,000
	Oct.	1	Accounts Payable  Notes Payable  Settlement of accounts payable by issuing a note	••••	50,000	50,000
	Oct.	1	Notes Payable Borrowed cash and issued a note		75,000	75,000
b.	Dec	. 31	Interest Expense <sup>1</sup> Interest Payable <sup>1</sup> (\$50,000 X 8% X 3/12)  To accrue interest expense on 8% note		1,000	1,000
	Dec	. 31	Interest Expense <sup>2</sup>	 12]	1,500	1,500
C.	(1)		e payable rest payable	1	,000 ,000 ,000	
	(2)	Inte	e payable at issuance rest accrued e payable balance	1	,000 <u>,500</u> <u>,500</u>	

LO 3 BT: AP Difficulty: S Time: 15 min. AACSB: None CPA: cpa-t001 CM: Reporting

#### **EXERCISE 13.3**

a.	Oct. 1/21	Interest Expense <sup>1</sup> Interest Payable Notes Payable Cash	3,000 1,000 50,000	54 000
		<sup>1</sup> (\$50,000 X 8% X 9/12) To record repayment of 8% note		54,000
	Oct. 1/21	Interest Expense <sup>2</sup>	4,500	4,500
		Notes Payable  Cash  To record repayment of non– interest-bearing note	81,000	81,000
b.	Jan. 1	Orion Note: Interest PayableInterest Expense	1,000	1,000
	Oct. 1	Interest Expense Notes Payable Cash	4,000 50,000	

<u>Bank Note:</u> The use of reversing entries is more efficient for the interest-bearing note. In this case, the bookkeeping staff will debit interest expense for the full 12 months when the note is paid and, in combination with the reversing entry, the expense in 2021 will be correct. With the non-interest-bearing note, there is no need to reverse the interest. When the note is paid at maturity, the difference between the note's carrying amount and the amount paid is all charged – correctly – to interest expense.

# **EXERCISE 13.3 (Continued)**

# b. (continued)

Jan. 1	If reversing entry used: Notes Payable Interest Expense	1,500	1,500
Oct. 1	Interest Expense  Note Payable  To accrue interest expense on non-interest-bearing note	6,000	6,000
	Notes Payable  Cash  To record repayment of non– interest-bearing note	81,000	81,000
Oct. 1	If reversing entry not used: Interest Expense Note Payable To accrue interest expense on non-interest-bearing note	4,500	4,500
	Notes Payable  Cash  To record repayment of non– interest-bearing note	81,000	81,000

LO 3 BT: AP Difficulty: M Time: 20 min. AACSB: None CPA: cpa-t001 CM: Reporting

#### **EXERCISE 13.4**

a.	Cash Deposits	894,000	894,000
	To record deposit from customers		
	Deposits Cash	705,400	705,400
	To record refund of deposit		
	Deposits  Container Sales Revenue	55,000	55,000
	To record revenue		

b.		<u>Deposits</u>		
			\$650,000	12/31/19 liability
			894,000	2020 deliveries
	2020 returns	\$705,400		
	2021 expired	<u>55,000</u>	<u>(760,400</u> )	
	Deposits		\$783,600	12/31/20 liability

- c. The classification of this liability as current or long-term depends upon the length of the company's operating cycle. If the company's operating cycle is one year or less, then the portion of the liability that is expected to be settled within one year is classified as current. The remaining deposits would be classified as long-term. If the company's operating cycle is between one year and two years, the portion of the liability that is expected to be settled within one operating cycle is classified as current. If the company's operating cycle is two years or more, the entire liability (\$783,600) is classified as current.
- d. There would be no changes if the SFP was prepared under ASPE.

LO 3,9 BT: AP Difficulty: M Time: 20 min. AACSB: None CPA: cpa-t001 CM: Reporting

## **EXERCISE 13.5**

## a. Province of Ontario

March 1	Rent Expense HST Receivable (\$5,500 X 13%)	5,500 715	
	Cash		6,215
3	Accounts Receivable—Marcus Sales Revenue	22,600	20,000
	HST Payable (\$20,000 X 13%) To record sales on account		2,600
	Cost of Goods Sold	11,000	
	Inventory	11,000	11,000
-	To record cost of goods sold	500	
5	Sales Returns and Allowances HST Payable (\$500 X 13%)	500 65	
	Accounts Receivable—Marcus		565
7	Inventory HST Receivable (\$4,000 X 13%)	4,000 520	
	Accounts Payable—Tinney	020	4,520
12	Furniture and Fixtures	600	
	HST Receivable (\$600 X 13%)  Cash	78	678
Apr. 15	HST Payable (\$2,600 – \$65)	2,535	
	Cash		1,222
	HST Receivable (\$715 + \$520 + \$78)		1,313

# **EXERCISE 13.5 (CONTINUED)**

## b. Province of Alberta

March 1	Rent Expense  GST Receivable (\$5,500 X 5%)  Cash	5,500 275	5,775
3	Accounts Receivable—Marcus Sales Revenue	21,000	20,000 1,000
	Cost of Goods Sold Inventory To record cost of goods sold	11,000	11,000
5	Sales Returns and Allowances GST Payable (\$500 X 5%)	500 25	525
7	Inventory GST Receivable (\$4,000 X 5%) Accounts Payable—Tinney	4,000 200	4,200
12	Furniture and Fixtures	600 30	630
Apr. 15	GST Payable (\$1,000 – \$25)	975	470
	(\$275 + \$200 + \$30)		505

C.

March 1	GST Receivable (\$5,500 X 5%)	5,500 275	
	Cash		5,775
3	Accounts Receivable—Marcus  Sales Revenue	23,100	20,000 1,000 2,100
	Cost of Goods Sold  Inventory  To record cost of goods sold	11,000	11,000
5	Sales Returns and Allowances GST Payable (\$500 X 5%) PST Payable [(\$500 X 1.05) X 10%] Accounts Receivable—Marcus	500 25 53	578
7	Inventory  GST Receivable (\$4,000 X 5%)  Accounts Payable—Tinney	4,000 200	4,200
12	Furniture and Fixtures (\$600 + \$63 <sup>1</sup> ).  GST Receivable (\$600 X 5%)  Cash	663 30	693
	¹(\$600 X 1.05) X 10% = \$63		

# c. (Continued)

Apr. 15	GST Payable (\$1,000 – \$25) Cash	975	470
	GST Receivable <sup>2</sup> <sup>2</sup> (\$275 + \$200 + \$30)		505
30	PST Payable Cash (\$2,100 - \$53)	2,047	2,047

LO 3 BT: AP Difficulty: M Time: 35 min. AACSB: None CPA: cpa-t001 CM: Reporting

a.	Mar. 31	Income Tax Expense  Cash	8,100	8,100
	June	Cash Income Tax Receivable	11,250	11,250
	June 30	Income Tax Expense Cash	8,100	8,100
	Sep. 30	Income Tax Expense Cash	8,100	8,100
	Dec. 31	Income Tax Expense  Cash  To record income tax instalment payment	8,100	8,100
	Dec. 31	Income Tax Expense Income Tax Payable To accrue income tax expense	5,400	5,400
		Estimated income tax	\$37,800	
		Income tax instalments paid (\$8,100 X 4) Income tax payable	(32,400) \$ 5,400	

b. The income tax payable will be shown as a current liability.

C.	June	Cash	2,750
		Retained Earnings	8,500
		Income Tax Receivable	11.250

The error relates to a prior period and should be treated as an adjustment to opening retained earnings on the statement of retained earnings or statement of changes in equity. No tax effect would be applicable for this correction of error.

d. None of the answers to a. to c. would have changed under ASPE.

LO 3,9 BT: AP Difficulty: M Time: 20 min. AACSB: None CPA: cpa-t001 CM: Reporting

a.

a.				
#	Assets	Liabilities	Shareholders' Equity	Net Income
1	I	I	NE	NE
2	NE	NE	NE	NE
3	NE	I	D	D
4	I	I	NE	NE
5	NE	I	D	D
6	I	I	1	I
7	D	I	D	D
8	NE	I	D	D
9	NE	I	D	D
10	NE	NE	NE	NE
11	NE	I	D	D
12	NE	I	D	D
13	NE	I	D	D
14	D	D	NE	NE
15	I	I	1	I
16	D	NE	D	D
17	NE	D	1	I
18	NE	I	D	D
19	I	I	NE	NE
20	I	D	1	I

b. Under IFRS, addition considerations should be applied to the following items:

#### Item No.

- 12 The criteria for recording a contingent loss under ASPE must be "likely," meaning a high probability, whereas for IFRS the threshold for recognition is lower at "probable."
- 13 and 15 ASPE requires companies to apply recognition criteria separately when the selling price includes an identifiable amount for subsequent servicing. Under IFRS 15, warranties are considered either assurance-type or service-type.

LO 3,4,6,7,9 BT: C Difficulty: M Time: 35 min. AACSB: None CPA: cpa-t001 CM: Reporting

a.

Hornsby Corporation Partial Balance Sheet December 31, 2020

**Current liabilities:** 

Notes payable (Note 1)

\$250,000

Long-term debt:

Notes payable refinanced in February 2021 (Note 1)

950,000

#### Note 1: Short-term debt refinanced

As at December 31, 2020, the company had notes payable totalling \$1,200,000 due on February 2, 2021. These notes were refinanced on their due date to the extent of \$950,000 received from the issuance of common shares on January 21, 2021. The balance of \$250,000 was liquidated using current assets.

OR

**Current liabilities:** 

Notes payable (Note 1)

\$250,000

Long-term debt:

Short-term debt expected to be refinanced (Note 1)

950,000

(Same Note as above.)

- b. Under IFRS, since the debt is due within 12 months from the reporting date, the whole amount (\$1.2 million) is classified as a current liability. This classification holds even if a long-term refinancing has been completed before the financial statements are released. The only exception for continuing long-term classification is if, at the balance sheet date, the entity expects to refinance it or roll it over under an existing agreement for at least 12 months and the decision is solely at its discretion. The international standard has a stringent requirement that the agreement must be firm at the balance sheet date.
- The current ratio is calculated as current assets/current C. liabilities. If Hornsby follows ASPE, current liabilities would include \$250,000 related to the short-term notes payable. If Hornsby follows IFRS, current liabilities would include \$1.2 million related to the short-term notes payable. Therefore, the current ratio would appear higher if Hornsby follows ASPE. A creditor would want to assess the company's liquidity and solvency, and should be aware that classification of the shortterm notes payable on the balance sheet has a significant impact on key ratios including the current ratio. The creditor should refer to all information in the financial statements, including notes to the financial statements, to determine the financial position of the company, especially when comparing the company's performance to that of another company with financial statements prepared under a different standard.

LO 3,8,9 BT: AN Difficulty: M Time: 25 min. AACSB: Analytic CPA: cpa-t001 cpa-t005 CM: Reporting and Finance

#### Zimmer Corporation Partial Balance Sheet December 31, 2020

**Current liabilities:** 

Notes payable (Note 1)

\$4,480,000

Long-term debt:

Notes payable expected to be refinanced in 2021 (Note 1)

3,420,000

#### Note 1.

Under a financing agreement with Provincial Bank, the company may borrow up to 60% of the gross amount of its accounts receivable at an interest cost of 1% above the prime rate (currently prime rate is 8%). The company has informed Provincial Bank that it wishes refinance as much of its debt as possible and will issue notes maturing in 2022 to replace \$3,420,000 of short-term, 15%, notes due periodically in 2021. Because the amount that can be borrowed may range from \$3,420,000¹ to \$4,200,000², only \$3,420,000 of the \$7,900,000 of currently maturing debt has been reclassified as long-term debt.

**Expected range of receivables:** 

<sup>1</sup>low in May: \$5,700,000 X 60% = \$3,420,000

<sup>2</sup>high in October: \$7,000,000 X 60% = \$4,200,000

b. Under IFRS, since the debt is due within 12 months from the reporting date, the whole amount (\$7.9 million) is classified as a current liability. This classification holds even if a long-term refinancing has been completed before the financial statements are released. The only exception accepted for continuing long-term classification is if, at the balance sheet date, the entity expects to refinance it or roll it over under an existing agreement for at least 12 months and the decision is solely at its discretion. The international standard has a stringent requirement that the agreement must be firm at the balance sheet date.

LO 3,8,9 BT: AP Difficulty: S Time: 15 min. AACSB: None CPA: cpa-t001 CM: Reporting

a.	Salaries and Wages Expense  Employee Income Tax Deductions Payable  El Premiums Payable¹  CPP Contributions Payable²  Union Dues Payable  Cash  ¹\$365,000 X 1.66% = \$6,059 ²\$365,000 X 4.95% = \$18,068  To record the salaries and wages paid an employee payroll deductions		85,000 6,059 18,068 8,000 367,873
	Payroll Tax Expense	26,551	8,483 18,068
b.	Employee Income Tax Deductions Payable  El Premiums Payable (\$6,059 + \$8,483)  CPP Contributions Payable <sup>5</sup> Cash <sup>5</sup> (\$18,068 + \$18,068)  To record remittance	85,000 14,542 36,136	135,678
	Union Dues Payable  Cash  To remit union dues collected	8,000	8,000
C.	Salaries and wages for September 2020 Payroll tax expense Total payroll cost for September 2020 Cost per dollar of salaries and wages = (\$ \$485,000) = \$1.055	<u>\$5</u>	85,000 <u>26,551</u> 511,551

d. The company may have additional employee-related costs such as Workplace Safety and Insurance Board (WSIB) coverage, health taxes, life, health and disability insurance, pension benefits, compensated absences (paid vacation, maternity/paternity leave, sick pay), and indirect costs such as a human resources department.

LO 4 BT: AP Difficulty: M Time: 20 min. AACSB: None CPA: cpa-t001 CM: Reporting

#### To accrue the expense and liability for vacation a. entitlement:

2019	Salaries and Wages Expense Vacation Wages Payable <sup>1</sup>	14,400	14,400
2020	Salaries and Wages Expense Vacation Wages Payable <sup>2</sup>	15,120	15,120
	Salaries and Wages Expense Vacation Wages Payable <sup>3</sup> Cash <sup>4</sup>	648 12,960	13,608
<ol> <li>9 er</li> <li>9 er</li> </ol>	nployees X \$20.00/hr. X 8 hrs./day nployees X \$21.00/hr. X 8 hrs./day nployees X \$20.00/hr. X 8 hrs./day nployees X \$21.00/hr. X 8 hrs./day	x X 10 days = x X 9 days =	\$14,400 \$15,120 \$12,960 \$13,608

NOTE: Vacation days are paid at the employee's current wage.

#### To accrue the expense and liability for sick days: b.

2019	Salaries and Wages Expense	8,640	
	Sick Pay Wages Payable <sup>5</sup>		8,640

To record payment for compensated time when used by employees:

	Sick Pay Wages Payable <sup>6</sup> Cash	5,760	5,760	
2020	Salaries and Wages Expense Sick Pay Wages Payable <sup>7</sup>	9,072	9,072	

# b. (continued)

20	020 Salaries and Wages Expense	144	
	Sick Pay Wages Payable <sup>8</sup>	7,416	
	Cash <sup>9</sup>	·	7,560
5	9 employees X \$20.00/hr. X 8 hrs./day X	( 6 days =	<u>\$8,640</u>
6	9 employees X \$20.00/hr. X 8 hrs./day X	4 days =	\$5,760
7	9 employees X \$21.00/hr. X 8 hrs./day X	6 days =	\$9,072
8	9 employees X \$20.00/hr. X 8 hrs./day X	(6-4) days =	\$2,880
	9 employees X \$21.00/hr. X 8 hrs./day X	(5-2) days =	+ \$4,536
			\$7,416
9	9 employees X \$21.00/hr. X 8 hrs./day X	3 5 days =	\$7,560

NOTE: Sick days are paid at the employee's current wage.

#### c. Accrued liability at year-end:

C.	Accrued I	iability at ye	ar-end:		
		20	19	20	20
		Vacation	Sick Pay	Vacation	Sick Pay
		Wages	Wages	Wages	Wages
		<u>Payable</u>	<u>Payable</u>	<u>Payable</u>	<u>Payable</u>
Jar	n. 1 balance	<b>\$</b> 0	\$ 0	\$14,400	\$2,880
+ a	ccrued	14,400	8,640	15,120	9,072
– p	aid	<u>    (                                </u>	<u>(5,760</u> )	<u>(12,960)</u>	<u>(7,416</u> )
Dec	c. 31 balance	e <u>\$14,400</u> 10	\$2,880 <sup>11</sup>	\$16,560 <sup>12</sup>	\$4,536 <sup>13</sup>
10	9 emp. X \$2	20.00/hr. X 8	hrs./day X 10	) days =	<u>\$14,400</u>
11	9 emp. X \$2	20.00/hr. X 8	hrs./day X (6	6–4) days =	<u>\$2,880</u>
12	•		s hrs./day X ( <i>*</i>	, -	\$ 1,440
	9 emp. X \$2	21.00/hr. X 8	hrs./day X 1	0 days =	<u>+ 15,120</u>
					<u>\$16,560</u>
13	9 emp. X \$2	21.00/hr. X 8	hrs./day X		_
	(6 + 6 - 4 -	5) days			<u>\$4,536</u>

d. Since the sick days entitlement does not accumulate, the company would not accrue unused sick days. Unused sick days would expire. Paid sick days taken by employees during the year would be debited to Salaries and Wages Expense as taken, at the wage rate in effect in that year.

To record payment for compensated time when used by employees:

2019	Salaries and Wages Expense <sup>14</sup> Cash	5,760	5,760
2020	Salaries and Wages Expense <sup>15</sup> Cash	7,560	7,560
	employees X \$20.00/hr. X 8 hrs./day X employees X \$21.00/hr. X 8 hrs./day X		\$5,760 \$7,560

The accrued liability at year-end would be the same as part c. for vacation wages payable, but no accrual would be required for sick days.

Vacation Wages Payable (2019) = \$14,400 Vacation Wages Payable (2020) = \$16,560

LO 4 BT: AP Difficulty: M Time: 45 min. AACSB: None CPA: cpa-t001 CM: Reporting

a.

2019 To accrue the expense and liability for vacations:

Salaries and Wages Expense<sup>1</sup> 14,940

Vacation Wages Payable 14,940

To record vacation time paid:

No entry.

2020 To accrue the expense and liability for vacations:

Salaries and Wages Expense<sup>2</sup> 15,552

Vacation Wages Payable 15,552

To record vacation time paid:

Salaries and Wages Expense 162 Vacation Wages Payable<sup>3</sup> 13,446

Cash<sup>4</sup> 13,608

- 9 employees X \$20.75/hr. X 8 hrs./day X 10 days = \$14,940
- 9 employees X \$21.60/hr. X 8 hrs./day X 10 days = \$15,552
- 9 employees X \$20.75/hr. X 8 hrs./day X 9 days = \$13,446
- 9 employees X \$21.00/hr. X 8 hrs./day X 9 days = \$13,608

b.

2019 To record sick time paid:

Salaries and Wages Expense<sup>5</sup> 5,760

Cash 5,760

2020 To record sick time paid:

Salaries and Wages Expense<sup>6</sup> 7,560

Cash 7,560

<sup>&</sup>lt;sup>5</sup> 9 employees X \$20.00/hr. X 8 hrs./day X 4 days = \$5,760

<sup>&</sup>lt;sup>6</sup> 9 employees X \$21.00/hr. X 8 hrs./day X 5 days = \$7,560

c. Accrued liability at year-end (vacation pay only):

	2019	2020
Jan. 1 balance	<b>\$</b> 0	\$14,940
+ accrued	14,940	15,552
- paid	<u>( 0</u> )	(13,446)
Dec. 31 balance	\$14,940 <sup>7</sup>	\$17,046 <sup>8</sup>

<sup>7</sup> 9 employees X \$20.75/hr. X 8 hrs./day X 10 days = <u>\$14,940</u>

LO 4 BT: AP Difficulty: M Time: 30 min. AACSB: None CPA: cpa-t001 CM: Reporting

#### a. October 29, 2020:

Employee Benefit Expense <sup>1</sup>	36,810	
Parental Leave Benefits Pa	yable 3	36,810

The expense and liability are recognized when the event that obligates the entity occurs. For maternity and parental leave, the application for leave is the event that obligates the corporation. The notification in June is not considered an actual application for leave.

<sup>1</sup> Salary for 12 months	\$54,000
Less: employment insurance	
payments (\$720/week X 52 weeks)	(37,440)
Salary for 6 months at 75%	,
(\$54,000 X 6/12 X 75%)	20,250
Employee Benefit Expense	<del>\$36,810</del>

For each of the 9 weeks from October 29, 2020 to December 31, 2020, Goldwing Corporation will pay Zeinab Jolan a top-up amount and record the payments as follows:

	Parental Leave Benefits Payable <sup>2</sup>	318	318
b.	Parental Leave Benefits Payable <sup>3</sup> Cash	20,708	20,708
	<sup>3</sup> Top up for one year (\$54,000 – \$37,440)		\$16,560
	Less portion used in 2020 (9 weeks X \$318)		(2,862)
	Remaining 9 weeks at 75% of full pay		
	(\$20,250 X 9/26)		7,010
	Benefits paid during 2021		<u>\$20,708</u>

c. Parental Leave Benefits Payable at December 31, 2020 = \$36,810 - (9 weeks X \$318) = \$33,948

Parental Leave Benefits Payable at December 31, 2021 = \$33,948 - \$20,708 = \$13,240

The parental leave benefits payable balance at December 31, 2020 will have both a current and long-term portion. The amount payable within the coming year, \$20,708, will be shown as a current liability, whereas the remaining \$13,240, which will be payable in 2022, will be shown as a long-term liability.

On the December 31, 2021 balance sheet, the remaining amount of \$13,240 will be shown as a current liability.

LO 4 BT: AP Difficulty: M Time: 25 min. AACSB: None CPA: cpa-t001 CM: Reporting

a.

# Justin Corp. Income Statement For the Year Ended December 31, 2020

Sales revenue		\$10,000,000
Cost of goods sold		7,000,000
Gross profit		3,000,000
Administrative and selling expenses	\$1,000,000	
Profit-sharing bonus to employees	245,614	<u>1,245,614</u>
Income before income tax		1,754,386
Income tax (30%)		526,316
Net income		\$ 1,228,070

#### Calculation of bonus and tax:

T = .30 (\$3,000,000 - \$1,000,000 - B)

B = .20 (\$2,000,000 - B - T)

B = .20 [\$2,000,000 - B - .30 (\$2,000,000 - B)]

B = .20 (\$2,000,000 - B - \$600,000 + .30B)

B = .20 (\$1,400,000 - .70B)

B = \$280,000 - .14B

1.14B = \$280,000

Bonus = \$245,614.04

T = .30 (\$2,000,000 - \$245,614.04)

T = .30 (\$1,754,385.96)

Tax = \$526,315.79

- c. The calculation of the bonus would not have changed had Justin followed IFRS.

LO 4,9 BT: AN Difficulty: C Time: 20 min. AACSB: Analytic CPA: cpa-t001 CM: Reporting

a. January 1, 2020

Drilling Platform 5,460,000

Cash 5,460,000

Drilling Platform<sup>1</sup>

419,063

Asset Retirement Obligation

419,063

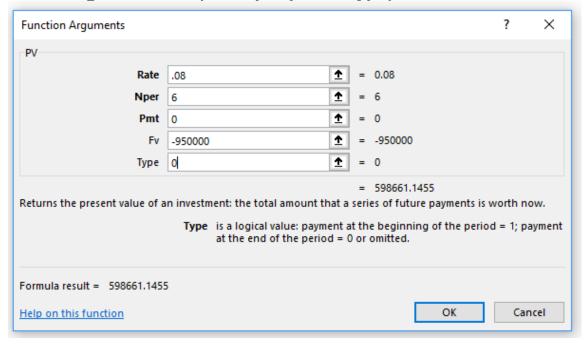
 $^{1}$598,661.50^{2} X 70\% = $419,063$ 

1. Using Table A.2 tables i=8% and n=6): (\$950,000 X .63017) = \$598,661.50<sup>2</sup>

2. Using a financial calculator:

PV	?	Yields \$ 598,661.15
I	8%	
N	6	
PMT	0	
FV	\$ (950,000)	
Туре	0	

3. Using Excel: =PV(rate,nper,pmt,fv,type)



Result: \$598,661.15

b. Decembe Depreciation Expense <sup>3</sup> Accumulated Depreciation – Drilling Platform <sup>3</sup> (\$5,460,000 + \$419,063) ÷ 6 To record depreciation expense	979,844	979,844
Interest Expense <sup>4</sup> Asset Retirement Obligation <sup>4</sup> \$419,063 X 8% To record interest expense	33,525	33,525
Inventory Asset Retirement Obligation To record production of oil invent		32,328
c. Decembe Depreciation Expense <sup>5</sup> Accumulated Depreciation – Drilling Platform <sup>5</sup> (\$5,460,000 + \$419,063) ÷ 6 To record depreciation expense	979,844	979,844
Interest Expense <sup>6</sup> Asset Retirement Obligation <sup>6</sup> (\$419,063 + \$33,525 + \$32,328) X To record interest expense		38,793
Inventory Asset Retirement Obligation To record production of oil invent		34,914

d. Asset Retirement Oblig Gain on Settlem Cash		950,000	28,000 922,000
e. Drilling Platform Cash	January 1, 2020	5,460,000	5,460,000
Drilling Platform Asset Retirement Same amount as in (a)	Obligation	419,063	419,063
Depreciation Expense <sup>7</sup> Accumulated Dep Drilling Platforn <sup>7</sup> (\$5,460,000 + \$419,063 To record depreciation	า ) ÷ 6	979,844	979,844
Accretion Expense <sup>8</sup> Asset Retirement <sup>8</sup> \$419,063 X 8% To record accretion exp		33,525	33,525
Drilling Platform Asset Retirement To adjust asset retirem	_	32,328	32,328

## e. (continued)

December 31, 2021		
Depreciation Expense <sup>9</sup>	986,310	
Accumulated Depreciation –		
Drilling Platform		986,310
$^{9}(\$5,460,000 + \$419,063) \div 6 + \$32,328 \div 5$		
To record depreciation expense		
Accretion Expense <sup>10</sup>	38,793	
Asset Retirement Obligation	•	38,793
<sup>10</sup> (\$419,063 + \$33,525 + \$32,328) X 8%		·
To record accretion expense		
Drilling Platform	34,914	
Asset Retirement Obligation	•	34,914
To adjust asset retirement obligation		•
December 31, 2025		
Asset Retirement Obligation	950,000	
Gain on Settlement of ARO		28,000
Cash		922,000

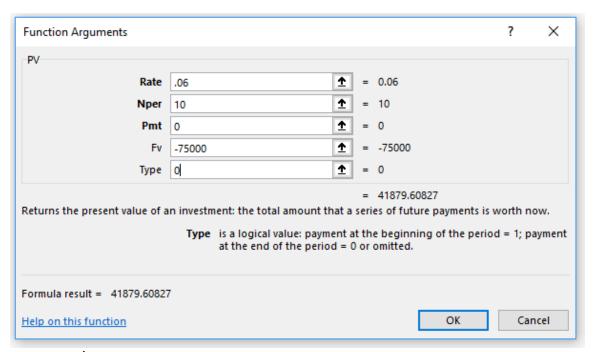
LO 5,9 BT: AP Difficulty: M Time: 45 min. AACSB: None CPA: cpa-t001 CM: Reporting

- a. Present value of the asset retirement obligation
- 1. Using Table A.2 i=6% and n=10):=  $$75,000 \times .55839 = $41,879$

2. Using a financial calculator:

	<b>-</b>	
PV	?	Yields \$ 41,879.61
	6%	
N	10	
PMT	0	
FV	\$ (75,000)	
Туре	0	

3. Using Excel: =PV(rate,nper,pmt,fv,type)



Result: \$41,879.61

a. (continued)

July 2, 2020

Oil Tanker Depot 600,000

Cash 600,000

To record purchase of depot

Oil Tanker Depot 41,879

Asset Retirement Obligation 41,879

To record asset retirement obligation

b. December 31, 2020

Depreciation Expense<sup>1</sup> 32,094

**Accumulated Depreciation –** 

Oil Tanker Depot 32,094

<sup>1</sup>(\$600,000 + \$41,879) ÷ 10 X 6/12

To record depreciation expense

Accretion Expense<sup>2</sup> 1,256

Asset Retirement Obligation 1,256

<sup>2</sup>(\$41,879 X 6% X 6/12)

To record accretion expense

c. <u>Balance Sheet:</u>

**Property, Plant, and Equipment:** 

Oil Tanker Depot \$641,879

Less: Accumulated Depreciation 32,094 \$609,785

**Long-term Liabilities:** 

Asset Retirement Obligation 43,135

(\$41,879 + \$1,256)

**Income Statement:** 

**Operating Expenses** 

Depreciation Expense 32,094 Accretion Expense 1,256

d.

Year	Beg. Carrying Amount	Accretion Expense (6%)	Ending Carrying Amount
June			
30, 2021	41,879.00	2,512.74	44,391.74
2022	44,391.74	2,663.50	47,055.24
2023	47,055.24	2,823.31	49,878.55
2024	49,878.55	2,992.71	52,871.26
2025	52,871.26	3,172.28	56,043.54
2026	56,043.54	3,362.61	59,406.15
2027	59,406.15	3,564.37	62,970.52
2028	62,970.52	3,778.23	66,748.75
2029	66,748.75	4,004.93	70,753.68
2030	70,753.68	4,245.22	74,998.90

e.	June 30, 2030		
<b>Asset Retirement Oblig</b>	gation	75,000	
Loss on Settlement of	ARO	5,000	
Cash			80,000

f. The accretion expense is a non-cash expense. It would be omitted from cash from operations in the statement of cash flows prepared using the direct method. It would be added back to net income in the statement of cash flows prepared using the indirect method.

- g. If the company reports under IFRS, the main differences in accounting for the asset retirement costs and obligation are as follows:
  - 1. In addition to the legal obligations recognized in part a, if there are any constructive obligations related to retiring the oil tanker depot, the related costs would be included in the asset retirement obligation (ARO). Under ASPE, only the costs associated with legal obligations are included in the ARO.
  - 2. The costs included in the capital asset would only be those retirement obligations related to the asset, not those retirement obligations related to the subsequent production of goods or services. Under IFRS, retirement costs related to the subsequent production of goods or services are included as inventory or product costs as the depot is used and the retirement costs increase due to production. Under ASPE, the costs included in the capital asset are the retirement obligations resulting from both the acquisition of the asset and its subsequent use in producing inventory.
  - 3. The interest adjustment to the liability account recorded in part b. would be recognized as a borrowing cost in the interest expense account. Under ASPE, the interest adjustment is recognized as an operating expense in the accretion expense account.

As an example, assuming that Crude Oil follows IFRS and that the ARO of \$75,000 at the end of the depot's useful life relates 50% to acquisition of the depot and 50% to the subsequent production:

- The July 2, 2020 entry to acquire the oil tanker depot would be the same as under ASPE.
- Instead of capitalizing the full \$41,879 in the Oil Tanker Depot account, only  $\frac{1}{2}$  X \$41,879 or \$20,940 would be capitalized at July 2, 2020.

#### g. (continued)

- The depreciation expense for the six months ended December 31, 2020 would be  $(\$600,000 + \$20,940) \div 10 \times 6/12 = \$31,047$
- Interest expense (which would be accretion expense under ASPE as discussed above) for the 6 months ended December 31, 2020 would be lower than under ASPE. It would be \$20,940 X 6% X 6/12 = \$628.
- An entry would have to be made to recognize the increased ARO due to the production activities for the 6 months ended December 31, 2020, with the costs charged to Inventory. This would be measured at the present value of the incremental costs caused by this production. If \$37,500 of the remediation obligation (ARO) was caused by the acquisition of the asset, then the other \$37,500 of the ARO, or \$1,875 every six months, would be caused by production. At the end of December 2020, \$1,078 is the present value of the incremental cost caused by production (PV \$1,875 using i=6% and n=9.5 periods which gives a PV factor of .57490). On June 30, 2021, an additional \$1,110 would be recognized as production costs and an increase in the ARO (PV \$1,875 using i=6% and n=9 periods which gives a PV factor of .59190). At June 30, 2021, additional interest expense would be recognized as well because \$1,078 has been included in the ARO since December 31, 2020. However, only \$1,078 is charged to Inventory and credited to the Asset Retirement Obligation at December 31, 2020.
- At June 30, 2030, the ARO will have accumulated to \$75,000, the same as under ASPE. Therefore, the same entry would be made to recognize the \$80,000 expenditure for remediation and the \$5,000 loss.

Note to instructor: This may be more detail than you would like to get into with your students, but is provided here as one way to calculate reasonable numbers for the entries. The following table sets out a "proof" that the ARO related to production activity and interest for the first year's production will accumulate to 1/10 of the estimated retirement costs at the end of 10 years or \$3,750.

# EXERCISE 13.16 (CONTINUED) g. (continued)

For each period, the ARO relating to the current production is recorded at its present value at the end of the period of production, added to the same liability account for the ARO recognized for the asset acquisition, and then accreted until the obligation is eventually retired.

There is no amount in the ARO account related to inventory production until December 31, 2020, so no accretion is needed in that first period.

	Present value of additional costs resulting from production in first year	Accretion at 6% per year	Balance of ARO related to production activity for first year
Jul.1/20	0	0	0
Dec.31/20	1,078	0	1,078
Jul.1/21	1,110	32	2,220
Jul.1/22	0	133	2,353
Jul.1/23	0	141	2,494
Jul.1/24	0	150	2,644
Jul.1/25	0	159	2,803
Jul.1/26	0	168	2,971
Jul.1/27	0	178	3,149
Jul.1/28	0	189	3,338
Jul.1/29	0	200	3,538
Jul.1/30	0	212	3,750

LO 5,9 BT: AP Difficulty: M Time: 50 min. AACSB: None CPA: cpa-t001 CM: Reporting

a. May 1, 2020

No entry – neither party has performed on May 1, 2020.

b.	May 15, 2020		
	e	3,200	3,200
c.	May 31, 2020		
Unearned Revenue Sales Revenue To record sales revenue		3,200	3,200
Cost of Goods Sold Inventory To record cost of goods		2,150	2,150

LO 6 BT: AP Difficulty: S Time: 15 min. AACSB: None CPA: cpa-t001 CM: Reporting

Jan. 5	Cash  Sales Revenue  HST Payable (\$15,800 × 13%).  To record cash sales plus HST	-	15,800 2,054
12	Unearned Revenue	7,000	805 6,195
14	HST Payable  HST Receivable  Cash  Remitted HST payable	11,390	4,260 7,130
15	CPP Contributions Payable El Premiums Payable Employee Income Tax Deductions Payable Cash Remitted payroll deduction	2,152 1,019 4,563	7,734
20	Equipment <sup>2</sup>	5,600 728 on account	6,328
31	Salaries and Wages Expense  CPP Contributions Payable  El Premiums Payable  Employee Income Tax  Deductions Payable  Cash  To record payment of monthly pay		1,183 464 4,563 19,140

Jan. 31 Employee Benefit Expense....... 1,833

CPP Contributions Payable . 1,183

El Premiums Payable <sup>3</sup> ........ 650

To record employer benefits expense.

<sup>3</sup>(\$464 × 1.4)

LO 6 BT: AP Difficulty: M Time: 15 min. AACSB: None CPA: cpa-t001 CM: Reporting

a.	Cash (150 X \$4,000)  Sales Revenue  To record cash sales	600,000	600,000
	Warranty Expense  Materials, Cash, Payables  To record warranty expense	17,000	17,000
	Warranty Expense (\$45,000¹ – \$17,000)  Warranty Liability ¹(150 X \$300)  To accrue warranty expense	28,000	28,000
b.	Cash Sales Revenue To record cash sales	600,000	600,000
	Warranty Expense  Materials, Cash, Payables  To record warranty expense	17,000	17,000

- c. The cash basis of accounting for warranty costs is generally not acceptable under GAAP. However, some companies may use it when the costs are very immaterial or when the warranty period is quite short. It may also be used when the amount of the liability cannot be reasonably estimated or if future costs are not likely to be incurred.
- d. The recording of assurance-type warranties is the same under IFRS and ASPE. However, under ASPE it is based on the principle that when revenue covers a variety of deliverables (bundled sales) it should be unbundled and the revenue allocated to the various goods or services that are required to be performed.

LO 6,9 BT: AP Difficulty: S Time: 15 min. AACSB: None CPA: cpa-t001 CM: Reporting

a. **Estimated warranty expense for 2020:** 

> On 2020 sales:  $$1,036,000 \times .09^{1} =$ **\$ 93,240**

<sup>1</sup>(2% of sales first year + 3% of sales second year + 4% of sales third year = 9% of sales)

<u>Sales</u>	<u>2018</u>	<u>2019</u>	<u>2020</u>	<u> 2021</u>	<u> 2022</u>	<u>Total</u>
\$810,000	\$16,200	\$24,300	\$32,400			\$72,900
1,070,000		21,400	32,100	\$42,800		96,300
1,036,000			20,720	31,080	\$41,440	93,240
	<u>\$16,200</u>	<u>\$45,700</u>	\$85,220			\$262,440

#### **Estimated warranty costs:**

On 2018 sales \$ 810,000 X .09	\$ 72,900
On 2019 sales \$1,070,000 X .09	96,300
On 2020 sales \$1,036,000 X .09	93,240
Total estimated costs	262,440
Total warranty expenditures <sup>2</sup>	<u>146,700</u>
Balance of liability, 12/31/20	<u>\$115,740</u>

<sup>&</sup>lt;sup>2</sup>2018—\$16,500; 2019—\$47,200, and 2020—\$83,000.

The liability account has a balance of \$115,740 at 12/31/20 based on the difference between the estimated warranty costs (totalling \$262,440) for the three years' sales and the actual warranty expenditures (totalling \$146,700) during that same period.

The recording of assurance-type warranties is the same b. under IFRS and ASPE. However, under ASPE it is based on the principle that when revenue covers a variety of deliverables (bundled sales) it should be unbundled and the revenue allocated to the various goods or services that are required to be performed.

- c. The difference between actual warranty expenditures and the estimated amount would be treated as a change in accounting estimate and applied to the current and future years. The difference would be used as part of Cool Sound's experience in setting the rate for current and future years' transactions. If the difference is considered material, the additional warranty expenditures would be charged to the income statement in the current year.
- d. When arriving at the estimate of likely costs to be incurred in satisfying warranty claims, Cool Sound could use information to generate predictive analytics regarding matters such as which parts are most likely to fail, and the number and severity of expected claims. Data analytics information about the parts used, customer feedback, repair technician comments, and similar data can be important tools in estimating warranty costs and to highlight quality issues that should be focused upon by management.

LO 6,9 BT: AP Difficulty: M Time: 20 min. AACSB: None CPA: cpa-t001 CM: Reporting

a.	Accounts Receivable Sales Revenue <sup>1</sup> <sup>1</sup> (500 X \$6,000) To record sales on account	3,000,000	3,000,000
	Warranty Expense  Cash  To record payment of warranty expense	30,000 se	30,000
	Warranty Expense <sup>2</sup> Warranty Liability <sup>2</sup> (\$120,000 – \$30,000) To accrue warranty expense	90,000	90,000
b.	Accounts Receivable  Sales Revenue  Unearned Revenue  To record sales on account	3,000,000	2,840,000 160,000
	Warranty Expense  Cash  To record payment of warranty expense	30,000 se	30,000
	Unearned Revenue  Warranty Revenue <sup>3</sup> <sup>3</sup> [\$160,000 X (\$30,000/\$120,000)]  To remeasure unearned revenue	40,000	40,000

## **EXERCISE 13.21 (CONTINUED)**

C.

Sales Revenue	\$3,000,000	\$2,840,000
Warranty Revenue	0	40,000
Warranty Expense	(120,000)	(30,000)
Net Income	\$2,880,000	\$2,850,000

Treating the warranty as an integral part of the sale under the assurance-type (expense-based) approach for warranties will trigger a larger expense. This is because the full cost of servicing the product over the course of the warranty period must be estimated and disclosed in the period of sale. The warranty expense under a service-type (revenue-based) approach for warranties consists of only expenses incurred in the current period.

The presentation of sales revenue will also differ under the two approaches. Under the assurance-type warranty, the sales proceeds from selling the product generate only one revenue source. Under the service-type warranty approach, the sale of the product generates two different revenue streams (the sale of the product and the sale of the warranty contract as service revenue) as well as two gross profit sources (sales revenue less cost of goods sold and warranty revenue net of warranty expense).

The service-type warranty approach generates a lower income in the current year because a portion of the profit is deferred to future periods, when it is earned as the service is provided.

d. The recording of assurance-type and service-type warranties is the same under IFRS and ASPE. However, under ASPE, it is based on the principle that when revenue covers a variety of deliverables (bundled sales) it should be unbundled and the revenue allocated to the various goods or services that are required to be performed.

## **EXERCISE 13.21 (CONTINUED)**

e. If the warranty costs are considered to be immaterial, the cash basis method could be used and warranty costs recognized in the year they are incurred. However, if the warranty costs are considered material to the company's financial statements, the company may have to defer recognizing the revenue from the sale of the product until all costs can be measured and matched against the related revenues.

LO 6,9 BT: AP Difficulty: M Time: 25 min. AACSB: None CPA: cpa-t001 CM: Reporting

## a. Assurance-type (expense approach):

Accounts Receivable...... 3,000,000

Sales Revenue<sup>1</sup>...... 3,000,000

<sup>1</sup>(1,000 X \$3,000)

To record sales on account

Warranty Expense ...... 105,000

Cash...... 105,000

To record payment of warranty expense

Warranty Expense<sup>2</sup>...... 95,000

Warranty Liability ...... 95,000

<sup>2</sup>[(1,000 X \$200) - \$105,000]

To accrue warranty expense

December 31, 2020 financial statement amounts reported:

**Balance Sheet** 

Warranty liability \$95,000

**Income Statement** 

Sales revenue \$3,000,000 Warranty expense 200,000

## **EXERCISE 13.22 (CONTINUED)**

## a. (continued)

## Service-type (revenue approach):

Accounts Receivable	3,000,000	2,650,000 350,000
Warranty Expense  Cash  To record warranty expense	105,000	105,000
Unearned Revenue  Warranty Revenue <sup>1</sup> <sup>1</sup> [\$350,000 X (\$105,000/\$200,000)]  To remeasure unearned revenue	183,750	183,750

# December 31, 2020 financial statement amounts reported:

**Balance Sheet** 

Unearned revenue \$166,250

**Income Statement** 

Sales revenue \$2,650,000
Warranty revenue 183,750
Warranty expense 105,000

b. The recording of assurance-type and service-type warranties is the same under IFRS and ASPE. However, under ASPE it is based on the principle that when revenue covers a variety of deliverables (bundled sales) it should be unbundled and the revenue allocated to the various goods or services that are required to be performed.

## **EXERCISE 13.22 (CONTINUED)**

c. When the assurance-type approach is used to account for warranty costs, sales revenue will be higher because it is all considered to be earned upon the sale of the product. As well, the expense on the income statement will represent the total estimated costs of servicing the warranties (i.e., the actual costs of servicing the warranty in the period, plus a year-end adjustment for expected future costs.) Therefore, the total gross profit on the warranty work is recognized in the period the equipment is sold.

When the service-type approach is used, sales revenue will be lower because the total selling price is allocated between the sale of the product and the sale of the warranty service. There will be an unearned revenue liability account for the portion of the warranty that has not been taken into revenue at year end. Warranty expense will be equal to the actual costs of servicing the warranty during the year. In summary, the profit on the warranty work is recognized later under the revenue approach—in the period in which the warranty work is performed.

In this situation, it makes more sense to choose the servicetype approach. In this way, income is reported as it is earned, and is a better measure of performance. In addition, as the company is considering going public in a few years, and the bifurcation of revenues to multiple deliverables is required by IFRS, the service-type approach would be consistent with what will be required after the company goes public. It would make sense to adopt this accounting policy now so that a retrospective change is not required later.

LO 6,9 BT: AP Difficulty: M Time: 30 min. AACSB: None CPA: cpa-t001 CM: Reporting

a. Because the points provide a material right to a customer that it would not receive without entering into a loyalty program, the points are a separate performance obligation. Bélanger allocates the transaction price to the product and the points on a relative stand-alone selling price basis as follows.

The stand-alone selling price:

**Purchased products:** \$100,000 Estimated points to be redeemed<sup>1</sup> 9,500 **Total fair value** \$109,500

<sup>1</sup>9,500 points X \$1 per point The allocation is as follows.

Products (\$100,000 / \$109,500) X \$100,000 = \$91,324 Bonus points (\$9,500 / \$109,500) X \$100,000 = \$8,676

To record sales of products subject to bonus points: b.

Cash	100,000	
Unearned Revenue		8,676
Sales Revenue		91,324
To record cash sale		
Cost of Goods Sold (1–45%) X 100,000	55,000	55,000
To record cost of goods sold		

Had Bélanger been following ASPE, there would be no C. difference in the accounting of the customer loyalty program transactions.

LO 6,9 BT: AP Difficulty: M Time: 20 min. AACSB: None CPA: cpa-t001 CM: Reporting

a. Inventory of Premiums (8,800 X \$0.90)  Cash  To record cash purchase of premiums	7,920	7,920
Cash (120,000 X \$3.30)  Sales Revenue  To record cash sales	396,000	396,000
Premium Expense <sup>1</sup> Inventory of Premiums <sup>1</sup> [(44,000 ÷ 10) X \$0.90]  To record redemption of coupons	3,960	3,960
Premium Expense <sup>2</sup> Estimated Liability for Premiums <sup>2</sup> [(120,000 X 60%) – 44,000] ÷ 10 X \$0.90  To record premium expense	2,520	2,520

#### b. Balance Sheet:

**Current Assets:** 

Inventory of premiums (\$7,920 – \$3,960) \$3,960

**Current Liabilities:** 

Estimated liability for premiums 2,520

**Income Statement:** 

Sales revenue \$396,000 Less: Premium expense (\$3,960 + \$2,520) (6,480)

c. Moleski followed the expense approach under ASPE. Had Moleski followed IFRS, the revenue approach would have been used.

LO 6,9 BT: AP Difficulty: M Time: 20 min. AACSB: None CPA: cpa-t001 CM: Reporting

1	Liability for stamp redemptions, 12/31/19 Cost of redemptions redeemed in 2020	\$13,000,000 (6,000,000)
	Cost of redemptions to be redeemed in 2021 (\$5,200,000 x 80%) Liability for stamp redemptions, 12/31/20	7,000,000 <u>4,160,000</u> <u>\$11,160,000</u>
2 a.	Face value of total coupons issued Redemption rate Amount to be redeemed Handling charges (\$480,000 X 10%) Total cost	\$800,000 <u>60%</u> 480,000 <u>48,000</u> <u>\$528,000</u>
	Total cost Total payments to retailers Liability for unredeemed coupons	\$528,000 <u>330,000</u> <u>\$198,000</u>
b.	Premium expense	<u>\$528,000</u>

# **EXERCISE 13.25 (CONTINUED)**

3 <mark>a</mark> .		
Boxes	sold	700,000
Sale p	rice per unit related to premium	X \$1.00
•	ned revenue recorded in 2020	\$700,000
Total o	coupons expected to be redeemed (700,000 x 60%)	420,000
	coupons redeemed during 2020	<u>105,000</u>
		315,000
-	ons still to be redeemed, 12/31/20 ÷	•
	coupons expected to be redeemed	420,000
_	nearned revenue to be earned after 2020 <sup>1</sup> ,000 / \$420,000)	<u>75%</u>
•	ned revenue recorded in 2020	\$700,000
	inearned revenue to be earned after 2020	X 75%
	ned revenue (adjusted), 12/31/20	\$525,000
Offical	ned revenue (adjusted), 12/3 1/20	<u>Ψ323,000</u>
b.	Total coupons redeemed in 2020	105,000
-0	Cost per redemption (\$6.25 – \$4.75)	X \$1.50
	Premium expense	\$157,500
	i remium expense	<u>Ψ137,300</u>
C.		
Cash	า 3,150,000	
	Sales Revenue (700,000 X \$3.50)	2,450,000
	Unearned Revenue (700,000 x \$1.00)	700,000
To re	ecord cash sale	
Cash	n (105,000 X \$4.75)	
	nium Expense <sup>2</sup> 157,500	
	Inventory of Premiums (105,000 X \$5.00)	525,000
	Accounts Payable (105,000 X \$1.25)	131,250
	<sup>2</sup> (105,000 X [\$5.00 + \$1.25 - \$4.75])	
To re	ecord redemptions of coupons	
Unea	arned Revenue (\$700,000 - \$525,000) 175,000	
	Sales Revenue	175,000
To a	djust unearned revenue	-

## **EXERCISE 13.25 (CONTINUED)**

## 3 (continued)

d. An unredeemed coupon represents an obligation that arose from a past sale transaction, which may result in a transfer of assets (cash, for the freight, and inventory) upon coupon redemption. The company has little or no discretion to avoid the obligation. Therefore, the unredeemed coupons meet the definition of a liability. Their fair value should be represented as unearned revenue on the balance sheet because a coupon was offered with each box of pie mix purchased, and a portion of the sales revenue related to each box of pie mix sold was related to the promotional coupon that was included with each box. The unredeemed coupons represent unearned revenue to be settled by delivery of goods in the future, upon coupon redemption.

LO 6 BT: AP Difficulty: M Time: 30 min. AACSB: None CPA: cpa-t001 CM: Reporting

a. Balance Sheet:

Current Liabilities: Estimated liability for premiums <sup>1</sup>	\$600	
Income Statement: Premium expense	\$1,500	

<sup>1</sup> Total estimated redemptions of stickers, at co	st
(25,000 X 10% ÷ 10 X \$10) X 60%	\$1,500
Stickers redeemed in current year	
$(25,000 \times 6\% \div 10 \times $10) \times 60\%$	900
Estimated future redemptions, at cost	\$ 600

b. Premium Expense Inventory of Premiums (cost of free product given in exchange when stickers were redeemed)	900	900
Premium Expense  Estimated Liability for Premiums (liability for unredeemed stickers)	600	600

c. Had Timo been following IFRS, the revenue approach would have been used for the premiums instead of the expense approach used under ASPE.

LO 6,9 BT: AP Difficulty: S Time: 15 min. AACSB: None CPA: cpa-t001 CM: Reporting

a.

#### 1. Coupon

Estimated promotion expense to be reported on income statement:

Remaining estimated redemptions of coupons (50 coupons to be used in future

X 10% discount X \$75 average sale)	\$375
Coupons already used	<u>250</u>
Total promotion expense	<u>\$625</u>

#### **Balance sheet disclosure:**

Unredeemed coupons liability \$375

#### 2. Sick time

As it is possible that these amounts will be paid in the future, and there is little likelihood that the employees will resign, the full amount should be accrued.

#### **Balance Sheet:**

Sick pay wages payable:

(2 employees X \$200/day X 4 days X 50%) \$800

#### **Income Statement:**

Increase to salaries and wages expense on the income statement:

- For the sick days bonus outstanding related to the liability:

(2 employees X \$200/day X 4 days X 50%) \$800

## **EXERCISE 13.27 (CONTINUED)**

b. The customer loyalty program offers future discounts of \$10 for accumulating sales of \$250. Under ASPE, these types of programs may be evaluated as a revenue arrangement with multiple deliverables. The fair value of the award credits would be recognized as unearned revenue, a liability, with each sale. When customers redeem their award credits, the amount would be recognized as revenue.

However, not all of the awards will be redeemed, as customers may lose their card, move away, or forget to redeem their award once it is earned. Once the company has some experience in order to estimate how many award credits will be redeemed, compared to the total credits awarded to customers, some adjustment can be made to the liability account at year end.

If the program is accounted for as a revenue arrangement with multiple deliverables, a liability must be recorded as each customer earns sales "credits" towards the \$250 total. The fair value of each credit given for each dollar of sales is \$0.04 (\$10/\$250). Therefore, each sale to a customer who is a member of the customer loyalty program must be split, with 4% of the sale being recorded as unearned revenue, and the balance as a sale in the period of the transaction. When customers accumulate \$250 in credits, and come in to receive their \$10 discounts, this amount will be recorded as a decrease in unearned revenue and an increase in sales.

LO 6 BT: AP Difficulty: M Time: 20 min. AACSB: None CPA: cpa-t001 CM: Reporting

a. July 1, 2020	
Accounts Receivable  Refund Liability (\$3,000,000 X 12%)  Sales Revenue	3,000,000 360,000 2,640,000
Estimated Inventory Returns <sup>1</sup> Cost of Goods Sold	204,000 1,496,000 1,700,000
b. October 3, 2020	
Refund Liability	2
Cost of Goods Sold <sup>1</sup>	11,333 192,667 204,000 \$192,667
Cash  Accounts Receivable  Collection on account	2,660,000 2,660,000

LO 6 BT: AP Difficulty: S Time: 15 min. AACSB: None CPA: cpa-t001 CM: Reporting

- 1. The CPA Canada Handbook for Private Enterprises section 3290 requires that, when some amount within the range appears at the time to be a better estimate than any other amount within the range, that amount be accrued. When no amount within the range is a better estimate than any other amount, the dollar amount at the low end of the range is accrued and the dollar amount of the high end of the range is disclosed. Since the information indicates that it is likely that a liability has been incurred at December 31, 2020, and a range of possible amounts can be reasonably determined, the criteria for recording a liability are met. In this case, therefore, Sugarpost Inc. would report a liability of \$900,000 at December 31, 2020.
- 2. Su Li Corp. would not be required to make any entry. The wage increase is for the coming two years and does not relate to the current or prior years.
- 3.a. The loss should be accrued since both criteria (it is likely that a loss is incurred and the amount of the loss can be reasonably determined) for recording the contingency are met. Given that the loss is covered by insurance, except for the \$500,000 deductible, only the \$500,000 should be accrued.
  - b. Under IFRS requirements, the recognition criterion used to determine the chance of occurrence of a confirming future event is "probable," which is interpreted to mean "more likely than not." This is a somewhat lower hurdle than the "likely" required under ASPE. If the amount cannot be measured reliably, no liability is recognized under IFRS either; however, the standard indicates that it is only in very rare circumstances that this would be the case. If recognized, IAS 37 requires the best estimate and an "expected value" method to be used to measure the liability. As in part a. above, this would be the \$500,000 deductible.

## **EXERCISE 13.29 (CONTINUED)**

4. This is a gain contingency because the amount to be received will be in excess of the carrying amount of the plant. Under ASPE, gain contingencies are not recorded and are disclosed in the notes only when the probabilities are high that a gain contingency will become a reality.

LO 7,9 BT: C Difficulty: M Time: 30 min. AACSB: None CPA: cpa-t001 CM: Reporting

a. Current Ratio = 
$$\frac{\text{Current Assets}}{\text{Current Liabilities}} = \frac{\$210,000}{\$70,000} = 3.00$$

Current ratio measures the short-term ability of the company to meet its currently maturing obligations with current assets. In this case, current assets include cash, net accounts receivable, and inventory.

Acid-test ratio also measures the short-term ability of the company to meet its current maturing obligations. However, it eliminates assets that might be slow moving, such as inventory and prepaid expenses. In this case there are no marketable securities, so only cash and accounts receivable are included as current assets.

c. Debt to total assets = 
$$\frac{\text{Total Liabilities}}{\text{Total Assets}} = \frac{\$210,000}{\$430,000}$$

$$= \frac{48.84\%}{\$430,000}$$

This ratio provides the creditors with some idea of the corporation's ability to withstand losses without impairing the interest of creditors.

d. Rate of return on assets = 
$$\frac{\text{Net Income}}{\text{Average Total Assets}}$$
$$= \frac{\$27,000}{\$430,000} = 6.28\%$$

This ratio measures the return the company is earning on its average total assets and provides one indication related to the profitability of the enterprise.

## **EXERCISE 13.30 (CONTINUED)**

This ratio measures the time it takes a company to pay its trade accounts payable and provides one indication related to the liquidity of the enterprise if the number of days exceeds the normal credit period for the industry, or if the ratio reveals an increasing trend.

LO 8 BT: AN Difficulty: S Time: 20 min. AACSB: Analytic CPA: cpa-t001 cpa-t005 CM: Reporting and Finance

a.

1. Current ratio = 
$$\frac{\$773,000}{\$220,000 + \$20,000} = 3.22$$

2. Acid-test ratio = 
$$\frac{\$52,000 + \$198,000 + \$80,000}{\$220,000 + \$20,000} = 1.38$$

3. Accounts receivable turnover =

$$$1,640,000 \div \frac{$80,000 + $198,000}{2} = 11.8 \text{ times}$$

(or approximately every 31 days) (365 ÷ 11.8)

4. Inventory turnover =

$$$800,000 \div \frac{$360,000 + $440,000}{2} = 2 \text{ times}$$

(or approximately every 183 days) (365 ÷ 2)

5. Days payables outstanding =

$$\frac{\$145,000 + \$220,000}{2} \div \frac{\$800,000}{365} = 83 \text{ days}$$

6. Rate of return on assets =

$$$360,000 \div \frac{$1,400,000 + $1,630,000}{2} = 23.76\%$$

7. Profit margin on sales =

$$360,000 \div 1,640,000 = 21.95\%$$

## **EXERCISE 13.31 (CONTINUED)**

- b. Financial ratios should be evaluated in terms of industry peculiarities and prevailing business conditions. Although industry and general business conditions are unknown in this case, the company appears to have a relatively strong current position. The main concern from a short-term perspective is the apparently low inventory turnover and the high days payables outstanding. The two ratios may be linked where extended credit terms are provided by suppliers if the inventory is slow-moving. The rate of return on assets and profit margin on sales are extremely good and indicate that the company is employing its assets advantageously.
- Unearned revenue is a liability that arises from current sales C. but for which some services or products are owed to customers in the future. At the time of sale, customers pay not only for the delivered product, but they also pay for future products or services. In this case, the company recognizes revenue from the current product and part of the sale proceeds is recorded as a liability (unearned revenue) for the value of future products or services that are "owed" to customers. An increase in the unearned revenue liability, rather than raising a red flag, often provides a positive signal about sales and profitability. When the sales are growing, the unearned revenue account should grow. Thus, an increase in a liability may be good news about company performance. In contrast, when unearned revenue declines, the company owes less future amounts but this also means that sales of new products may have slowed.

LO 8 BT: AN Difficulty: S Time: 25 min. AACSB: Analytic CPA: cpa-t001 cpa-t005 CM: Reporting and Finance

a. 1. 
$$$318,000 \div $87,000 = 3.66$$

2. 
$$\$820,000 \div \frac{\$200,000 + \$170,000}{2} = 4.43 \text{ times} = 82 \text{ days}$$

3. 
$$$1,400,000 \div $95,000 = 14.74 \text{ times}$$

4. 
$$365 \div 14.74 \text{ times} = 25 \text{ days}$$

5. 
$$\$32,000 \div \$820,000 \times 365 = 14 \text{ days}$$

6. 
$$$285,000 \div 52,000 = $5.48$$

7. 
$$$285,000 \div $1,400,000 = 20.4\%$$

8. 
$$$285,000 \div $588,000 = 48.5\%$$

- b. 1. No effect on current ratio.
  - 2. Weaken current ratio by increasing current assets and current liabilities by the same amount.
  - 3. Improve current ratio by reducing current assets and current liabilities by the same amount.
  - 4. No effect on current ratio.
  - 5. Weaken current ratio by increasing current liabilities with no change to current assets.
  - 6. No effect on current ratio.
  - 7. No effect on current ratio.

LO 8 BT: AN Difficulty: M Time: 25 min. AACSB: Analytic CPA: cpa-t001 cpa-t005 CM: Reporting and Finance

# TIME AND PURPOSE OF PROBLEMS

#### Problem 13.1

<u>Purpose</u>—to present the student with an opportunity to prepare journal entries for a variety of situations related to liabilities. The situations presented include purchases on account and payments on account, borrowing funds by giving a zero-interest-bearing note, sales tax, deposits, and corporate income tax. The student is also required to prepare year-end adjusting entries and to calculate sales tax two ways. A comparison of any difference between the accounting treatment under IFRS and ASPE is included.

#### Problem 13.2

<u>Purpose</u>—to present the student with an instalment note with two terms of repayment (fixed principal, fixed amount of repayment) with a current and long-term portion. The student must prepare the amortization schedule for each note and the related journal entries. The balance sheet presentation is also required to emphasize the current amounts related to the note for two consecutive year ends. The comparison of interest costs for the two sets of notes and lender preferences are also discussed.

#### Problem 13.3

<u>Purpose</u>—to provide the student with experience in calculating the amounts of various liabilities and determining the portion relating to current liabilities. The student must calculate the interest payable on bonds and notes payable, warranty liability, employee withholding amounts payable, GST payable, and deal with debit balances in the trade payables and other miscellaneous payables. The student is also required to discuss why certain items were excluded from current liabilities and which items are considered financial liabilities. Journal entries are not required. The student must also discuss debt covenants and income statement presentation of revenue from gift cards. This problem is an excellent overview of the chapter content.

#### Problem 13.4

<u>Purpose</u>—to present the student a comprehensive problem in determining various liabilities and present findings in writing. Issues addressed relate to asset retirement obligation, warranties, and HST.

#### Problem 13.5

<u>Purpose</u>—to present the student with an opportunity to prepare journal entries for four weekly payrolls. The student must calculate income tax to be withheld, CPP premiums, and employment insurance. The student must record two pay periods where employees are on vacation. In addition, the student needs to comment on the adequacy of the disclosure of grouped liabilities on the balance sheet and grouped salary-related expenses on the income statement, taking the perspective of a banker.

#### Problem 13.6

<u>Purpose</u>—to provide the student with the opportunity to prepare journal entries for a monthly payroll. The student must calculate income tax to be withheld, CPP contributions, and Employment Insurance. The student must also calculate the total payroll tax expense for the company for the month. Analysis of the amount of payroll tax expense compared to salaries and wages expense is required. Student must comment on whether payroll taxes expense is a constant for all months of the calendar year. Finally, a proposal to convert salaried employees to contractors is discussed, along with the point of view of a potential investor for the proposal.

#### Problem 13.7

<u>Purpose</u>—to provide the student with experience in calculating bonuses under a variety of compensation plans. The student must calculate a bonus before deduction of bonus and income tax, after deduction of bonus but before deduction of income tax, and before deduction of bonus but after deduction of income tax. The student must also arrive at the classification of any balances owing, and deal with the accrual of bonus expenses when quarterly financial statements are issued by the business. A proposal for the timing of payments of the bonus is made by the recipient and the student must comment on the ethical and legal aspects of the proposal, taking the perspective of the CRA.

#### Problem 13.8

<u>Purpose</u>—to provide the student with a comprehensive problem dealing with contingent losses. The student is required to prepare journal entries for each of four independent situations. For each situation the student must also discuss the appropriate disclosure in the financial statements. The situations presented include a lawsuit, an environmental assessment, an expropriation, and a self-insurance situation. This problem challenges the student not only to apply the guidelines set forth in *CPA Canada Handbook-Accounting*, Part II, Section 3290, but also to develop reasoning as to how the guidelines relate to each situation. The student is also required to discuss ethical issues inherent in contingent liabilities. Finally, the student must take the perspective of a potential investor and discuss the consequences of investing in a politically volatile location. A good problem to analyze the effects of Section 3290 on a variety of situations.

#### Problem 13.9

<u>Purpose</u>—to provide a problem in determining various liabilities, including advance payments, self insurance, litigation, commitments, guarantees, and loss contingencies. The student must also discuss any required disclosures. Finally, the student must look at the inherent risk of self-insurance from the perspective of a potential investor.

#### **Problem 13.10**

<u>Purpose</u>—to provide the student with an opportunity to prepare journal entries and balance sheet presentations for warranty costs under the cash basis and the assurance-type approach. Entries in the sales year and one subsequent year are required. The student must deal with recording differences between the amount accrued and the amount paid. The problem highlights the differences between the two methods in the accounts and on the balance sheet.

#### **Problem 13.11**

<u>Purpose</u>—to provide the student with a problem covering the assurance-type and service-type approaches for warranties. The student is required to prepare journal entries in the year of sale and in subsequent years as warranty costs are incurred. Also required are balance sheet presentations for the year of sale and two subsequent years. Finally, the student takes the perspective of a potential investor dealing with the risk of product recalls.

#### **Problem 13.12**

<u>Purpose</u>—to present the student with a comprehensive problem in determining the amounts of various liabilities. The student must calculate (for independent situations) the warranty liability, and an estimated liability for premium claims outstanding. Journal entries are not required. A comparison of the IFRS and ASPE accounting treatment is also required. A discussion of the financial implications of a change in policy concerning unlimited returns is included. This problem should challenge the better students.

#### **Problem 13.13**

<u>Purpose</u>—to provide the student with a basic problem in accounting for premium offers. The student is required to prepare journal entries relating to sales, the purchase of the premium inventory, and the redemption of coupons. The student must also prepare the year-end adjusting entry reflecting the estimated liability for premium claims outstanding. The student is required to prepare the entries under two different approaches; the premium redemptions are recorded as premium expense or as a decrease of the estimated liability for premiums. Statement presentation is also required.

#### **Problem 13.14**

<u>Purpose</u>—to present the student with a problem related to accounting for premium offers. The problem is more complicated in that coupons redeemed are accompanied by cash payments, and in addition to the cost of the premium item, postage costs are also incurred. The student is required to prepare journal entries for various transactions including sales, purchase of the premium inventory, and redemption of coupons for two years. The second year's entries are more complicated due to the existence of the liability for claims outstanding. Finally, the student is required to indicate the amounts related to the premium offer that would be included in the financial statements for each of two years and determine if the liability is financial. A comparison of the IFRS and ASPE accounting treatment is also required. This very realistic problem challenges the student's ability to account for all transactions related to premium offers.

#### **Problem 13.15**

<u>Purpose</u>—the student must calculate warranty expense, warranty liability, premium expense, inventory of premiums, and estimated liability for premiums. The student is also required to discuss how the accounting would be affected if the warranty were treated under the service-type warranty approach.

#### **Problem 13.16**

<u>Purpose</u>—to provide the student with experience in guarantees of indebtedness and contingencies. The student is required to provide journal entries related to guarantees and loss contingencies and to identify related disclosures. The situation is complicated by receivables from the guaranteed customer and revenue recognition issues related to the guarantee fee. A challenging problem.

#### **Problem 13.17**

<u>Purpose</u>—to present the student with the problem of determining the proper amount of and disclosure for two contingent losses due to lawsuits. The student is required to prepare journal entries and notes. The student is also required to discuss any liability incurred by the company due to the risk of loss from lack of insurance coverage. The student is required to take the position of the manager and describe how the assessment of the likelihood of the outcome of each case is arrived at and the measurement of the amount of the probable judgement.

# **SOLUTIONS TO PROBLEMS**

## **PROBLEM 13.1**

		46,000 2,300	48,300
Feb Accounts PayableCash		48,300	48,300
Vehicles (\$50,000 X 1.08) GST Receivable (\$50,000 X .05) Cash		54,000 2,500	11,500
Notes Payable  Cash  Notes Payable	Лау 1 	83,000	45,000 83,000
Julian Ju		19,000	19,000
Au Dividends (or Retained Earnings Dividends Payable	•	13,000	13,000
Sept Dividends Payable Cash		13,000	13,000
CashRefund Liability	ember 5	750	750

# **PROBLEM 13.1 (CONTINUED)**

a. (continued)		
December 10 Furniture and Fixtures (\$8,000 X 1.08)	8,640 400	9,040
December 31  Cash	89,270	79,000 6,320 3,950
December 31  Rent Expense <sup>1</sup>	4,870	4,870
December 31  Land Improvements  Asset Retirement Obligation  To record asset retirement obligation	46,000	46,000
December 31 Income Tax Expense Cash To record payment of income tax expense	19,000	19,000
December 31 Income Tax Expense <sup>2</sup> Income Tax Payable	3,000	3,000

## **PROBLEM 13.1 (CONTINUED)**

## a. (Continued)

December 31 Interest Expense (\$45,000 X 8% X 9/12) Interest Payable To accrue interest expense	2,700 2,700	)
December 31 Interest Expense (\$9,000 X 8/12) Notes Payable To accrue expense on non–interest-bearing note	6,000 6,000	1
b. Current Liabilities: Accounts Payable Notes Payable Interest Payable Notes Payable Sales Tax Payable GST Payable Income Tax Payable Refund Liability Total Current Liabilities	\$9,040 45,000 2,700 89,000 6,320 0 4,870 3,000 <u>750</u> \$160,680	
<sup>3</sup> Net GST: GST Payable Dec. 31 sales entry	<u>\$3,950</u>	
GST Receivable Feb. 6 inventory purchase.  April 1 Truck purchase  Dec. 10 Furniture purchase  Total GST Receivable	\$2,300 2,500 <u>400</u> \$5,200	
Net GST claim for refund	<u>\$1,250</u>	

There is a legal right to offset the GST Payable against the GST Receivable. The net amount is reported as a current asset of \$1,250 on the SFP.

## PROBLEM 13.1 (CONTINUED)

- c. As a lender of money, the banker is interested in the priority his/her claim has on the company's assets relative to other claims. Close examination of the liability section and the related notes discloses amounts, maturity dates, collateral, subordinations, and restrictions of existing contractual obligations, all of which are important to potential and existing creditors. The assets and earning power are likewise important to a banker considering a loan.
- d. Current liabilities are obligations whose liquidation is reasonably expected to require the use of existing resources properly classified as current assets, or the creation of other current liabilities.
- A liability is an obligation that arises from past transactions or events, which may result in a transfer of assets or provision of services.

Under IFRS, for a liability to exist, the following criteria must all be satisfied:

- 1. the entity has an obligation (that is, a duty or responsibility to others that it has no practical ability to avoid).
- 2. the liability has the potential to require the transfer of an economic resource or exchange economic resources with another party on unfavourable terms.
- 3. the obligation is a present obligation that exists as a result of past events.

Under ASPE, the thee essential characteristics of liabilities are:

- 1. They embody a duty or responsibility to others.
- 2. The entity has little or no discretion to avoid the duty.
- 3. The transaction or event that obliges the entity has already occurred.

The potential transfer of an economic resource does not have to be certain, or even likely, under IFRS. Under IFRS, a present obligation can exist even if it cannot be enforced until some date in the future.

LO 2,3,5,9 BT: AP Difficulty: S Time: 50 min. AACSB: None CPA: cpa-t001 CM: Reporting

# PROBLEM 13.2

a.

Principal epayment	Carrying Amount of Note
	\$85,000
\$19,721	65,279
20,707	44,572
21,742	22,830
22,830	0
\$85,000	
	\$19,721 20,707 21,742 22,830

Using a financial calculator:

<u> </u>	mianolal calculatori	
PV	?	Yields \$ 84,999,98
I	5%	
N	4	
PMT	\$ (23,971)	
FV	0	
Type	0	

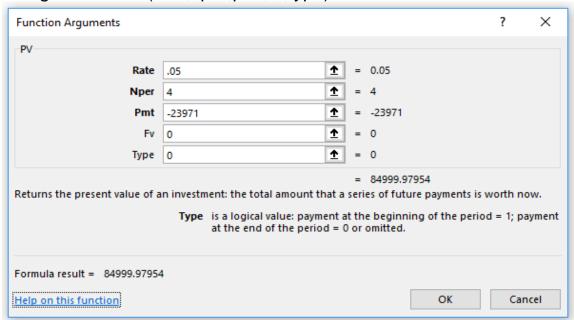
# Using a financial calculator:

PV	\$ 85,000	
I	? %	Yields 5.0 %
N	4	
PMT	\$ (23,971)	
FV	0	
Туре	0	

## **PROBLEM 13.2 (CONTINUED)**

a. (continued)

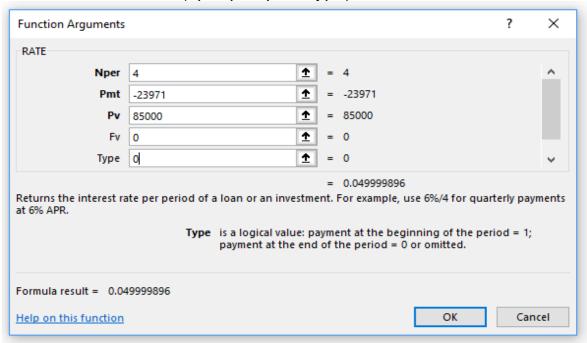
Using Excel: =PV(rate,nper,pmt,fv,type)



Result: \$84,999,98

OR

Excel formula =RATE(nper,pmt,pv,fv,type)



Result: 5%

# **PROBLEM 13.2 (CONTINUED)**

b. Jan. 1 2020	Equipment  Notes Payable	85,000	85,000
2020	Notes i ayabic		03,000
Dec. 31 2020	Interest ExpenseInterest Payable	4,250	4,250
Jan. 1 2021	Interest Payable Notes Payable Cash	4,250 19,721	23,971
C.			
	Bian Inc. Statement of Financial Position December 31, 2020	(partial)	
	₋iabilities: est Payable	\$4,250	
	ent portion of long-term note ayable	<u>19,721</u>	\$23,971
Note	m Liabilities Payable :: current portion	85,000 (19,721)	\$65,279
d.			
0	Bian Inc. Statement of Financial Position December 31, 2021	(partial)	
Inter	iabilities: est Payable ent portion of long-term note	\$3,264	
	ayable	20,707	\$23,971
_	m Liabilities	05.070	
	e Payable s: current portion	65,279 (20,707)	\$44,572

## **PROBLEM 13.2 (CONTINUED)**

e.

# Bian Inc. Statement of Financial Position (partial) December 31, 2020

#### **Current Liabilities:**

Interest Payable <sup>1</sup>	\$2,125	
Current portion of long-term note payable	<u>19,721</u>	\$21,846
Long-term Liabilities	05.000	
Note Payable	85,000	
Less: current portion	<u>(19,721)</u>	\$65,279

 $<sup>^{1}</sup>$ \$4,250 X 6/12 = \$2,125

f. The fixed principal payments for each year would have been in the amount of  $$21,250 ($85,000 \div 4)$ .

Date	_Payment_	Interest (5%)	Principal repayment	Carrying Amount of Note
Jan. 1, 2020				\$85,000
Jan. 1, 2021	\$25,500	\$4,250	\$21,250	63,750
Jan. 1, 2022	24,438	3,188	21,250	42,500
Jan. 1, 2023	23,375	2,125	21,250	21,250
Jan. 1, 2024	22,312	1,062	21,250	-
Total	\$95,625	\$10,625	\$85,000	

- g. The higher interest costs are incurred with the fixed payment terms in part a.
- h. As a lender, I would prefer to negotiate a fixed payment for the terms of repayment as I would yield the higher return on the loan.

LO 2,3 BT: AP Difficulty: M Time: 45 min. AACSB: None CPA: cpa-t001 CM: Reporting

## PROBLEM 13.3

$\mathbf{a}$	
a	

_			
(`urrant	LIO	hıl	יסמולוו
Current	Lia	ווט	แแธง.

Accounts payable (\$414,000¹ – \$23,000)	\$ 391,000
Liability to affiliated company	23,000
Notes payable (\$150,000 + \$200,000)	350,000
GST payable (Schedule 6)	11,900
Dividends payable	50,000
Bonus payable (75% X \$25,000)	18,750
Unearned revenue (Schedule 1)	65,750
Accrued liabilities (Schedule 2)	<u>545,749</u>
Total current liabilities	<u>\$1,456,149</u>

<sup>&</sup>lt;sup>1</sup>Note: The debit balances in accounts payable would be classified as current assets.

## Schedule 1:

Unearned revenue, Mar. 1, 2019	\$ 95,000
New gift card purchases	22,500
Gift card redemptions	(37,500)
15% of Mar. 1, 2019 balance recognized as	
revenue (15% X \$95,000)	<u>(14,250)</u>
Unearned revenue, Feb. 29, 2020	<u>\$65,750</u>

## Schedule 2:

Interest payable (Schedule 3)	\$ 122,709
Warranty liability (Schedule 4)	1,240
Salaries and wages payable	220,000
Employee withholdings payable (Schedule 5)	105,300
Union dues payable	21,500
Audit fee accrual	<u>75,000</u>
Total accrued liabilities	<u>\$545,749</u>

# **PROBLEM 13.3 (CONTINUED)**

## a. (continued)

Schedule	e 3:
----------	------

Interest on the bond (\$4,000,000 X 7% X 3/12)	\$ 70,000
Interest on Note due 04/01/20 (\$150,000 X 8% X 11/12)	11,000
Interest on Note due 01/31/21 (\$200,000 X 9% X 1/12)	1,500
Interest on Note due 03/15/21 (\$500,000 X 7% X 11.5/12)	33,542
Interest on Note due 10/30/22 (\$250,000 X 8% X 4/12)	6,667
Total interest payable	<u>\$122,709</u>

## Schedule 4:

Warranty liability 02/28/19	\$5,700
Less warranty claims on 2018-2019 sales	<u>(4,900)</u>
Remaining warranty liability	800
Warranty liability on 2019-2020 sales for following	
12 months (\$154,000 X 1%)	1,540
Less: warranty claims on 2019-2020 sales	<u>(1,100)</u>
Current warranty liability 02/29/20	<u>\$1,240</u>

# Schedule 5:

EI premiums payable (2.4 X \$9,500)	\$ 22,800
CPP contributions payable (2 X \$16,900)	33,800
Employee income tax deductions payable	48,700
Employee withholdings payable	<u>\$105,300</u>

## Schedule 6:

Net GST payable, 01/31/20 (\$60,000 – \$34,000)	\$ 26,000
Less: payment on 15 <sup>th</sup> of Feb./20	(26,000)
GST charged on February sales	39,900
GST Receivable	(28,000)
Net GST payable, 02/29/20	<u>\$11,900</u>

b. All current liabilities listed with the exception of the unearned revenue, the warranty liability, the employee withholdings payable (employee income tax deductions payable, EI premiums payable, and CPP contributions payable), and GST payable are financial liabilities.

A financial liability is any liability that is a contractual obligation to deliver cash or other financial assets to another party, or to exchange financial assets or financial liabilities with another party under conditions that are potentially unfavourable to the entity. A contractual obligation refers to an agreement between two or more parties that has clear economic consequences that the parties have little, if any, discretion to avoid, usually because the agreement is enforceable at law. Contracts, and thus financial instruments, may take a variety of forms and need not be in writing.

Items such as unearned revenue and most warranty obligations are not financial liabilities because the probable outflow of economic benefits associated with them is the delivery of goods and services rather than cash or another financial asset.

GST payable and employee withholdings payable are not considered financial liabilities because they are not contractual in nature. They are created as a result of statutory requirements imposed by governments.

- c. Items excluded from current liabilities:
  - Bonds payable were excluded based on the assumption that the bonds will not be redeemed in the coming period or operating cycle, whichever is longer.
  - 2. Notes payable due 03/15/21 and 10/30/22 were excluded because their due date is beyond the coming period.
  - 3. Warranty liability for costs of 1.5% of 2019-2020 sales (1.5% X \$154,000 = \$2,310) would be shown as a long-term liability. The costs of honouring the warranty would occur beyond the coming period.
  - 4. Bonus payable in March 2021 (\$25,000 X 25% = \$6,250).
- d. Under ASPE, if Hrudka is not in compliance with the bank's debt covenants, the note would be reclassified as a current liability. A breach of the covenants of long-term debt gives the creditor the right to demand short-term repayment of the debt (the liability becomes payable on demand). The note can be classified as long-term only if the creditor waives in writing the covenant (agreement) requirements, or the violation has been cured within the grace period and it is likely Hrudka will not violate the covenant requirements within a year from the balance sheet date.
- e. Revenue from redeemed cards should be shown with other product sales and offset against cost of sales to accurately measure gross profit. Revenue from unredeemed gift cards do not have a related product cost and will distort the gross margin if they are included in product sales revenues. They should be shown as a separate source of revenue. Given the increasing popularity of gift cards, the revenue should be shown as an ongoing source of revenue in the income from operations section of the income statement and not as "other revenues."

f. ASPE does not separately address the issue of non-financial liabilities, and so they are measured in a variety of ways, depending on the liability. Under IFRS, non-financial liabilities are measured initially and at each subsequent reporting date at the best estimate of the amount the entity would rationally pay at the date of the SFP to settle the present obligation. This is usually the present value of the resources needed to fulfill the obligation, measured at the expected value or probability-weighted average of the range of possible outcomes.

When assessing the adequacy of the Warranty Liability account balance at year-end under IFRS, management would scrutinize the historical data available to support the balance needed to satisfy future warranty claims. Using a probability-weighted average of the range of possible outcomes may result in a different required year-end balance in the account.

LO 2,3,4,6,9 BT: AP Difficulty: C Time: 55 min. AACSB: None CPA: cpa-t001 CM: Reporting

	- 110	
a.		<b>A</b>
	Cost of storage tanks	\$110,000
	Asset retirement cost (\$28,000 X .55839)	15 625
	[PV of \$28,000 FV (n=10, i=6%)] Balance in asset account, Feb. 28, 2020	15,635 \$125,635
	balance in asset account, Feb. 20, 2020	<u>\$125,635</u>
	Depreciation for 2020 (\$125,635 ÷ 10 X 10/12):	\$10,470
	Presentation on Dec. 31, 2020 balance sheet:	
	Asset cost	\$125,635
	Less: Accumulated depreciation	(10,470)
		<u>\$115,165</u>
b.		
	Asset retirement obligation (ARO),	<b>.</b>
	Feb. 28, 2020 (from above)	\$15,635
	2020 interest expense	700
	(\$15,635 X 6% X 10/12)	<u>782</u> 16,417
	Balance of ARO, December 31, 2020 2021 interest expense	10,417
	(\$16,417 X 6%)	985
	Balance of ARO, December 31, 2021	17,402
	2022 interest expense	17,102
	(\$17,402 X 6%)	1,044
	Balance of ARO, December 31, 2022	\$18,446
C.		
	Unearned revenue recorded in 2020 (\$970 X 20)	\$19,400
	Portion unearned at December 31, 2020	X 75%
	Unearned revenue, December 31, 2020	\$14,550

d. Warranty expense on the 2020 income statement will be \$2,700.

e.

HST collected on sales (and therefore payable to the government)
(20 machines X \$12,000 X 15%) \$36,000
HST paid on purchase of underground tanks
(and therefore receivable from government)
(\$110,000 X 15%) 16,500
\$19,500

Healy will send a cheque to the Receiver General for Canada of \$19,500 to pay its net HST liability.

f. Healy's warranty obligation represents a stand-ready obligation to provide parts and labour under the warranty agreement at any time throughout the two-year contract period. This argument may support straight-line recognition of warranty revenue over the two-year contract term. On the other hand, if historical evidence indicates that warranty services are usually provided later in the two-year warranty period, a higher proportion of warranty revenue is actually earned in the later years of the contract period, and a higher proportion of warranty revenue should be recognized later in the contract. This would result in lower warranty revenue and net income in year 1, and a higher unearned revenue liability balance at the end of year 1.

## f. (continued)

In this case, the company's 25% estimate of warranty revenue being earned in 2020 looks realistic. The \$2,700 of costs incurred in 2020 is exactly 25% of the estimate of total costs over the two-year contract term. In addition, if the assumption is that the warranties have been outstanding, on average, for half a year in 2020, they will be outstanding also for a full year in 2021 and the remaining half year in 2022. This supports an assumption of being earned evenly over the two-year warranty period.

A potential investor should be aware that accounting for warranties affects liabilities on the SFP, as well as revenue and net income on the income statement, for multiple periods. If unsupported or biased assumptions are used in accounting for warranties, the resulting financial statements may not reflect the appropriate financial position or performance of the company.

LO 2,3,5,6 BT: AP Difficulty: M Time: 35 min. AACSB: None CPA: cpa-t001 CM: Reporting

a. Entries for Payrolls 1 and 4 (individually Salaries and Wages Expense <sup>1</sup>	<u>)</u> 40.00
Payable (10% X \$3,640) EI Premiums Payable <sup>2</sup> CPP Contributions Payable <sup>3</sup>	364.00 60.42 180.18
Union Dues Payable (1% X \$3,640)  Cash  To record payroll  1\$450 + \$610 + \$550 + \$1,250 + \$780 = \$3,640	36.40 2,999.00
<sup>2</sup> EI Premiums = \$3,640 X 1.66% = \$60.42 <sup>3</sup> CPP Contributions = \$3,640 X 4.95% = \$180.18	
Payroll Tax Expense	64.77 84.59 180.18
Entries for Payrolls 2 and 3 (individually	<b>/</b> )
Vacation Wages Payable <sup>1</sup> 2,31	10.00 30.00
Payable (10% X \$3,640)  El Premiums Payable  CPP Contributions Payable  Union Dues Payable (1% X \$3,640)	364.00 60.42 180.18 36.40
Cash	2,999.00
Payroll Tax Expense	64.77 84.59 180.18

b.	Monthly Remittance t	<u>to Receiver G</u>	<u>eneral</u>	
Employee Inc	come Tax Deductions	Payable¹	1,456.00	
El Premiums	Payable <sup>2</sup>		580.04	
<b>CPP Contribu</b>	itions Payable (\$180.1	8 X 8)	1,441.44	
Cash		······		3,477.48
¹(\$364.00 )	(4)			
<sup>2</sup> [(\$60.42 X	4) + (\$84.59 X 4)]			
C.	Vacation Entitler	nent for Augu	<u>ist</u>	
Salaries and	Wages Expense		397.60	
Vacatio	n Wages Payable			397.60
\$3,640 X	( 2 weeks X 4% =	\$291.20		
\$1,330 X	( 2 weeks X 4% =	106.40		
		\$397.60		

d. As Sultanaly's banker I do not object to the presentation adopted for salaries, wages, and related expenses, nor for the accrued liabilities. A certain level of grouping to reduce details is perfectly acceptable and likely useful. It is fairly standard to accrue vacation entitlement at the rate of 4% and the statutory deductions are well known and could easily be estimated to arrive at a gross pay amount. Should details in either groupings of accounts become necessary, I would not hesitate to request the detail from the bank's client.

LO 4 BT: AP Difficulty: M Time: 35 min. AACSB: None CPA: cpa-t001 CM: Reporting

a.

Name	Earnings to Oct. 31	1 <sup>st</sup> week of Nov. Earnings	Income Tax Deducted	CPP	ΕI	Union Dues
L. Meloche	\$36,120	\$ 840	\$ 126	\$ 41.58	\$13.94	\$8.40
P. Groot	33,540	780	117	38.61	12.95	7.80
D. Beaux	54,180	1,260	189	*	*	12.60
C. Regier	6,000	1,000	150	49.50	16.60	10.00
Total	\$129,840	\$3,880	\$582	\$129.69	\$43.49	\$38.80

<sup>\*</sup> Annual maximum was previously reached

	Salaries and Wages Expense Employee Income Tax	3,880.00	
	Deductions Payable		582.00
	El Premiums Payable		43.49
	CPP Contributions Payable		129.69
	Union Dues Payable		38.80
	Cash		3,086.02
b.	Payroll Tax Expense	190.58	
	El Premiums Payable (1.4 X \$43.49).		60.89
	CPP Contributions Payable		129.69
C.	Employee Income Tax Deductions		
	Payable	582.00	
	El Premiums Payable (\$43.49 + \$60.89).	104.38	
	CPP Contributions Payable <sup>1</sup>	259.38	
	Cash		945.76
	<sup>1</sup> (\$129.69 + \$129.69)		
	Union Dues Payable	38.80	
	Cash		38.80

d.	Salaries and Wages Expense	\$3,880.00
	Payroll tax expense	<u>190.58</u>
	Total cost for first week of November 2020	\$4,070.58
	Percentage of payroll tax expense to gross pay	4.9%

Later in the calendar year, some employees will have reached the maximum amount of contributions to the CPP and EI programs, as was the case for D. Beaux above. Consequently, the payroll tax expense will be higher at the beginning of the calendar year, or at the beginning of the employment of a new employee and lower at the end of the calendar year, assuming employees earn more than \$51,700 per year for EI and \$55,900 for CPP calculation purposes.

As a potential investor, I would likely not be fooled by the reclassification of labour costs. I would be concerned with the shift from salaried employees to contract services provided by the same employees. My first concern would be with the Canada Revenue Agency (CRA), which keeps a close eye on employers who are mischaracterizing their relationships with employees in order to save costs on payroll expenses, including CPP and EI, or for vacation pay or parental leave entitlements and possibly also additional benefit costs for such plans for medical and dental coverage. Bayview would be responsible for any penalties and unpaid payroll tax CRA would deem should have been remitted. My second concern would be with employee loyalty. Since Bayview would not be perceived as a long-term employer and could lay off employees on short notice with few consequences, employees would be more likely to look elsewhere for employment, causing high turnover of staff at Bayview.

LO 4 BT: AP Difficulty: M Time: 45 min. AACSB: Ethics CPA: cpa-t001 cpa-e001 CM: Reporting and Ethics

```
a.
(B = bonus; T = tax)
1.
                      0.12 ($250,000)
             В
                      $30,000
             Т
                      .30 (\$250,000 - \$30,000)
             Т
                      $66,000
2.
             В
                      0.12 (\$308,000 - B)
             В
                      $36,960 - .12B
         1.12B
                      $36,960
                      $33,000
             В
             Т
                     0.30 (\$308,000 - \$33,000)
             Т
                      $82,500
3.
             В
                      0.12 (\$350,000 - T)
             Т
                      0.30 (\$350,000 - B)
             В
                      0.12 [\$350,000 - 0.30 (\$350,000 - B)]
                     0.12 (\$350,000 - \$105,000 + .3B)
             В
             B
                      $29,400 + .036B
                     $29,400
       0.964B
                     $30,497.93
                     .30 (\$350,000 - \$30,497.93)
             Т
             Т
                      $95,850.62
```

- b. Any outstanding bonus payable to Ms. Shen would be classified as a current liability on the SFP for all three years since the quarterly payments are made within one year and the fiscal year end in which the bonus was earned.
- c. Using the formulas and based on the best possible information at hand concerning the financial performance of the business, a prorated estimate would be made of the annual bonus for the first three quarters of the fiscal year and a final accrual would be made on the final results for the fourth quarter of the fiscal year.

- d. There would be no difference in the accounting treatment of Huang's bonus to Ms. Shen had IFRS been followed.
- e. 1. From the perspective of the CRA, advances on bonuses can be treated as loans to the officer, in this case the President Ms. Shen. The proposal is acceptable.
  - From an accounting perspective, Huang will accrue bonus payable as described in (c) above. Any balance of bonus liability will be reduced by advances paid to Ms. Shen. The net amount of any balances would be disclosed separately in the current assets or liability section of the SFP.
  - 2. Ms. Shen's proposal is ethical. The proposal is not to evade tax but to postpone tax and it is a reasonable approach to tax planning.

LO 4,9 BT: AN Difficulty: M Time: 40 min. AACSB: Ethics CPA: cpa-t001 cpa-e001 CM: Reporting and Ethics

a.			
1.	Litigation ExpenseLitigation Liability	225,000	225,000
2.	Loss Due to Environmental Clean-up Liability for Environmental Clean-up	500,000	500,000
3.	Loss on Expropriation <sup>1</sup>	2,245,000	2,245,000

4. No entry required.

b.

1. A loss and a liability have been recorded in the first case because (i) information is available prior to the issuance of the financial statements that indicates it is likely that a liability had been incurred at the date of the financial statements and (ii) the amount is reasonably estimable. That is, the occurrence of the uninsured accidents during the year plus the outstanding injury suits and the legal counsel's estimate of probable loss require recognition of a loss contingency.

No journal entry is recorded in the case of the \$60,000 injury suit since it is considered unlikely that a liability has been incurred at the date of the financial statements. If the amount were considered material, it would be desirable to disclose the existence of the lawsuit in the notes to the financial statements.

## b. (continued)

- 2. A loss and a liability have been recorded because information is available prior to the issuance of the financial statements that indicates it is likely that a liability had been incurred at the date of the financial statements. Under ASPE, where a range of possible amounts is determined and no one amount within the range is more likely than another, the bottom of the range is usually accrued with the amount of the remaining exposure disclosed in the notes.
- 3. An entry to record a loss and to establish reduced asset values due to threat of expropriation is necessary because the expropriation is imminent as evidenced by the foreign government's communicated intent to expropriate, and the prior settlements for properties already expropriated. Enough evidence exists to reasonably estimate the amount of the probable loss resulting from impairment of assets at the balance sheet date. The amount of the loss is measured by the excess of the carrying amount of the assets over the expected compensation. At the time the expropriation occurs, the related assets are written down or written off and any differences between the amount received and the reduced asset values will be adjusted to the Loss from Expropriation. In this case, it is asset values that have been impaired, not an additional liability that has been incurred. If there is significant uncertainty about which specific assets are affected, general allowance accounts (contra asset accounts) could be credited for each general category of asset.

## b. (continued)

- Even though Sahoto's chemical product division is uninsurable 4. due to high risk and has sustained repeated losses in the past, as at the balance sheet date, no assets have been impaired or liabilities incurred nor is an amount reasonably estimable. Therefore, this situation does not satisfy the criteria for recognition of a loss contingency. Also, unless a casualty has occurred or there is some other evidence to indicate impairment of an asset prior to the issuance of the financial statements, there is no disclosure required relative to a loss contingency. The absence of insurance does not of itself result in the impairment of assets or the incurrence of liabilities. Expected future injuries to others or damage to the property of others, even if the amount is reasonably estimable, does not require recording a loss or a liability. The cause for loss or litigation or claim must have occurred on or prior to the balance sheet date and the amount of the loss must be reasonably estimable in order for a loss contingency to be recorded. Disclosure is required when one or both of the criteria for a loss contingency are not satisfied and there is a reasonable possibility that a liability may have been incurred or an asset impaired, or, it is probable that a claim will be asserted and there is a reasonable possibility of an unfavourable outcome.
- c. In contingencies related to legal proceedings, the accrual for contingencies and the related disclosure can be construed as an admission of guilt and could weaken the company's position. Company's management has to balance the need for full disclosure with the need for careful management of the legal proceedings and protecting shareholders' interests by avoiding costly lawsuit damages. The ethical issues also involve the interpretation of terms such as "likely" and "reasonably estimable" in determining when and how much is shown on financial statements.

d. As a potential investor, I might find the consequences of management's past investment decisions to have been less than ideal. This would be particularly true with the benefit of hindsight. Claiming negligence on the part of the board of directors, however, is another matter. Management would have studied the potential financial consequences of locating in a politically volatile location and the past history of expropriations experienced by other firms. The decision to go ahead with the investment would have been reported and disclosed in the financial statements. The decision to absorb this risk on the basis of a cost-benefit analysis warns the financial statement user of the potential for losses in the future. As a potential investor, I would not view the choice as negligent on the part of the board of directors.

LO 5,7 BT: AP Difficulty: M Time: 50 min. AACSB: None CPA: cpa-t001 CM: Reporting

#### a. ASPE

1.	Unearned Revenue  Sales Revenue  To record subscriptions earned during 2020	400,000 400,000
	Carrying amount balance of liability account at 12/31/20 Adjusted balance (\$600,000 + \$500,000	\$2,300,000
	+ \$800,000)	1,900,000
	Credit to Sales Revenue account	\$ 400,000

2. No entry should be made to accrue for an expense, because the absence of insurance coverage does not mean that an asset has been impaired or a liability has been incurred as at the balance sheet date. The company may, however, appropriate retained earnings for self-insurance as long as actual costs or losses are not charged to the appropriation of retained earnings and no part of the appropriation is transferred to income. Appropriation of retained earnings and/or disclosure in the notes to the financial statements are not required, but are recommended.

3.	Litigation Expense	300,000
	Litigation Liability	300,000
	To record estimated minimum damages	
	on breach-of-contract litigation	

Note disclosure would also be required indicating the nature of the loss contingency and that there is an exposure to loss in excess of the amount recorded.

## a. (continued)

- 4. No entry should be made for this loss contingency, because it is not likely that an asset has been impaired or a liability has been incurred and the loss cannot be reasonably estimated as at the balance sheet date. The company must however disclose the guarantee in the notes to its financial statements, even if the likelihood of loss is remote. The note disclosure should include the nature of the guarantee, the maximum potential amount of future payments, the nature and extent of any recourse provisions, and the carrying amount of any liability.
- No entry should be made since it does not represent a liability at the balance sheet date. The company should have a note disclosure for this contractual obligation since it represents a major capital expenditure commitment.
- 6. No entry should be made for this loss contingency, because it is not likely that an asset has been impaired or a liability has been incurred and the loss cannot be reasonably estimated as at the balance sheet date. The loss contingency should be disclosed in the notes to the financial statements.

#### b. IFRS

IAS 37 would be similar to the ASPE standard except that under IAS 37, provisions are required for situations where it is "probable" or "more likely than not" that a present obligation exists. This is a somewhat lower hurdle than the "likely" required under ASPE. If the amount cannot be measured reliably, no liability is recognized under IFRS either; however, the standard indicates that it is only in very rare circumstances that this would be the case. If recognized, IAS 37 requires that the best estimate and an "expected value" method be used to measure the liability. This approach assigns weights to the possible outcomes according to their associated probabilities when measuring the amount of the provision, if a range of possible amounts is available.

c. As a potential investor, I might find the future adverse consequences of the decision made by Ramirez to become selfinsured as negligent behaviour on the part of the board of directors. However, presumably management would have studied the potential financial consequences of self insurance and would have reported and disclosed the decision in the notes to the financial statements. Disclosing the decision to absorb this risk on the basis of a cost-benefit analysis warns the financial statement user of the potential for losses in the future. As a potential investor, I would not view the choice as negligent on the part of the board of directors if it was properly studied by management and fully disclosed.

LO 6,7,9 BT: AP Difficulty: M Time: 40 min. AACSB: None CPA: cpa-t001 CM: Reporting

a.	Cash (400 X \$2,500) Sales Revenue	1,000,000	1,000,000
b.	Cash (400 X \$2,500) Sales Revenue To record cash sales	1,000,000	1,000,000
	Warranty Expense <sup>1</sup>	136,000	136,000
C.	No liability would be disclosed under the respect to future costs due to warranties		
d.	Current Liabilities: Warranty Liability		<u>\$68,000</u>
	Long-term Liabilities: Warranty Liability		<u>\$68,000</u>
e.	Warranty Expense Inventory Salaries and Wages Payable	61,300	21,400 39,900
f.	Warranty Liability Inventory Salaries and Wages Payable	61,300	21,400 39,900

- g. The assurance-type approach results in matching of warranty costs with the revenues that generate them. The cash basis would be acceptable only where the warranty costs are immaterial or when the warranty period is relatively short. This is not the case for Brooks. Increasingly today, the asset and liability view and faithful representation drive the accounting model, resulting in the bifurcation or separation of the proceeds received into two or more revenue amounts for the various deliverables promised. This is referred to as the service-type warranty approach.
- h. Higher than predicted warranty expenditures will cause the Warranty Liability account to have an understated balance that will not be sufficient for future warranty obligations. Management must review actual warranty claims experience against the estimated warranty liability balances in order to adjust the rate used to record warranty expense in the current and future years. The discrepancy is treated as a change in an accounting estimate and is applied to the current and future periods. In 2022, Brook's management would have to record a larger warranty expense in order to more accurately measure the Warranty Liability.

LO 6,7,10 BT: AP Difficulty: S Time: 30 min. AACSB: None CPA: cpa-t001 CM: Reporting

a.	Cash	279,300	255,000 24,300
	Warranty Expense (300 X \$25)  Warranty Liability  To accrue warranty expense	7,500	7,500
b.	Current Liabilities: Warranty Liability		<u>\$ 7,500</u>
	Long-term Liabilities: Unearned Revenue		<u>\$24,300</u>
C.	Warranty Liability	7,350	4,410 2,940
	Warranty Liability (\$7,500 - \$7,350) Warranty Expense To adjust warranty liability balance	150	150
d.	Current Liabilities: Unearned Revenue <sup>1</sup>		<u>\$ 8,100</u>
	Long-term Liabilities: Unearned Revenue		<u>\$16,200</u>

<sup>&</sup>lt;sup>1</sup> The extended warranty revenues are expected to be earned evenly over the warranty period (\$24,300 / 3 = \$8,100).

e.	Unearned Revenue Warranty Revenue To remeasure unearned revenue	8,100	8,100
	Warranty Expense Inventory Salaries and Wages Payable To record settlement of warranty claims	5,000	2,000 3,000
f.	Current Liabilities: Unearned Revenue		<u>\$ 8,100</u>
	Long-term Liabilities: Unearned Revenue		<u>\$ 8,100</u>

g. The costs incurred for product recalls are not included in the liability for warranties accounted for using the assurance-type method. Warranty claims are initiated by users for defects in products, whereas in the case of product recalls, the manufacturer initiates the offer to replace or repair all products.

Product recalls occur when faults are found in products that can result in harm or injury to all users. When products are recalled, the business is required to correct or repair the faulty equipment or refund the consumer for the purchase of the recalled product. At the point of sale of the product, the event that causes the recall is considered remote. Businesses are not required to accrue for this contingency, unless, because of the nature of the product and the history of recalls in the past, the company can reasonably measure a likely amount that will be paid to satisfy recalls. This could be the case, for example, in the auto industry for a normal level of minor recalls, where user harm or negligence on the part of the manufacturer is not involved.

## g. (continued)

Product recalls involve costs that are far greater than the costs involved in honouring individual warranties. Although recalls may be infrequent, they generally have a substantial impact on the financial performance of the business. If the business accepts an imperfect product design that is unlikely to affect the performance of the product and not cause any harm, it may ignore the requirement to accrue for those future events.

LO 6,8 BT: AP Difficulty: M Time: 30 min. AACSB: None CPA: cpa-t001 CM: Reporting

a.

Calculation of the sales price of batteries expected to be returned:

July – September sales X 8% return rate	
(\$1,800,000 + \$1,650,000 + \$2,050,000) X 8%	\$440,000
October – December sales X 10% return rate	
(\$1,425,000 + \$1,000,000 + \$900,000) X 10%	332,500
See also total in part b.	\$772,500

Estimated cost to replace batteries that have been returned as defective (measured as the sales price of batteries to be returned X cost of goods sold percentage):

The account balance in the Warranty Expense account for the period July 1 to December 31, 2020 is calculated as follows:

Estimated cost of replacing batteries related to the	
July – December sales:	
Cost to replace batteries (\$772,500 X 60%)	\$463,500
Freight cost (\$772,500 X 10%)	77,250
Less: Salvage value (\$772,500 X 14%)	(108,150)
See also total in part b.	432,600
Less: adjustment for the warranty liability not	
needed from expense estimate for the	
first half of the year (unadjusted balance in	
Warranty Liability account Dec. 31)	(5,000)
Warranty expense, July 1 – Dec. 31, 2020	<u>\$427,600</u>

b. The amount of the accrual required in the Warranty Liability account as at December 31, 2020 is calculated as follows:

	Sales amount for	% of battery returns	Sales price of batteries expect to be	Cost to replace defective batteries (= 60% + 10% - 14% = 56% of	% of defective batteries remaining to be returned as at	Accrual required (= cost to replace X % remaining to be
Month	month	expected	returned	returns)	December 31, 2020	returned)
July	\$1,800,000	8%	\$ 144,000	\$ 80,640	10%	\$ 8,064
August	1,650,000	8%	132,000	73,920	20%	14,784
September	2,050,000	8%	164,000	91,840	30%	27,552
October	1,425,000	10%	142,500	79,800	50%	39,900
November	1,000,000	10%	100,000	56,000	80%	44,800
December	900,000	10%	90,000	50,400	100%	50,400
			\$772,500	<u>\$432,600</u>		<u>\$185,500</u>

- c. There would be no difference in the accounting treatment under ASPE.
- d. Because the change in the warranty policy was not in effect for the fiscal year ended December 31, 2020, there would be no basis for accruing any expenses related to the accounting treatment of future warranty claims made by existing customers. Since the policy will begin April, 1, 2021 soon after the release of the announcement, sales to April 1, 2021 will be given the warranty policy treatment in effect at the date of the sale.

Within the December 31, 2020 financial statement notes, a description of the estimates used in accounting for warranty claims would be disclosed. These financial statement notes would not include the basis of future estimates under the new warranty policy effective April 1, 2021. Statements and claims made by the CEO concerning the likely effect on future sales that are expected under the new policy are not required within the financial statements and are not subject to IFRS or ASPE disclosure requirements. They may also be overly optimistic. The potential shareholder should be mindful of management's tendency to be optimistic about potential future effects on sales and the related warranty expenses.

LO 6,7,9 BT: AP Difficulty: M Time: 35 min. AACSB: None CPA: cpa-t001 CM: Reporting

a.

Inventory of Premiums  Cash  To record purchase of 40,000 puppets at \$1.5	60,000 50 each	60,000
Cash	1,800,000	1,800,000
Premium Expense <sup>1</sup>	34,500	34,500
Premium Expense <sup>2</sup> Estimated Liability for Premiums  To accrue premium expense	23,100	23,100
Calculation: Total coupons issued in 2020		<u>480,000</u>
<sup>2</sup> Total estimated redemptions (40%) Coupons redeemed in 2020 Estimated future redemptions		192,000 115,000 77,000
Cost of estimated claims outstanding (77,000 ÷ 5) X \$1.50 = \$23,100		

b.

Cash	60,000 60 each	60,000
Cash		1,800,000
Premium Expense <sup>3</sup> Estimated Liability for Premiums  To accrue premium expense	57,600	57,600
3Calculation: Total coupons issued in 2020 Redemption rate Total estimated redemptions Number of coupons per premium Number of premium claims Cost of premium Total premium expense for the year 2020		480,000 X 40% 192,000 ÷ 5 38,400 X \$1.50 \$57,600
Estimated Liability for Premiums	34,500	34,500

c. The financial statement presentation would be the same for both approaches used in parts (a) and (b).

Balance Sh
------------

**Current Assets:** 

Inventory of Premiums (\$60,000 – \$34,500) \$25,500

**Current Liabilities:** 

Estimated Liability for Premiums (\$57,600 – \$34,500) \$23,100

Income Statement:

Sales Revenue \$1,800,000 Less: Premium Expense 57,600

d.

Cash ...... 60,000

To record purchase of 40,000 puppets at \$1.50 each

Cash ...... 1,800,000

Sales Revenue (480,000 X \$3.55) ..... 1,704,000 Unearned Revenue (480,000 X \$0.20) 96,000

To record sales and unearned revenue

Estimated number of puppets to be

awarded:  $(480,000 \times 40\%) \div 5 = 38,400$ 

Premium revenue per award: \$96,000 ÷ 38,400 puppets = \$2.50

Cost per award: \$1.50 purchase cost

 $^{5}(115,000 \div 5) = 23,000 \text{ puppets}$  23,000 puppets X \$1.50 each

d. (continued)

Sales Revenue<sup>6</sup> ...... 57,500

 $^{6}23,000$  puppets awarded X \$2.50 = \$57,500

e.

**Balance Sheet:** 

**Current Assets:** 

Inventory of Premiums (\$60,000 – \$34,500) \$25,500

**Current Liabilities:** 

Unearned Revenue (\$96,000 – \$57,500) \$38,500

Income Statement:

Sales revenue - cereal \$1,704,000

Sales revenue - premiums \$57,500

Less: premiums expense 34,500

Net premiums income 23,000

Alternatively, the two Sales amounts could be reported together and the cost of the premiums could be included in Cost of Goods Sold, along with the cost of the cereal.

f. Under the expense approach in part (c), total revenue recorded in 2020 is higher than under the revenue approach in part (e). However, the expense approach triggers a larger premium expense in 2020 because the full cost of providing the premium is estimated and recorded in 2020; whereas the premium expense recorded under the revenue approach represents only expenses incurred in the current period. In 2020, net income is higher under the expense approach than under the revenue approach. Current liabilities are higher under the revenue approach than under the expense approach, due to bifurcation of the sale proceeds between the product and the premium and deferral of the revenue related to the premium, under the revenue approach.

IFRS 15 suggests that the revenue approach is more appropriate in these circumstances. Increasingly today, faithful representation and the asset and liability view of the financial statements drive the accounting model in favour of the revenue approach.

LO 6,9 BT: AP Difficulty: M Time: 45 min. AACSB: None CPA: cpa-t001 CM: Reporting

a.	2020	)

Inventory of Premiums <sup>1</sup>	450,000	450,000
Cash	868,620	868,620
Cash (\$480,000³ – \$120,000⁴) Premium Expense⁵ Inventory of Premiums (240,000 x \$1.80) To record the redemption of wrappers	360,000 72,000	432,000
<sup>5</sup> Calculation of premium expense: 240,000 banks X \$1.80 each = Postage—240,000 X \$.50 = <sup>4</sup> Less: Cash received— 240,000 X \$2.00 <sup>3</sup> Premium expense for banks issued	\$432,000 <u>120,000</u> \$552,000 <u>480,000</u> <u>\$ 72,000</u>	
Premium Expense <sup>6</sup>	17,400 00	17,400

## a. (continued)

2021 Inventory of Premiums <sup>7</sup> Cash  To record the purchase of mini piggy banks <sup>7</sup> (330,000 x \$1.80)	594,000	594,000
Cash	823,080	823,080
Cash (\$600,000 <sup>9</sup> – \$150,000 <sup>10</sup> ) Estimated Liability for Premiums Premium Expense <sup>11</sup> Inventory of Premiums (300,000 x \$1.80) To record the redemption of wrappers	450,000 17,400 72,600	540,000
<sup>11</sup> Calculation of premium expense:		
300,000 banks X \$1.80 =	\$540,000	
Postage—300,000 X $$0.50 = {}^{10}$	150,000	
Loon Cook received	690,000	
Less: Cash received— (1,500,000 ÷ 5) X \$2.00 <sup>9</sup>	600,000	
Premium expense for banks issued	90,000	
Less: Outstanding claims at 12/31/21	90,000	
charged to 2020 but redeemed in 2021	17,400	
	17,100	
Premium expense chargeable to 2021	<u>\$ 72,600</u>	

b.		Amount		
	Account	2020	2021	Classification
	Inventory of Premiums Estimated Liability for	\$18,000 <sup>1</sup>	\$72,000 <sup>2</sup>	Current asset
	Premiums	17,400	21,000	Current liability
	Premium Expense	$89,400^3$	$93,600^{4}$	Selling expense

- <sup>1</sup> \$1.80 X (250,000 240,000)
- <sup>2</sup> \$1.80 X (10,000 + 330,000 300,000)
- <sup>3</sup> \$72,000 + \$17,400
- <sup>4</sup> \$72,600 + \$21,000
- c. The Estimated Liability for Premiums is not a financial liability since it is an obligation to customers to provide a mini piggy bank, not a contractual obligation to pay out cash or other financial assets. The fact that there are some cash amounts involved in its measurement does not make it a financial liability.
- d. The additional information that would be required to record the promotional premium program transactions using the revenue approach under IFRS would include what portion of the sales price of chocolate bars represented the performance obligation relating to the mini piggy bank premium.

LO 6,8,9 BT: AP Difficulty: M Time: 45 min. AACSB: None CPA: cpa-t001 CM: Reporting

a.

u. 1	Oalaa af assalaal kaatuura asta aa daassad aassad aassad	
1.	Sales of musical instruments and sound equipment	\$5,400,000
	Estimated warranty rate	.02
	Warranty expense for 2020	\$ 108,000
	Warranty expenses for 2020	<u>φ 100,000</u>
2.	Warranty liability —1/1/20	\$ 136,000
	2020 warranty expense (Requirement 1)	108,000
	Subtotal	244,000
	Actual warranty costs during 2020	164,000
	Warranty liability —12/31/20	<u>\$ 80,000</u>
2	Dointo issued (1 soupon/\$1 solo)	1 900 000
3.	Points issued (1 coupon/\$1 sale)	1,800,000
	Estimated redemption rate	1.000.000
	Estimated number of points to be redeemed	1,080,000
	Exchange rate (200 points for speakers)	÷ 200
	Estimated number of speakers to be issued	5,400
	Net cost of speakers (\$34 – \$20)  Premium expense for 2020	14 \$ 75,600
	Premium expense for 2020	<u>\$ 75,600</u>
4.	Inventory of premiums—1/1/20	\$ 39,950
	Premium speakers purchased during 2020	
	(6,500 X \$34)	221,000
	Premium speakers available	260,950
	Premium speakers exchanged for points	
	during 2020 (1,200,000/200 X \$34)	204,000
	Inventory of premiums—12/31/20	<u>\$ 56,950</u>
5	Estimated liability for promiums 1/1/20	\$ 44,800
5.	Estimated liability for premiums—1/1/20	. ,
	2020 premium expense (Requirement 3) Subtotal	<u>75,600</u>
		120,400
	Actual redemptions during 2020	94 000
	[1,200,000/200 X (\$34 – \$20)]	\$4,000 \$36,400
	Estimated liability for premiums—12/31/20	<u>\$ 36,400</u>

### **PROBLEM 13.15 (CONTINUED)**

b. Under IFRS, the warranty and premium offers are considered revenue arrangements with multiple deliverables and the service-type warranty approach is used to account for the warranties. A portion of the sales revenue from musical instruments and sound equipment, and from recorded and sheet music will have to be deferred as unearned revenue. This revenue will be recognized over the term of the warranty period and premium offer period as revenue as points are redeemed and warranties are honoured. Management will need to determine what portion of the sales price represents revenue from warranties and premiums.

When the musical instruments and sound equipment are sold, a portion of the sales price will be credited to Unearned Revenue. For the premiums, a portion of the recorded and sheet music sales will be credited to Unearned Revenue.

As warranties are claimed, a portion of the Unearned Revenue will be earned and will be transferred to the income statement. Actual warranty costs will be recorded as warranty expense.

As points for premiums are redeemed, a portion of the Unearned Revenue will be earned and will be transferred to the income statement. The premium expense (or cost of premium) will also be transferred to the income statement.

LO 6,9 BT: AP Difficulty: S Time: 40 min. AACSB: None CPA: cpa-t001 CM: Reporting

#### **PROBLEM 13.16**

a. Cash	30,000	
Unearned Revenue	30,000	30,000
Accounts Receivable  Cash	15,000	15,000
Unearned Revenue Service Revenue <sup>1</sup> <sup>1</sup> (\$30,000 ÷ 3)	10,000	10,000
Loss on Guarantee*Liability for Guarantee	30,000	30,000

<sup>\*</sup> This entry is based on management's determination of the likelihood of loss in providing guarantees for Hutter. Since the collateral for the loan involves rights on unproven technology, it appears that the possibility of loss is likely. Accounts receivable was not debited since Dungannon has not yet made payment on Hutter's debt. They do not have a balance owing from Hutter for this amount.

The Service Revenue has been recognized on a straight-line basis. Company management may consider another basis more appropriate, such as an amount proportionate to the amount of debt being covered by the guarantee.

Dungannon will also need to assess the collectibility of the account receivable and include it in its bad debt expense and allowance for doubtful accounts determination as part of its adjusting entries.

### **PROBLEM 13.16 (CONTINUED)**

- Dungannon needs to disclose the following information related to its guarantees:
  - The nature of the guarantee, how it arose, and circumstances that require the guarantor to perform under the guarantee;
  - The maximum potential amount of future payments that the guarantor could be required to make, without any reduction for receivable amounts;
  - The nature and extent of any recourse provisions or collateral held;
  - The carrying amount of the liability, if any.

### Disclosure in Dungannon's notes:

The company provides guarantees to certain customers whereby the company assumes their long-term debt in the event of non-payment to their creditors. The guarantee arrangement covers a three-year period from the date of the agreement. The maximum potential amount of future payments that the Company could be required to make is \$XXXXX. The Company does not have any recourse provisions or collateral against the current and potential liabilities arising from these guarantees. The Company has made payments under the guarantee of \$15,000 and has accrued an additional \$30,000 for the same customer. The possibility of further loss from this customer cannot be determined at this point. All other customers under guarantee have honoured their debt arrangements and the Company believes the possibility of loss under guarantees to these other customers to be unlikely.

LO 7,8 BT: AP Difficulty: C Time: 45 min. AACSB: None CPA: cpa-t001 CM: Reporting

# **PROBLEM** 13.17

### a. 1. (1) ASPE – Section 3290

It is likely a loss and liability have been incurred and a reasonable estimate can be made of the amount. The loss and liability should be recorded as follows:

Litigation Expense	800,000	
Litigation Liability		800,000

### Note to the Financial Statements

The company is a defendant in a personal injury suit for \$4,000,000. The company is charging the year of the accident with \$800,000 in estimated losses, which represents the amount the company estimates will likely be awarded.

### (2) IFRS

IAS 37 would be similar to the ASPE standard except that under IAS 37, provisions are required for situations where it is "probable" or "more likely than not" that a present obligation exists. This is a somewhat lower hurdle than the "likely" required under ASPE. If the amount cannot be measured reliably, no liability is recognized under IFRS either; however, the standard indicates that it is only in very rare circumstances that this would be the case. If recognized, IAS 37 requires that the best estimate and an "expected value" method be used to measure the liability. This approach assigns weights to the possible outcomes according to their associated probabilities when measuring the amount of the provision, if a range of possible amounts is available.

### **PROBLEM 13.17 (CONTINUED)**

### a. (continued)

### 2. (1) ASPE - Section 3290

Because the cause for litigation occurred before the date of the financial statements and because an unfavourable outcome is likely and reasonably estimable, Hamilton Airlines should report a loss and a liability in the December 31, 2020 financial statements. The loss and liability might be recorded as follows:

Litigation expense <sup>1</sup>	3,000,000	
Litigation Liability		3,000,000
<sup>1</sup> (\$5,000,000 X 60%)		

#### Note to the Financial Statements

Due to an accident that occurred during 2020, the company is a defendant in personal injury suits totalling \$5,000,000. The company is charging the year of the casualty with management's best estimate for the total expected losses, which represents the amount the company estimates will finally be awarded.

### (2) IFRS

IAS 37 would be similar to the ASPE standard with the same exceptions for IAS 37 as noted in part a.(1)(2) above.

b. Hamilton Airlines need not establish a liability for risk of loss from lack of insurance coverage itself. *CPA Canada Handbook for Private Enterprises* Section 3290 does not require or allow the establishment of a liability for expected future injury to others or damage to the property of others even if the amount of the losses is reasonably estimable. IAS 37 mirrors the ASPE standards in this situation. The cause for a loss must occur on or before the balance sheet date for a loss contingency to be recorded. However, the fact that Hamilton is self-insured should be disclosed in a note.

### PROBLEM 13.17 (CONTINUED)

c. It is management's responsibility to prepare the financial statements. Audited financial statements are preceded by a statement of management's responsibilities in this respect, which is also reiterated in the auditor's report. Included in management's responsibility is the task of arriving at the proper accounting treatment for contingent losses. At the end of the fiscal year, management makes an assessment of the likelihood of occurrence concerning the outcome of any future event relating to the cases and applies a reasonable measurement of the dollar amount of the probable judgement or settlement out of court.

Once management's evaluation of each claim or case is arrived at, the company lawyer is contacted and asked to comment on the completeness, assessment, and measurement of all claims or possible claims. The lawyer's response to this request is provided to the auditor as evidence to support the measurement and disclosure requirements concerning all outstanding contingent liabilities.

Depending on the in-house expertise available to Hamilton Airlines, management will arrive at the estimates on its own. Should that expertise not be available, consultation with the litigation lawyer on the status of each matter will be required to perform the outcome assessment and measurement for financial reporting purposes.

LO 7,8,9 BT: AP Difficulty: M Time: 50 min. AACSB: None CPA: cpa-t001 CM: Reporting

### **CASE**

See the Case Primer on the Student website, as well as the Summary of the Case Primer in the text. Note that the first few chapters in volume 1 lay the foundation for financial reporting decision making.

#### **CA 13.1 ABC AIRLINES**

### <u>Overview</u>

The company is in a highly competitive and risky industry. The economic environment over the past few years has caused many airlines to restructure or fold in the face of declining sales, increased competition, and falling seat prices. ABC has held its own by undergoing two restructurings, the most recent of which revolves around increases in network profitability and cutting costs. Even so, the company is in a very precarious position with a long-term debt to equity ratio of 3.2 to 1 and a current ratio of .6 to 1. Losses for the past two years have been significant at close to \$200 million each year.

Users of the financial statements will be existing creditors and shareholders who will be monitoring the liquidity of the company given the ratios identified above. Employees, who are also shareholders, will be watching the statements for information about financial and job stability. This is a private company and ASPE is a constraint due to the fact that the users will want the most useful information. Note that as a private entity, the company may elect to follow IFRS. The company is interested in understanding any differences between IFRS and ASPE.

Management will be concerned with full disclosure of the situation, due to the liquidity issues that are apparent in the financial statements and yet will also be concerned with assuring the stakeholders that the company will continue to operate.

### **CA 13.1 ABC AIRLINES (CONTINUED)**

### **Analysis and Recommendations**

The issue here is accounting for the free flights. As already noted, these flights are similar to the Frequent Flyer Points.

One option is to treat them the same as the Frequent Flyer Points since they are, in substance, the same, i.e., the more you fly, the more free flights you earn.

In the notes to the financial statements for Frequent Flyer Points, ABC assumes that there is a cost to providing these free flights, which must be accrued and matched with the revenues. The revenues in question would be the revenues from the paid flights that would be recorded in the current period. The cost of the free flights should be tied to the current revenues as they are seen as an inducement to buy tickets and are therefore like advertising costs. Also, the program creates a liability to the customers since, as the customers fly more, ABC has a duty to them that cannot be avoided and the event obligating ABC is the fact that the customers have taken the flight. There is a measurement issue here since not all customers will complete the requirement for a free flight, i.e., five flights and, even if they do, not all customers will indeed take the free flight. ABC does have some history with these types of programs and this might help provide evidence as to the amount to be estimated although this is a new and different program. This treatment would not be used under IFRS.

In this case, the company could defer revenues to cover the potential future flights. In essence, the full amount of revenues from the ticket sold includes the flight taken and a potential future flight. Although ASPE does not explicitly refer to these types of plans, IFRS deals with this in IFRS 15 – Revenue from Contracts with Customers. IFRS 15 requires accounting for the transaction as a performance obligation as part of a multiple element arrangement at the fair value of the possible free flight. This would decrease current revenue, as it is reallocated to the statement of financial position as a contract liability. The impact in the short-term is to increase the company's losses.

### **CA 13.1 ABC AIRLINES (CONTINUED)**

When the free flights are taken by customers, the revenue would be earned which would then have a positive impact on earnings.

Another option is to note disclose the program only. This option would be based on the fact that there are minimal incremental costs for free flights. The plane will be flying anyway. In addition, it is difficult to measure how many people will earn and actually take these free flights. The only possible cost might be if a paying customer is bumped. Given increased competition, it is unlikely that the planes will always be full and ABC might protect itself against this by only allowing the free flights on certain flights that might not normally ever reach capacity. Note, however, that part of the latest restructuring strategy is to increase network profitability, which means filling up each plane. This might result in paying passengers being bumped in the future and therefore a real cost.

Conservative accounting (deferral of revenues) in this situation, along with full disclosure, would be prudent for the company for both the frequent flyer program and the "Fly 5, Fly Free" program.

### **INTEGRATED CASES**

#### IC 13.1 ENVIROCOMPANY LIMITED

#### **Overview**

This is a public entity (shares trade on a public stock exchange) and therefore, the statements must follow IFRS. The shareholders may not want the problem overemphasized since it might drive the share price down. Employees will likely feel the same way since they could lose their jobs if the company were forced to close. Management might be reluctant to disclose too much for the same reasons, especially until they figure out an acceptable/feasible plan of action. Furthermore, any negative disclosures reflect poor stewardship. Potential investors, on the other hand, would want full disclosure in order to assess the risks before investing. Whatever is disclosed could be used against the company by the public "at large" in an effort to protect themselves and the environment and also by lawyers in any lawsuits.

Other users would be the government environmental agencies who might use the information against EL. The board of directors might resist disclosures that imply negligence or guilt since they might be held personally liable.

The controller will have to ensure transparency.

### IC 13.1 ENVIROCOMPANY LIMITED (CONTINUED)

### **Analysis and Recommendations**

**Issue:** lawsuit

Based on a strict interpretation of GAAP, there is no liability for potential lawsuits relating to the pollutants until the company is sued. Until that time there is no basis to estimate the potential loss and to make an accrual. Likewise, until the person actually sues the company, and a court rules against the company, there is an opportunity to avoid the potential obligation (i.e., hire good lawyers, present a good defence). The event that potentially obligates the entity may be the act of polluting, the act of a neighbouring company polluting, or the act of the person getting sick and, therefore, this may have already happened. However, as noted above, the obligation has not yet although necessarily been established the lawyers acknowledged the potential for a class action suit. IFRS requires accrual of a potential loss if occurrence of a future event is probable (more likely than not) and measurable. It does not sound as if this is the case here.

Under ASPE, the threshold for the recording of a liability is more conservative. The accrual of a loss is recorded if the occurrence of a future confirming event is "likely," meaning it has a high probability, and it is measurable. ASPE could be used if EL were a private company. Public knowledge of the company's financial position would not be known, but the bank financing the business would be kept informed on a regular basis. If assets are used as security for loans, and these assets are nearing the end of their useful lives, the bank would want to know the specifics of any modernization plans for the pulp and paper mill.

### IC 13.1 ENVIROCOMPANY LIMITED (CONTINUED)

Note disclosure might be prudent; however, given that the person has only threatened to sue and has not actually done it, generally this would not be disclosed, as it is difficult to assess the probability that the person or others will actually sue. What about potential investors? Does management in all good conscience have to warn them? Also, if management is aware that their company is responsible for pollutants that are causing birth defects and related issues, they have an ethical obligation to fix the related problems. Given the increasing onus on boards of directors to take full responsibility for the actions of the company, should they disclose the problem in order to protect themselves?

Regarding the specific lawsuit threat, it is likely unnecessary to disclose it for the above-noted reasons (primarily the uncertainty and the fact that the loss from a potential lawsuit is not measurable). However, regarding the larger problem (i.e., the inescapable fact that the pollution is harmful), it could be argued that they should disclose.

In conclusion, no disclosure is required since, at best, the threatened lawsuit is a contingent liability and it could be argued that it is unlikely that the company will suffer a material loss from it, especially since EL's insurance will cover up to \$5 million. There is no reason to alarm people unless they are aware that there is a real problem, and no reason to overemphasize this episode to the point of putting the company out of business.

Issue: asset retirement obligation/impairment:

Little detail is given in the case regarding whether the company has an asset retirement obligation. Under IFRS, the company would have to accrue an obligation if there was a legal obligation or a constructive obligation. Similarly, although little information is given in the case, and the old assets likely have small carrying amounts, the company should consider whether the assets are impaired.

#### **IC 13.2 LANDFILL LIMITED**

### <u>Overview</u>

LL is in the waste disposal business and as such, environmental concerns increase the business risk. The company has many users of its financial statements. Nova Bank, which financed the acquisitions, will use the financial statements to assess cash flows. The government might use the financial statements to assess whether the company is in compliance with regulations with respect to closure and post-closure activities, etc. The financial statements will also be used by existing and potential customers who will look to see if LL is stable and in compliance with environmental standards prior to entering into waste removal contracts. A final user is the purchaser's lawyers who will use the financial statements to perhaps assess what the company is worth in terms of negotiating a potential settlement regarding the toxins that are leaking (since LL has guaranteed toxin-free land).

The fact that the financial statements are being audited is an indication that many stakeholders are interested in reliable and relevant information about the company. As a private company, LL may use ASPE or IFRS. Management is interested in any differences between the two.

As the auditor, this is a new client and so the risk is greater, especially given the number of users and the potential lawsuit. Care must be taken to ensure that LL is not overstating income or net assets.

### **IC 13.2 LANDFILL LIMITED (CONTINUED)**

### **Analysis and recommendations**

**Issue:** Asset retirement obligations/impairment

Since the government regulations require capping, closure, and postclosure activities, a legal obligation exists and a liability must be recognized as soon as measurable. The obligation would be measured at the best estimate of the expenditure required to settle the present obligation.

It is also prudent to ensure that the liability is accrued since LL must pay for cleanup where toxins are found subsequent to the sale of land. There is an additional risk here since the land sold by LL recently has been found to contain toxins.

The amount would be added to the cost of the land. The treatment would essentially be the same under ASPE and IFRS, however the measurement might differ. Under ASPE, if there is a range of values, the company would pick the most likely estimate within the range unless this amount was not determinable. In that case the lowest amount in the range would be accrued. Under IFRS, the amount would be measured at the probability-weighted expected value.

Care should be taken to assess the existing landfill sites to ensure that the value is not impaired. The potential lawsuit represents a change in circumstances that might signal impairment.

### **IC 13.2 LANDFILL LIMITED (CONTINUED)**

**Issue:** Depreciation

#### Depreciate sites

- The garbage sites have a life of 20 years (finite life).
- Since they contribute to revenues, the cost should be allocated to the periods in which revenues are generated (matching).
- Since varying amounts of garbage are dumped, perhaps a unit of production type method might be used. This will allow the costs to be better matched with the revenues generated.
- Although the land holds its value, it is difficult to measure salvage value.
- Given the potential liability for cleanup costs, the land may be worthless at the end of its life if the company does not manage the environmental issues properly.
- The current lawsuit would support this.
- The depreciation would also serve to allocate the asset retirement obligation, which is part of the cost of the land, matching it to revenue over the periods of use.

### No depreciation

- The land has historically held its value (as long as there are no toxins present) and therefore, an estimate of salvage value might be based on past land values.
- Currently, it is in the best interest of the company to deal with environmental issues and ensure no toxins given that existing and future customers assess this on an ongoing basis. The bank will also watch for this since toxins will destroy the value.
- The government will assess for compliance with regulations.

### IC 13.2 LANDFILL LIMITED (CONTINUED)

It might be more prudent to depreciate the land values. Environmental standards change (and are increasing) and therefore, given the potential liability if toxins are subsequently found, the value of the land could be completely eliminated.

Issue: Potential liabilities relating to the land that has been sold

#### **Disclose** Accrue The issue of toxins being The company must reflect the potential costs in the discovered must at least financial statements and be disclosed as it could be must try to estimate as the material. finding of toxins is very The company has guaranteed that there are material to users (the bank, no toxins and has agreed purchaser, and potential to pay if there are. The customers). existence of the toxins is Even though the purchaser yet to be proved. has yet to prove the The question is also one of existence of toxins, it might measurement. Given the be argued that the early stages of the company has a notification by the lawyers, constructive obligation (it it is unlikely that the works hard to signal that it company will be able to is responsible and measure the potential cost. environmentally friendly). IFRS requires accrual if the Disclosing or accruing a obligation is probable and specific amount might ASPE requires accrual if it prejudice the company's position in terms of how is likely. Measurement may also much is owed to the differ under ASPE versus purchaser. IFRS as noted above.

It would be more prudent to accrue the costs if they are measurable. The company should contact the lawyers and verify the status.

#### **IC 13.3 CANDELABRA LIMITED**

### **Overview**

- Two major users (creditors (bond) and pension company) and therefore GAAP is likely a constraint (the bond would imply that the company is publicly accountable if the bonds are traded in a public market; and the pension company shareholder may insist that the company follow IFRS or ASPE)
- As a private company, if the bonds are not publicly traded, it may use IFRS as an accounting policy choice or ASPE – differences will be noted between the two
- Revenues are steadily increasing may be pressure to preserve trend
- The bondholder is a key user, and the bond contains a debt covenant sensitive ratio since company is almost at the limit (debt/equity = < 2:1)
- Issued shares to fund held by a large pension company who will want to assess value of investment – key user
- The auditor may want to ensure full disclosure

### **Analysis and recommendations**

**Issue:** Bond – 100 years

This is clearly a liability since there is an obligation to deliver cash in the form of interest payments and ultimate principal payment.

### IC 13.3 CANDELABRA LIMITED (CONTINUED)

**Issue:** Carbon credits

### Recognize

- Represents an asset to the company since allows them to produce pollution without incurring a penalty.
- Credits trade on a market, therefore measurable value.
- The credits given by the government are essentially government grants that should be reflected in the financial statements.
- If recognized, is this a derivative instrument or not? If so, would value at fair value and gains/losses would be booked to income (note that this is getting ahead as derivatives are discussed in chapter 16). Note that the contracts meet the definition of a derivative since their value changes as the supply of carbon dioxide changes, little was paid for the credits upfront, and they will likely be settled in future (IFRS). Under ASPE, derivatives accounting would not apply since these are not exchange-traded futures and therefore are not covered by Section 3856)

### Do not recognize

- No cost to the company for the allocated credits.
- Under the historical cost principle – would be no laid down cost.
- Therefore valued at \$0.
- It may be difficult to measure since the government-established market place is informal and may not have many transactions.

These definitely represent an asset to the company and therefore, in the interests of transparency, the entity should recognize them. Since the credits trade on a market and meet the definition of a derivative, they should be valued at fair value (measurable) if IFRS is followed. Note that recognition of positive value will improve debt to equity ratio. If ASPE is followed, recognize the asset as a government grant, but don't revalue it subsequently.

# IC 13.3 CANDELABRA LIMITED (CONTINUED)

Issue: Cave

Capitalize costs	Expense
<ul> <li>Very valuable if feasible (future benefit).</li> <li>Already storing carbon dioxide there on a test basis so could argue technically feasible.</li> <li>Strong motivation to succeed here since produce lots of carbon dioxide and will otherwise have to pay to purchase carbon credits. Also – have committed a significant amount of funds to this project and so have a vested interest in its success and almost reaching the completion stages.</li> </ul>	<ul> <li>Have not established feasibility yet per engineers.</li> <li>This is clearly a matter of judgement and there is significant uncertainty.</li> <li>There is no evidence that future benefits exist.</li> </ul>

Should not recognize as an asset yet, as the engineers are the experts in terms of feasibility and they are suggesting that there is uncertainty.

Issue: Shares

Shares are redeemable, but only at option of company – so there is no obligation to pay cash. Therefore, shares are equity.

### **RESEARCH AND ANALYSIS**

#### RA 13.1 EMPIRE COMPANY LIMITED

- a. Note 1 to Empire's financial statements indicates that the company's main businesses are food retailing primarily under the Sobeys logo, and real estate related to the retail operations.
- b. Note 3o provides information about Empire's loyalty programs. The note mentions that the company has loyalty programs that are included in Intangibles. The company does not explain how these programs are accounted for. This suggests that the amounts involved are not material. The loyalty programs are mentioned also in Note 11 - Intangibles as being regrouped in Other Intangibles for an amount of \$11.4 million. Note 3r provides information about Empire's AIR MILES® customer loyalty program. Under this arrangement, customers earn AIR MILES® points based on their in-store purchases and these points are redeemable against items such as future purchases. Under this program, Empire pays another organization (AIR MILES®) a fee for each point earned by the customer, and the other organization administers the program for Empire and the many other corporations that have joined this program. This is a loyalty program used by many retailers. No further information is provided in the notes to the financial statements about how this plan will be accounted for. Because the current sales attract the awarding of "miles" that Empire pays another company for when the miles are awarded, and because the other company takes on the responsibility and obligation to make good on those miles, Empire probably accounts for the cost of the miles to them as an expense or contra sales account in the period of the original sale. When a customer later pays for products with air miles instead of cash, for example, Empire most likely has a claim/receivable from the AIR MILES organization which is credited to expense or the contra sales account or to Sales directly. The resulting claim is not likely for the full value of the cash foregone in the sale paid for in part by the miles, so the period of redemption also bears part of the cost of the loyalty program.

### **RA 13.1 EMPIRE COMPANY LIMITED (CONTINUED)**

c. Empire reported Provisions in current liabilities of \$88.1 million and another \$105.8 million in other (long-term) liabilities, for a total of \$193.9 million at May 6, 2017. The company recognizes provisions "when there is a present legal or constructive obligation as a result of a past event," where it is probable that a transfer of economic benefits will be required, and the related obligation can be reliably measured. Where the obligations won't be met currently, the amount of the provision is discounted using a rate that takes into account the time value of money and the specific risks associated with the obligation, where material. Over time, the company recognizes the increase (accretion) of the liability as a finance expense in net income.

Note 14 explains that Empire's provisions relate to onerous lease contracts, where the unavoidable costs of fulfilling the obligations are higher than the future benefits expected from the contracts; to legal costs associated with outstanding claims that resulted from ordinary business operations; to environmental costs related to locations requiring environmental restoration; to provisions for restructuring costs related to company initiatives to improve financial performance by lowering costs; and to sales price adjustments where minimum purchase volume requirements are not met.

Under IAS 37, a "provision" is defined as "a liability of uncertain timing or amount." In all the situations where Empire has recognized a provision, the company has a present legal or constructive obligation resulting from a past event requiring a probable future transfer of economic benefits (a liability), the associated amounts required estimation and reliable measurements could be made of the liability amount. In most cases, the timing of when the obligation is required to be satisfied is also uncertain.

d. As indicated in (c) above, when the obligation will not be met until some future date, measurement of the provision requires that it be discounted to take into account the time value of money. Note that the provision for legal costs has not been increased for the interest factor, likely because all of it is considered a current obligation. For all the others, the provision has been increased due to the longer term nature of the obligation.

### RA 13.2 CANADIAN TIRE CORPORATION, LIMITED.

Canadian Tire's current liabilities include the following amounts:

	December 30, 2017
(\$ millions)	Balance
Deposits	\$ 973.9
Trade and other payables	2,100.3
Provisions	279.0
Short-term borrowings	144.6
Loans payable	667.1
Income taxes payable	72.1
Current portion of long-term debt	<u>282.3</u>
	\$4,519.3

"Trade and other payables" on the consolidated balance sheet includes liabilities such as derivatives, deferred revenue, insurance reserves, and other, such as sales taxes payable. The majority of the \$2,100.3, however, relates to trade payables and accrued financial liabilities. This amount most likely relates to regular trade accounts payable for inventory purchases, office supplies and utility costs, and also to accrued liabilities for wages and salaries payable, dividends payable, vacation pay accruals, and interest payable.

The deposits, a significant part of the current liabilities, are related to the financial services (including a bank) part of Canadian Tire's business activities and represent the monies owed to various parties who hold investment accounts with its banking subsidiary. This is made up of broker deposits and retail deposits. Broker deposits originate when the company issues GICs (guaranteed investment certificates) to brokers instead of directly to retail customers. Retail deposits include amounts held for, and therefore owed to, retail clients in high interest savings accounts, GICs, and tax-free savings accounts.

b. (1) Working capital = Current assets less current liabilities.

\$ In millions	2017	2016
Current assets	8,796.1	8,637.7
Current liabilities	4,519.3	4,680.9
Working capital	4,276.8	3,956.8

### (4) Five-year history:

	2017	2016	2015	2014	2013
Current	8,796.1	8,637.7	8,692.3	8,510.2	7,977.8
assets					
Current	4,519.3	4,680.9	3,883.8	4,578.8	4,322.1
liabilities					
Working	4,276.8	3,956.8	4,808.5	3,931.4	3,655.7
capital					
Current	1.95	1.85	2.24	1.86	1.85
ratio					

#### b. (continued)

### (4) (continued)

Canadian Tire Corporation's liquidity is good in general, since it has sufficient current assets to meet current liabilities. Its sound working capital position is reflected in its current ratio. Insufficient information is provided to prepare the acid-test ratios for the five-year period. Its liquidity has been fluctuating within a fairly narrow range for the past 5 years. The current ratio has remained stable from 2013 to 2017 save for a large increase in 2015 due to its unusually low levels of current liabilities.

(5) Inventory turnover = 
$$\frac{COGS^*}{Average inventory}$$
2017: 4.83 times = 
$$\frac{\$8,398.9}{(\$1,769.8 + \$1,710.7)/2}$$

The inventory and receivables tend to be a large proportion of the current assets used in assessing liquidity using working capital and the current ratio. Calculating the turnover of both the receivables and inventory provides information useful in assessing the current ratio by indicating how long it takes to convert the company's inventory into receivables and then into cash. The turnover ratio also provides information about the legitimacy of including inventory in the determination of the current ratio and whether the quick ratio would be a better indicator of liquidity.

The inventory turnover provides information about the saleability of the inventory and the number of days it takes to sell on average. Canadian Tire's turnover of 4.83 times represents an average of 76 days that the inventory is held before being sold. The company sells many different types of inventory items, and the turnover figure calculated is an average for all inventories. It is not possible to determine whether this turnover is high or low but calculating the amount over several years and comparing it to other companies in the same industry would provide more meaningful information. Canadian Tire's ratio makes it important to calculate a quick ratio as well.

<sup>\*</sup> from note 28 of financial statements.

#### b. (continued)

In the case of receivables, the company has several types of receivables including credit card receivables and loans from dealers (see Note 9). Many of these receivables may not arise from sales in Canadian Tire retail outlets, since the credit card can be used with many different merchants. The loans from associates do not relate to sales. As a result, a meaningful accounts receivable turnover ratio cannot be calculated. However, the large amount of cash that will be collected from these receivables and loans aids in paying current liabilities and increases working capital and current ratios.

c. The current portion of long-term debt (all numbers are in \$ millions and were found in Note 22) at December 30, 2017 is \$282.3. This amount represents the portion of long-term debt that is payable by the company within the next 12 months, from current assets. The amount would include only the principal portion of the debt and would not include interest payable during the coming year. In this case, the current portion amount of \$282.3 is made up primarily of amounts relating to the company's Senior (\$249.7) and Subordinated (\$14.6) notes payable as well as finance lease obligations (\$17.4 million).

If the company's long-term debt does not increase, the current portion of long-term debt will be \$514.5 on the 2018 end-of-year balance sheet. This amount represents the company's Senior (\$471.5) and Subordinated (\$27.5) as well as finance lease obligations payable (\$15.5) in 2019. This was determined by reviewing the maturity dates of all the outstanding items of long-term debt for those maturing in 2019. This is a higher amount compared to 2017, but is lower than the current portion shown in 2016 (\$653.4). Since the company's long-term liabilities consist primarily of the maturity of specific notes, fluctuations of maturity amounts are to be expected. Based on the amount paid in 2017, the company should have no difficulty with the amount of cash required. An examination of the company's statement of cash flows also shows large amounts of cash generated from operating activities and cash outflows used to acquire assets and cash outflows to pay dividends and repay debt. This indicates that the company has a strong cash position to honour its current liability commitments.

#### d. Commitments and Contingencies:

Commitments: Note 33 on Operating Leases and Note 34 on Guarantees and Commitments provide information on the company's commitments. Canadian Tire is the lessee in operating leases and is committed to future lease payments totalling \$2,152.1 million as at December 30, 2017. The company also reports commitments of \$120.3 million related to capital expenditures for the acquisition of property and equipment and intangible assets.

The company also has commitments under finance leases shown in Note 22 – Long-Term Debt of \$123.4. The company discloses in note 2 that IFRS 16 is not yet adopted, but plans to apply it to its 2019 annual fiscal period. The company expects IFRS 16 to have a material impact on the consolidated balance sheet with the addition of lease liabilities and right-of-use assets. This means that most of the operating leases currently showing in Note 33 will be re-classified as finance leases as part of the long-term debt note.

Note 34 also provides information related to guarantees and commitments, most of which are in the nature of guarantees. These include:

- Standby letters of credit for Dealers' loans from a third party.
- Indemnification to purchasers of the company's businesses or property that it will cover costs relating to any covenants, breaches of representations and warranties resulting from its past conduct, including those related to environmental remediation.
- Guarantees of lease payments by sublessees of space Canadian Tire had leased and vacated before the lease terms had ended.
- Third-party financial guarantees of the debt of certain Dealers.
- Indemnification of its lenders under its credit facilities for any increased costs due to changes in laws and regulations.
- Other indemnification agreements to compensate various counterparties for additional costs incurred as a result of specific events.

#### d. (continued)

Guarantees are required to be recorded as liabilities in the financial statements when the criteria for accrual are met. If the criteria are not met, note disclosure is required. Wherever it can be measured, Canadian Tire discloses the maximum potential liability that could result from these guarantees. However, except for the agreements entered into to buy back franchise-owned merchandise inventory if the banks foreclose on any of the company's franchisees, the company indicates that no amounts have been accrued in the consolidated financial statements with respect to these guarantees and agreements. Management indicates that because no significant amounts have historically been paid under such guarantees, they deemed it was not necessary to accrue any amounts.

<u>Contingencies:</u> Note 19 outlines that the company is party to legal and regulatory proceedings. As the company cannot determine the ultimate outcome of the claims and that the amount will not materially affect its earnings and financial position, it has not accrued any provision for these matters.

e. Note 4 on Capital Management discloses the company's covenant as maintaining a ratio of debt to capital equal to or lower than a specified maximum. The company was in compliance with this covenant.

#### **RA 13.3 DEUTSCHE LUFTHANSA AG**

a. The current liabilities for Lufthansa are made up of the following amounts:

(in millions EUR)	2017	2017	2016	2016
	€	% of total	€	% of total
Other provisions	990	7.8	1,066	9.7
Borrowings	672	5.3	764	6.9
Trade payables and other financial liabilities	5,250	41.5	4,689	42.6
Liabilities from unused flight documents	3,773	29.9	3,040	27.6
Advance payments received, deferred income and other non-				
financial liabilities	992	7.9	875	8.0
Derivative financial instruments	124	1.0	185	1.7
Effective income tax obligations	838	6.6	390	3.5
Total	12,639	100.0	11,009	100.0

As can be seen from the table, the trade payables and other financial liabilities, and liabilities from unused flights represent the largest proportion of the current liabilities in both years. The year-over-year comparisons of the percentages indicate that these percentages are fairly consistent from 2016 to 2017. The most significant change is reflected in the 3.1 percentage point increase in the effective income tax obligations.

b. The notes provide further disclosure of the types of obligations included in the accounts as indicated below.

Other provisions (note 33) include obligations under partial retirement contracts, other staff costs, obligation to return emissions certificates, onerous contracts, environmental restoration, legal proceedings, restructuring/severance payments, fixed-price customer maintenance contracts, maintenance of operating lease aircraft, warranties, and other provisions.

### **RA 13.3 DEUTSCHE LUFTHANSA AG (CONTINUED)**

Trade payables and other (current) financial liabilities (note 37) include trade payables and other liabilities to affiliated companies, trade payables and other liabilities to other equity investments, trade payables to third parties, liabilities to banks, and other financial liabilities.

Advance payments received, deferred income and other non-financial liabilities (note 38) include advance payments received, net debit balance of advance payments received and receivables from unfinished contracts, deferred income, and other non-financial liabilities.

Liabilities from unused flight documents, as outlined in note 2, are flights that have been sold, but not yet used. These coupons or tickets will be recognized as traffic revenue when used. Coupons that have not been used and are unlikely to be used in future, based on previous years' statistical data, are recognized as traffic revenue.

c. According to Note 33, employee benefit obligations under partial retirement contracts representing its underfunded benefit plan and other staff costs are included in Other Provisions. The provision for staff costs relate to anniversary bonuses, variable payment portions, and other current obligations that are not detailed.

The environmental restoration obligations are estimated based on surveyors' reports and the clean-up is assumed to be fully completed within 10 years.

Note 38 also provides information about other accruals related to employee benefits as follows:

- Outstanding holiday allowance and overtime, and
- The current portion of fair value obligations under share-based remuneration agreements.

### RA 13.3 DEUTSCHE LUFTHANSA AG (CONTINUED)

d. Note 33 provides a reconciliation of the Other Provisions between the opening and closing balances (although it does not split out the current and long-term portions). Reconciliation of the opening and closing balances:

	EUR millions
As of 1.1.2017	1,569
Changes in the group of consolidated companies	101
Currency translation differences	-23
Utilization	-678
Increase/addition	702
Interest added back	4
Reversal	-63
Transfers	-21
As of 31.12.2017	1,591

- e. As explained in Note 2, the accumulated unused bonus miles are accounted for using the deferred revenue method under IFRIC 13 Customer Loyalty Programmes. Lufthansa is applying IFRIC 13 in its 2017 financial statements. This standard has been superseded by IFRS 15 – Revenue from Contracts with Customers and is effective as of 2018. The liability is measured based on estimates of the extent to which the miles are likely to be used for flights by airlines in the Lufthansa group. Lufthansa measures these miles at fair value. Fair value is based on the average amount that the air miles could be sold for separately taking into consideration the booking class and traffic region (for miles related to the company's own flights), and based on the price per mile (cost to Lufthansa) for miles to be used on flights with partner airlines. No provision is made for miles that are expected to lapse, based on past experience. Miles accumulated on the company's own flights are included in deferred revenue, and points collected from third parties are shown under other non-financial liabilities. A total of 220 billion miles (Note 36) were to be measured as of December 31, 2017. These resulted in noncurrent deferred revenue of EUR 739 million and non-financial liabilities of EUR 499 million.
- f. Under IFRS, contingent liabilities are not recognized as liabilities in the financial statements, but disclosures about the amounts of such contingencies are required unless the possibility of an outflow in settlement is remote. As explained in Note 42, the company has the following types of contingent liabilities that it could measure: guarantees, bills of exchange and cheque guarantees totalling EUR 881 million; warranty contracts of EUR 354 million in connection with creditors of joint ventures; and provisions of collateral for third parties totalling EUR 39 million. In addition, the company indicates that other contingencies exist that would not meet the probability test.

# **RA 13.3 DEUTSCHE LUFTHANSA AG (CONTINUED)**

g. The balance sheet shows current borrowings of EUR 672 million and noncurrent borrowings of EUR 6,142 million. The noncurrent borrowings (Note 34) relate to liabilities owed to banks of EUR 163 million and leasing liabilities and other loans of EUR 509 million. The leasing liabilities and other loans relate to finance leases and arrangements for aircraft financing.

#### **RA 13.4 MEMO TO CFO**

a. Memo prepared by: Ethical Accountant

Date: January 2021

ProVision Corporation December 31, 2020

Issue 1: Warranties

During June of this year, the company began the manufacture and sales of a new line of dishwasher. Sales of 100,000 dishwashers during this period amounted to \$50,000,000. These dishwashers were sold with a one-year warranty, with a warranty cost estimated on average to be \$25 per appliance for a total estimated cost of \$2,500,000. Management indicates that similar warranties are available for sale for \$75.

As at the balance sheet date, ProVision has paid out \$1,000,000 in warranty expenditures and these have been expensed in the income statement. No recognition of any further liability associated with the warranty has yet been made.

There are two kinds of warranties for accounting purposes, each with its own method of recognizing the associated costs, revenues, and liabilities: the service-type and the assurance-type.

Under the service-type warranty, the assumption is that the \$500 price charged for each dishwasher covers two separate performance obligations on our part. That is, the sale of each dishwasher is a bundled sale that includes (1) providing the dishwasher and (2) providing the warranty service, which expires one year from the date of sale. Therefore, the \$500 sale amount is bifurcated/split out into two different types of revenue. The revenue related to the warranty service of \$75 per unit sold is deferred at the point of sale, the costs of making good on the warranties are recognized in expense as incurred, and the deferred revenue is recognized as revenue as the warranty work is performed. The remaining \$425 per unit is recognized as revenue on delivery of the dishwasher. The entries to record the years' events under this method are:

a. (continued) Issue 1

2.	Warranty Expense	1,000,000	
	Materials, Cash, Payables, etc		1,000,000
	(To record warranty expense as the costs	are incurred)	

[To record estimated warranty revenue earned based on costs incurred in year relative to total estimated cost of warranties on units sold: \$1,000,000/\$2,500,000 = 40% of estimated revenue or 40% X \$7,500,000]

Under the assurance-type warranty approach, the assumption is that the warranty guarantees or assures the purchaser that the product was manufactured without defects. If this is not the case, the company will take responsibility for its repair. In this situation, 100% of the \$500 we charge the customer is for the dishwasher alone and any subsequent costs incurred under the warranty should be recognized as an expense that is matched with the sales revenue. The entries would be:

1.	Accounts Receivable	50,000,000	
	Sales Revenue		50,000,000
	(To record sale of 100,000 dishwashers	at \$500 each)	)

2.	Warranty Expense	1,000,000	
	Materials, Cash, Payables, etc		1,000,000
	(To record warranty costs incurred)		

As can be seen, the amounts to be reported on the income statement will be different under the two approaches:

	Service-type	Assurance-type
	approach	approach
Sales revenue - Dishwashers	\$42,500,000	\$50,000,000
Warranty revenue	3,000,000	
Warranty expense	(1,000,000)	(2,500,000)
Net impact on income	\$44,500,000	\$47,500,000

a. (continued) Issue 1

The service-type warranty method more closely reflects the contract-based approach for revenue recognition, and more faithfully presents outstanding performance obligations as a result of the sale transactions. This approach is consistent with both IFRS and, increasingly, with current ASPE practice. The liability on the statement of financial position is reflected at the fair value of the services still to be provided, as indicated in IFRS 13 that deals with fair value measurements. It is consistent with a warranty that protects the customer from defects that arise after the point of sale of the underlying asset. The gross profit on the warranty is actually deferred until the related work is performed.

The assurance-type warranty method corresponds well with a warranty that protects the customer from defects that exist when the product is transferred to the customer. All the revenue is therefore recognized when the product is sold, and the costs are matched with the revenue generated. The liability is measured under IAS 37 as a provision for the estimated costs to correct the product.

While recognizing income earlier rather than later (and therefore the assurance-type method is usually preferred by management), the choice should be made based on the particular circumstances of the warranty we provide on the dishwashers. This would be consistent with both ASPE's bifurcation model and with the requirements of IFRS 15. In this way, the accounting reports will best reflect the economic circumstances associated with our business model.

#### **Issue 2:** Rental Charges of Retail Division Based on Retail Profits

In reviewing the estimates used for bad debt expense and warranty costs, I noticed an increase from previous years. Burt Wilson, CEO had instructed the previous accountant to increase these estimates in order to keep the retail division's profits at \$475,000. Since a portion of the rental costs are based on retail profits in excess of \$500,000, the increase in estimates results in lower rent expense as it prevents income from reaching the \$500,000 threshold.

If the increases in estimates seem to be justified, based on current year actual experience, and/or by changes in economic conditions, the creditworthiness of customers, past experience, or changes in product quality, I recommend continuing with the higher percentages. If not justified, I recommend reverting to estimates that can be substantiated. If a higher profit is indicated, we should recognize the additional rent expense and an increase in our rent payable liability.

a. (continued)

#### **Issue 3:** Asset retirement obligation

The treatment of asset retirement obligations under ASPE and IFRS are different. In both cases, the present value of the estimated future cash flows has to be determined. In the case of ASPE, the dismantling of the equipment and any added costs that result from the production process are added to the cost of the asset, and these are amortized over the life of the capital assets. Under IFRS, only the cost of dismantling the equipment is added to the capital cost. Any costs resulting from the production process are added to the cost of inventory as production costs and are expensed through cost of goods sold as the dishwashers are sold. The present value of the dismantling costs alone at June 1, 2020 is the present value of \$3 million due in 120 months. This, using a 0.5% per month discount rate is \$3,000,000 X 0.54963 = \$1,648,890.

<u>Dismantling costs under IFRS and ASPE</u>: the journal entry required to record the dismantling costs related to the equipment itself and the asset retirement obligation:

<u>Accumulated cleanup costs under ASPE:</u> the accumulated cleanup costs related to the production process and the asset retirement obligation to December 31, 2020:

Estimated cash flows \$600,000/120 X 7 months = \$35,000 The present value of the estimated cleanup costs and the entry to record them are:

Present value of \$35,000 to be paid in 113 months' time at 0.5% per month

\$35,000 X 0.56916 = \$19,921

<u>Accumulated cleanup costs under IFRS</u>: these costs will be charged to Inventory cost as they are considered a production cost:

#### a. (continued) Issue 3

<u>Depreciation expense under ASPE</u>: the amount of the 7 months' depreciation on the equipment at December 31, 2020 is: [(\$11,648,890 X 7/120) + \$19,921] = \$699,440

Note: While the cost of the ARO that has been capitalized for the equipment as a whole is amortized over the full 120 months, the cost of the monthly clean-up costs should be recognized in the months the clean-up costs relate to. While these costs are recognized at their present value, the obligation will have to be accreted because the obligation for these costs will not be paid for another 113 months.

Depreciation Expense	699,440	
Accumulated Depreciation – Equipment		699,440

(Note that these costs charged to Depreciation Expense are production overhead costs. These will be either expensed in Cost of Goods Sold or included in ending inventory, depending on the number of dishwashers sold and still in inventory.)

<u>Depreciation expense under IFRS</u>: because the present value of the cleanup costs was charged directly to Inventory as a production cost instead of to the Equipment account, the depreciation expense under IFRS is limited to the balance in the Equipment account of \$11,648,890. Depreciation expense = \$11,648,890 X 7/120 = \$679,519.

Depreciation Expense	679,519	
Accumulated Depreciation – Equipment		679,519

(Note that these costs charged to Depreciation Expense are production overhead costs. These will be either expensed in Cost of Goods Sold or included in ending inventory, depending on the number of dishwashers sold and still in inventory.)

Accretion expense under IFRS and ASPE: to record the accretion of the asset retirement obligation assuming there is no change in the estimate of cash flows, timing, or discount rate. Present value at December 31, 2020 is:

#### a. (continued) Issue 3

Present value of \$3 million in 113 months at 0.5% = \$3,000,000 X .56916 = \$1,707,480 Accretion = \$1,707,480 - \$1,648,890

Interest Expense (IFRS)/Accretion Expense (ASPE) 58,590	
Asset Retirement Obligation	58,590

Note: The present value of the \$35,000 clean-up costs of \$19,921 is already at its Dec. 31, 2020 present value in the ARO. Therefore, the book value and PV of the ARO at Dec. 31/17 is now \$1,707,480 + \$19,921 = \$1,727,401. At Dec. 31/21, this total will be subject to a full year's accretion.

<u>Effect on net income ASPE and IFRS:</u> As can be seen, the amounts to be reported on the income statement will likely be the same under the two approaches. The clean-up costs incurred for the 7 months under ASPE are recognized in depreciation expense which is a production overhead cost that is ultimately charged to Inventory, and under IFRS they are also charged to production costs of Inventory. In both cases, the production/conversion costs will then be allocated between inventory and cost of goods sold.

	ASPE	IFRS
Depreciation expense (to Inventory as a production overhead cost)*	\$699,440	\$679,519
Inventory (production overhead cost)*		19,921
Interest expense		58,590
Accretion expense	58,590	

<sup>\*</sup>allocated between cost of goods sold and ending inventory

#### **Issue 4:** Litigation

# Loss Contingency on Patent Infringement Litigation

Under ASPE, the contingent liability is recognized if it is "likely" to occur and can be reliably measured. In this case, since the lawsuit is still pending and has been assessed as "more likely than not," this is not quite as high as "likely" as interpreted under ASPE. There is a 45% probability that no settlement will be required. As a result, under ASPE, there would be no liability recognized, but note disclosure would be required.

#### a. (continued) Issue 4

Because the liability recognition criteria have not been met, it must be disclosed in the notes to the financial statements. This note should include a discussion of this pending litigation along with the lawyer's assessment that the outcome is indeterminable.

Under IFRS, the treatment is different. Since the threshold of more likely than not has been met at a 55% probability, the next step is to determine its expected value.

Using the information provided by Roberta Dowski, the best estimate is calculated as follows:

 $(20\% \times $5 \text{ million}) + (35\% \times $3 \text{ million}) + (45\% \times $0) = $2.05 \text{ million}$ 

A liability of \$2.05 million would be accrued as follows: Litigation Expense ..... 2,050,000 Litigation Liability..... 2,050,000

Therefore, before-tax income would be lower under IFRS by \$2,050,000.

b. For Issue 1, there is a fine line between what, in fact, is an assurance-type and a service-type warranty. In such a situation, management often reverts to looking at which has the more favourable effect on income in making the choice. Professional ethics would require me to understand the underlying objective of the accounting standards so that the accounting measurements would best represent economic reality. Although ASPE does not use the terms "assurance" and "service" warranties, it is clear that ASPE standards require a separation of the selling price into a sale and a servicing component where one exists.

Issue 2 also requires an ethical perspective to be exercised with the same objective in mind as in Issue 1. In this case, however, and assuming that the higher percentages cannot be substantiated by current conditions, increasing the allowances for bad debts and warranties to reduce rental costs is blatantly unethical and should be corrected. The benefits of this type of behaviour are short-term in nature and will cause long-term difficulties for the company. The trend of higher estimates cannot be maintained indefinitely. The results can include losing the rental location, civil action against the company, as well as criminal action for fraudulent behaviour. In addition, the current shareholders are harmed because the lower net income reduces the current value of their holdings.

#### b, (continued)

There are no ethical considerations with Issues 3 and 4. The accounting in both cases depends on whether IFRS or ASPE is chosen. The choice in Issue 3 has no resulting difference in 2020 income. While there is a current year reduction in 2020 income associated with Issue 4 if IFRS is chosen, the total of 2020 and 2021 net incomes are likely to be the same under both sets of standards as the litigation is settled.

#### RA 13.5 CITY GOODS LIMITED: ASPE AND IFRS

1. The customer loyalty program represents an obligation for the company at January 31, 2021. Under IFRS, each sale has multiple deliverables that include not only the goods sold, but also the value of the points awarded. The fair value of the points must be recognized as unearned revenue until they are redeemed at some future date. Based on 700,000 points being awarded during the year, the amount of unearned revenue should be \$350,000 (700,000 X \$0.50). The journal entry to record the sales for the year should have been:

Cash / Accounts Receivable	XXXX	
Sales Revenue		XXX
Unearned Revenue		350,000

By the end of the year, 80,000 points have been redeemed out of a total expected redemption of 630,000 points or 90% of the 700,000 issued. Consequently, the amount of the unearned revenue to take into current year revenue is:

 $[80,000 / 630,000] \times $350,000 = $44,444$ 

The journal entry to record the amount of revenue earned for the loyalty points is:

Unearned Revenue	44,444	
Sales Revenue		44.444

The treatment under ASPE would be similar.

2. The second issue is one of an onerous contract. The company is no longer gaining any benefits from the lease of this retail location since the store has been closed. However, it still has to make payments on the lease until March 1, 2022. The company has a legal obligation to continue to make the payments under the lease agreement, and these payments are unavoidable costs. The landlord is likely to accept a lump sum payment now equal to the present value of the remaining lease payments. Under IFRS, the liability must be recognized and measured at the present value of the unavoidable payments that must be made and unrecoverable loss expected to be incurred. At January 31, 2021, the company has 14 payments left from February 1, 2021 to March 1, 2022.

The present value of these annuity due payments is: \$2,300 each month, for 14 months at an interest rate of 0.5% per month = \$31,179 (found using a financial calculator or Excel). The January 31, 2021 journal entry required is:

# **RA 13.5 CITY GOODS LIMITED (CONTINUED)**

### 2. (continued)

Loss on Lease31,1	79
Liability for Onerous Contracts	31,179

Under ASPE, onerous contracts are not specifically addressed, but practice has been to recognize the liability and the loss based on the fact that the entity has an obligation to pay for something that provides no future benefit to the entity.

#### **RA 13.6 EMPLOYEE BENEFITS**

#### Item 1

The sick leave obligation arises as the employee provides a service to the company and therefore must be accrued at December 31, 2020. Under IFRS, the entity recognizes the expected cost of short-term employee benefits such as accumulating paid absences as the employees provide services that increase such entitlements. (IAS 19.11 and .13). In this case, the 3% increase has already been agreed to so the expected amount would include this increase and the best estimate is calculated as follows:

60 days X \$250 per day X 103% = \$15,450

The following journal entry would be required on December 31, 2020:

Salaries and Wages Expense	15,450	
Sick Pay Wages Payable		15,450

ASPE does not provide any specific guidance on this type of benefit except that a liability arises from past transactions and requires the settlement in the future with a possible transfer of assets. Established practice would record similar amounts as under IFRS.

#### Item 2

Parental leave is a non-accumulating benefit and only arises when an event that obligates the company takes place. In this case, the employee who has already started maternity leave on December 15 is entitled to the benefit. Conduit's obligation for the benefit to be paid in 2021 is accrued at December 31, 2020. The amount of this obligation is:

\$1,000 X 11.5 months = \$11,500.

The journal entry is:

Employee Benefit Expense	11,500	
Parental Leave Benefits Payable		11,500

For the other employee, the adoption has not yet taken place, and therefore the event obligating Conduit has not yet occurred. There will be no liability recognized in relation to this employee until the time of the adoption and the parental leave commences.

IFRS and ASPE treatments are the same for these benefits.

### **RA 13.6 EMPLOYEE BENEFITS (CONTINUED)**

#### Item 3

This bonus is payable at December 31, 2020, since it relates to compensation that was earned during 2020. The total amount of the bonus is 2 million X = 60,000. This equates to:

Managers -30% X \$60,000 = \$18,000 Non-managers -70% X \$60,000 = \$42,000. For each non-manager, the bonus is \$42,000  $\div$  40 = \$1,050

However, there is a stipulation that the bonus will only be paid to employees who are still working for the company on October 31, 2021 – 10 months from now. As a result, the best estimate of the liability would take into the consideration the turnover that is expected to occur over the next 10 months.

With the estimated turnover of 5%, this means that only 38 non-management employees (40 X 95%) are expected to still be employed by the company by the payout date. Therefore, the best estimate of the payment to non-managers is:  $38 \times 1,050 = 39,900$ .

Therefore, the total bonus payable is: \$18,000 + \$39,900 = \$57,900 and the December 31, 2020 journal entry required for the bonus payable is:

Bonus Expense	57,900	
Bonus Payable		57,900

#### Item 4

The vacation payable is an accumulating benefit that vests since the employee is entitled to this amount. However, the legal entitlement is only 2 weeks, and the additional amount of 1 week is a constructive obligation. Currently, 10 employees are still owed 2 weeks' vacation (having taken 1 week already during 2020). Under IFRS, the entire 2 weeks would be reported as an obligation at December 31, 2020, but adjusted for the probabilities related to all employees being entitled to this full amount. Based on the information, the expected value of the obligation would be calculated as follows:

[10 employees X 10 days x \$250 x 103%] minus [(1 employee X 5 days X \$250 X103%) X.15] = \$25,750 - \$193 = \$25,557 The journal entry required is:

Salaries and Wages Expense	25,557	
Vacation Wages Payable		25,557

Under ASPE, this type of constructive obligation would also be recorded as it is the normal business practice.

### **RA 13.6 EMPLOYEE BENEFITS (CONTINUED)**

#### Item 5

This relates to a possible contingent obligation. It appears that a settlement above the \$30,000 already recognized will be required, and the obligation arose from a past event. The employee is asking for \$62,500 (25 years X 10 days X \$250/day). Consequently, some amount above the \$30,000 must be reported at December 31, 2020.

Under IFRS, a probability- weighted expected value is determined. Using the estimates provided by the lawyer, this amount is estimated to be: (25% X \$20,000) + (60% X \$28,000) + (15% X \$30,000) = \$26,300.

An additional provision will be accrued as follows:

Litigation Expense	26,300	
Litigation Liability		26,300

Reconciliations from opening balances to closing balances are required for each class of provision. The changes due to this litigation case would be aggregated with other litigation amounts, but no specific amounts would have to be disclosed about the expected outcome of this arbitration because such information would seriously prejudice Conduit's position.

Under ASPE, this contingency appears to be likely and it will require some amount of settlement based on the estimates provided by the lawyer. However, the amount to be recorded is either the best estimate within a range if it can be determined, or the lowest of the ranges of possible outcomes if no one amount is any more likely than any other. In this case, the range of settlements is \$20,000 to \$30,000. Assuming a most likely estimate of \$28,000 based on the information provided by the lawyer, this would be used to measure the additional amount of the liability.

The estimated obligation would be recorded as follows:		
Litigation Expense	28,000	
Litigation Liability		28,000

The note disclosure required under ASPE includes the fact that a contingent loss exists at December 31, 2020 and that an exposure to loss exists in excess of the amount recognized.

#### **RA 13.7 RESEARCH TOPICS**

Sample Solution

Topic: Liability accruals on interim financial statements

International accounting principles (IFRS) use the approach that an enterprise should apply the same accounting policies in its interim financial statements as are applied in its annual financial statements. Therefore, an enterprise should apply the same criteria for recognizing and measuring a liability accrual at the end of an interim period as it does at the end of its fiscal year. This means liabilities are recognized if an enterprise has a present obligation, resulting from a past event, it is probable that an outflow of economic benefits will be required to settle that obligation, and a reliable estimate of the obligation can be made.

For example, if a year-end bonus is a legal obligation, or past practice makes the bonus a constructive obligation for which the enterprise has no realistic alternative but to make the payments and a reliable estimate of the amount of the obligation can be made, the bonus is accrued for interim reporting purposes.

Since this type of bonus is usually based on a contract and is short-term in nature, it is recorded in the accounting records and reported in financial statements at the amount of cash that is payable in the future.

The accounting standard that is applied to this topic is *International Accounting Standard 34*, "Interim Financial Reporting."

IAS 34 mentions recognizing and measuring losses that require accounting estimates (e.g., inventory writedowns or restructurings). It states that if the estimates change in a subsequent interim period of that financial year, the original estimate is changed in the subsequent interim period either by accrual of an additional amount of loss or by reversal of the previously recognized amount. Several accounting issues are related to the fact that interim financial statements require many more estimates than annual financial statements, particularly for those costs and receipts that are annual in nature. These would include, for example, accruals for income taxes, bonuses, and customer and vendor rebates. While the general principles are included in IAS 34 itself, an Appendix to this standard (not considered part of IFRS) provides additional details for common issues that many companies must deal with in preparing their interim statements.

Under ASPE, there is no standard covering interim financial reports. However, following the ASPE standards (Section 1100, Generally Accepted Accounting Principles), it is likely that a private company wishing to prepare interim financial statements would look to be consistent with IFRS requirements for the most part in determining the recognition and measurement principles to apply.

#### **Intermediate Accounting Volume 2 Canadian 12th Edition Kieso Solutions Manual**

Full Download: https://alibabadownload.com/product/intermediate-accounting-volume-2-canadian-12th-edition-kieso-solutions-makes (Kieso, Weygandt, Warfield, Wiecek, McConomy Intermediate Accounting, Twelfh Canadian Edition

#### LEGAL NOTICE

Copyright © 2019 by John Wiley & Sons Canada, Ltd. or related companies. All rights reserved.



The data contained in these files are protected by copyright. This manual is furnished under licence and may be used only in accordance with the terms of such licence.

The material provided herein may not be downloaded, reproduced, stored in a retrieval system, modified, made available on a network, used to create derivative works, or transmitted in any form or by any means, electronic, mechanical, photocopying, recording, scanning, or otherwise without the prior written permission of John Wiley & Sons Canada, Ltd.

MMXIX III F1

Solutions Manual 13-190 Chapter 13