STUDY GUIDE

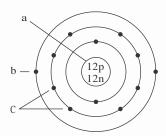
1. Atoms and Elements

- a. Write the terms that match the phrases in the spaces at the right.
 - 1) Smallest unit of an element.
 - 2) Positively charged subatomic particle.
 - 3) Negatively charged subatomic particle.
 - 4) Subatomic particle with no charge.
 - 5) Substance that cannot be broken down into any simpler substance.
 - 6) Atoms of the same element, with different numbers of neutrons.
 - 7) Most abundant element in the body.

Atom

Neutron

- Proton
- Electron
- Element
- <u>Isotopes</u> Oxygen
- b. Label the atom shown by placing the number of the component in the space by the label, then, provide the responses to the phrases below.



- <u>c</u> 1) Nonvalence electrons
- <u>a</u>2) Nucleus
- **b** 3) Valence electron(s)

- 4) Atomic number of this atom.
- 5) Atomic weight of this atom.
- 6) Number of electrons needed to complete its outer shell.
- 7) Type of chemical bond that is likely to join this atom to another atom.
- 8) Symbol of this atom.
- c. Diagram an atom of these elements.

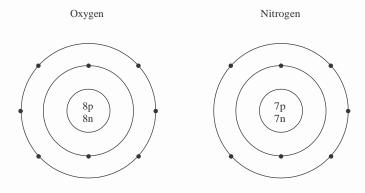
<u>12</u>

24

6

Ionic

Mg



2.	M	olecules and Compounds		
	a. Write the terms that match the phrases in the spaces at the right.			
		1) Composed of two elements combined in		
		a fixed ratio.	Compound	
		2) Smallest unit of a compound.	Molecule	
		3) Number of chlorine atoms in CaCl ₂ .	2	
		4) Chemical bond resulting from the donation		
		of electron(s) from one atom to another.	Ionic	
		5) Chemical bond resulting from the sharing of		
		valence electrons by two atoms.	Covalent	
		6) An atom with a net electrical charge.	Ion	
		7) The attractive force between a slightly positive		
		H atom and a slightly negative O or N atom.	Hydrogen bond	
		8) Chemical bonds forming organic molecules.	Covalent	
		9) Electrons in the outer shell.	Valence electrons	
	b.	Indicate the kinds and numbers of atoms in a glu-		
	K	inds of Atoms	Numbers of Atoms	
		Carbon	6	
		Hydrogen	12	
		<u>0xygen</u>	6	
,	c.	Identify the pH values as acid (A) or base (B). Circ A pH 2.8 A pH 6.8 B pH 7.4	B pH 9.5 A pH 3.7	
3.		Compounds Composing the Human Body		
	a.	Identify the following compounds as either organ	ic (0) or inorganic (I).	
		<u>I</u> NaCl <u>0</u> Lipids	I CaP0 ₄	
		Nucleic acids	${\color{red} {\bf 0}} {\color{gray} {\bf C}}_6 {\rm H}_{12} {\rm O}_6$	
		<u>0</u> Proteins <u>I</u> Most ac	·	
	<u>I</u> Most bases <u>0</u> Carbohydrates <u>I</u> C0 ₂		\underline{I} \underline{CO}_2	
		<u>0</u> Amino acids <u>0</u> Steroid		
			ol <u>0</u> Nucleotides	
b. Write the terms that match the phrases in the spaces at the right.			ces at the right.	
	1) Most abundant compound in the body.		Water	
		2) Substances dissolved in a liquid.	Solute	
		3) A compound that releases H ⁺ .	Acid	
		4) Splitting of ionic compounds into ions.	Ionization (dissociation)	
		5) A measure of the H ⁺ concentration in a solution	on. <u>pH</u>	
		6) Chemicals that keep the pH of a solution		
		relatively constant.	Buffers	
		7) Class of compounds formed of many simple		
		sugars joined together	Conhohydnotos	

3.

	molecules to form maltose.	Synthesis		
9)	Storage form of carbohydrates in the body.	Glycogen		
10)	Composed of three fatty acids and one glycerol.	Triglycerides (fat)		
11)	Composed of two fatty acids and a phosphate			
	group joined to one glycerol.	Phospholipids		
12)	Type of fat whose fatty acids contain no			
	carbon-carbon double bonds.	Saturated fat		
13)	Compound used to store excess energy reserves.	Triglycerides (fat)		
14)	Class of lipids that includes sex hormones.	Steroids		
15)	Class of compounds formed of 50 to thousands			
	of amino acids.	Proteins		
16)	Chemical bonds that determine the			
	three-dimensional shape of proteins.	Hydrogen bonds		
17)	Bonds joining amino acids together in proteins.	Peptide bonds		
18)	A single-stranded nucleic acid that is involved			
	in protein synthesis.	RNA		
19)	Building units of nucleic acids.	Nucleotides		
20)	Steroid that tends to plug arteries when			
	in excess.	Cholesterol		
21)	Sugar in DNA molecules.	Deoxyribose		
22)	Primary carbohydrate fuel for cells.	Glucose		
23)	Building units of proteins.	Amino acids		
24)	Water compartment containing 65% of water			
	in the body.	Intracellular fluid		
25)	Molecule releasing energy to power chemical			
	reactions within cells.	ATP		
26)	Double-stranded nucleic acid.	DNA		
27)	Molecules catalyzing chemical reactions in			
	cells.	Enzymes		
28)	Type of reaction breaking a large molecule			
	into smaller molecules.	Decomposition		
29)	Molecule controlling protein synthesis in cells.	DNA		
30)	Element whose atoms form the backbone of			
organic molecules. <u>Carbon</u>				
Match the four classes of organic compounds with the listed substances.				
1) (, 1) Proteins 4) Nucleic acids		
3_	Amino acids4_Nucleotides	<u>3</u> Enzymes		
2	Steroids1_Monosacchar			
_1	Glycogen2Triglycerides			
2	CholesterolStarch	_2Fatty acids		

8) Type of reaction that joins two glucose

c.

Anatomy and Physiology with Integrated Study Guide 5th Edition Gunstream Solutions Manual

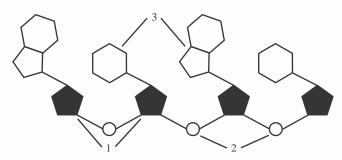
Full Download: http://testbanklive.com/download/anatomy-and-physiology-with-integrated-study-guide-5th-edition-gunstream-sol

d. Label the parts of the small portion of an RNA molecule shown and draw a line around one nucleotide.

_3 Nitrogen bases

1 Ribose sugars

2 Phosphate groups

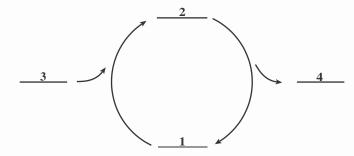


- e. Show the interaction of ADP, ATP, P, and energy in the formation and breakdown of ATP by placing the numbers of the responses in the correct spaces provided.
 - 1) ADP

3) Energy from cellular respiration+

2) ATP

4) Energy released for cellular work + \bigcirc



- f. Explain the importance of the shape of an enzyme. The enzyme's active site must fit onto the substrate in order for the enzyme to catalyze a reaction.
- g. How does a change in pH change the shape of and inactivate an enzyme? A pH change disrupts the hydrogen bonding between amino acids composing an enzyme, changing the shape of the enzyme.

4. Clinical Applications



- a. Why does a diet high in saturated fats increase the risk of coronary heart disease? Saturated fats are more likely to be converted into cholesterol than unsaturated fats. Excess cholesterol forms plaques in coronary arteries reducing the blood supply to the heart.
- b. A patient in a coma is brought to the emergency room. A blood test shows that he has severe hypoglycemia (abnormally low blood glucose) and acidosis. Treatment is begun immediately to increase both blood sugar and pH.
 - 1) Why is a normal level of blood glucose important? Glucose is the primary energy supply used by cells in cellular respiration.
 - 2) Why is severe acidosis a problem? A change in pH may inactivate vital enzymes.